# The Transporter 6.1 Brochure



Transporter

Commercial Vehicles



£ 🗖 🗖



## Volkswagen Commercial Vehicles' Van Centres. Working with you.



You're more than a customer. To us, you're a partner. We know that when you choose Volkswagen Commercial Vehicles, you're looking for more. You want a van that looks after itself, while you take care of business. By being there, knowing how you work and what you need, we can support your plans year after year. This partnership lasts as long as your ownership, with a vehicle and a team that's with you for the journey.

Customised

## Our dedicated network of Van Centres.

Over 60 Van Centres and 30 Authorised Repairers means you're only around 45 minutes on average from our door.



Design

Assistance Choose systems your van 4MOTION e

Optional Business equipment Pack

Paint & upholstery

heels	Infota
	& conr

inment Technical ectivity information Price list Finance options

insurance, servicing &

Finance

warranties

Accessories

# **Everything for the job** and the journey.

## The right van.

We're commercial vehicle experts and finding the right van for your business is what makes us tick. We'll guide you through the range, take you on a test drive and cover all the options.

### The right accessories.

From mudflaps to sat navs, plylining to roof racks, we'll work with you to create the perfect van – keeping everything 100% Volkswagen to aid high residuals.

### The right finance.

Every business is different, so we stay flexible, with a range of finance packages to choose from. Depending on your preference, we'll go through the options to find the one that suits you best.

## The right support.

Nothing matters more than keeping you mobile, so our servicing options are built around you, including extended opening hours and mobile service vans. You'll also enjoy three-years' free 24/7 Roadside Assistance with your new van.

## The right service.

We understand it's the little things that make the difference, so we set high standards. We'll call you when we say, keep you informed on delivery dates and support you long after purchase.

### And there's more...

We offer a lot more than you might think. From **cost-effective van rental** or an **air conditioning recharge**, to a wide selection of premium and budget **replacement tyres**, if we're not able to help, we'll try and point you in the right direction!



For more information on accessories, finance, service, support and warranties, please refer to the Service and warranties section.



Offers &



### The original.

The award-winning Volkswagen Transporter has led the way for over 70 years, continually setting the benchmark in its class and selling over nearly twelve million units worldwide.

### Impressive range of variants.

The Transporter 6.1 is available as a panel van or a kombi crew van, with Startline and Highline trim levels, and short and long wheelbase options, offering solutions for a vast range of tasks. On long wheelbase models, a high roof option is also available.

### Proven quality.

As you'd expect, the Transporter 6.1 is durable, versatile and built to last, with a highly stable body, quality materials and time-honoured workmanship.

### New on-board electronics.

Function control unit<sup>1</sup> for customer-specific equipment configurations and electromechanical power steering. The electromechanical power steering offers active and adaptive support in almost all driving situations and provides the basis for a wealth of innovative driver assistance systems.

**State-of-the-art driver assistance systems.** Front Assist with City Emergency Braking System<sup>2</sup>, Driver Alert, Brake Assist and Crosswind Assist<sup>2</sup> are fitted as standard. Optionally available are Park Assist including Side Protection<sup>1,2,4</sup>, Active Lane Assist<sup>1,2,3,5</sup> including Rear Traffic Alert<sup>1,2,3,5</sup> and Trailer Assist<sup>1,2,5</sup>. A rear-view camera<sup>1</sup> is also available as an option for the first time in conjunction with the rear wing doors.

the state of the site

**Assistance** 

systems

Most Reliable Vanmaker - Volkswagen Commercial Vehicles




The icon, updated

1 Optional at extra cost. 2 Within the system's thresholds. 3 The driver must be prepared to override the assistance system at any time and is responsible to drive the vehicle with caution. 4 No direct detection of lateral obstacles by sensors. Obstacles are 'estimated' by the system when they are detected by the front/rear sensors as the vehicle passes. 5 Only in combination with a tailgate.

Wheels

Working with you



Transporter 6.1

chassis cab and

dropside

Optional equipment

Business Paint & Pack upholstery

Transporter

Infotainment Technical & connectivity information

Price list Finance options


Image shown is for illustrative purposes only. Vehicles shown are not UK specification.

Accessories

Finance.

insurance,

servicing & warranties



The Transporter 6.1 panel van load space is up to 2,975mm<sup>1,2</sup> long, with up to 1,940mm<sup>1,2,3</sup> high loading area, plenty of cab space and the ability to separately lock the cargo compartment and cab.

### Optimum off-road capability.

The Transporter 6.1 is available to order with 4MOTION all-wheel drive<sup>4.5</sup>, dual clutch gearbox DSG<sup>4.5</sup>, Hill Descent Assist<sup>4,6,7</sup>, Hill Hold Assist and mechanical differential lock<sup>4,6</sup> provide impressive off-road capability.

### Customised for almost all requirements.

Our recognised converters and industry-specific conversion manufacturers can customise your Transporter 6.1 panel van to your specific needs.

1 Please note that these are approximate values and the dimensions may differ due to manufacturing tolerances. 2 On long wheelbase models. Measured at the floor height of the vehicle floor. 3 For high roof models. 4 Optional at extra cost. 5 Not available for all engines. 6 Only available in conjunction with 4MOTION all-wheel drive. 7 Within the system's thresholds. Image shown is for illustrative purposes only. Vehicles shown are not UK specification.

Test drive

Working	
with you	

Design

 $\mathbf{O}$ 

0.+

our own

Transporter 6.1Transporter 6.1panel van and<br/>kombi vanchassis cab and<br/>dropside

4MOTION	

Optional

equipment

Customised

Business Pack

Comparato

TE

Paint & Wheels upholstery

63.86

Infotainment Technical & connectivity information

Price list Finance options

Finance,

insurance,

servicing & warranties

Instrument cluster 01

- Multi-function display Plus 02
- Discover Media navigation system<sup>1</sup> 03
- Two-part stowage compartment 04
  - 12V socket 05
  - Lockable glovebox 06
  - Folding rule compartment 07
    - Open stowage area 08
      - Drink's holder 09

1 Optional at extra cost.

ries

Working with you	Design	Assistance systems	Choose your van	 Transporter 6.1 chassis cab and dropside	4MOTION	Optional equipment	Business Pack	Paint & upholstery	Wheels	Infotainment & connectivity	Technical information	Price list	Finance options	Finance, insurance, servicing & warranties	Accessorie

05

Comparator

08

07

06

04

A fully adjustable steering wheel, driver's seat with 4-way lumbar support, durable and robust new upholstery, newly designed dashboard and excellent all-round visibility transform the driving experience.

Optimised, ergonomic driver's workplace.

Test drive

### Upgraded standard equipment.

In addition to many other new standard features, all vehicles now have a radio system with integrated hands-free Bluetooth<sup>®</sup>, App-Connect and USB (type-C) interface along with LED interior lighting.

### Excellent connectivity.

The latest radio and navigation systems<sup>1</sup> with up to 8 inch touch-screens, full online connectivity, thanks to an integrated eSIM card, driver assistance systems and wireless smartphone charging.

#### Robust, contemporary interior.

New cockpit: dash panel, door, side and seat trim panels are finished in stylish Dark Anthracite that doesn't show dirt.

## Intelligent driver assistants give you peace of mind.

Find a Van Centre

Driving the Transporter 6.1 offers high levels of safety and peace of mind, thanks to a host of standard and optional driver assistance systems. Whether you require assistance when parking, driving, changing lanes or towing a trailer, the latest assistants monitor the situation, taking preventative action in critical situations.

## P⊕

Park Assist.<sup>1,2</sup>

Park Assist aids positioning into parking spaces. When reverse is engaged, the vehicle assumes control of the steering. All that's required of the driver is to operate the pedals, whilst keeping a good lookout.



Trailer Assist.<sup>1,2,3</sup>

Trailer Assist automatically manoeuvres the vehicle and trailer during parallel and reverse parking, only in combination with tow bar preparation or removable and lockable tow bar.



Side protection.<sup>1,2,4</sup>

As part of Park Assist, Side protection monitors the vehicle's sides and alerts you with visual and audible warnings if you're getting too close to other vehicles, pillars, walls or pedestrians.

# 57

Crosswind Assist.<sup>2</sup>

As part of the standard Electronic Stabilisation Programme (ESP), Crosswind Assist applies adaptive braking intervention when the vehicle encounters a strong crosswind.

1 Optional at extra cost. 2 Within the system's thresholds. 3 Only in combination with a tailgate. 4 No direct detection of lateral obstacles by sensors. Obstacles are 'estimated' by the system when they are detected by the front/rear sensors as the vehicle passes

Working with you	Design	Assistance systems	Choose your van	 Transporter 6.1 chassis cab and dropside	4MOTION	Optional equipment	Business Pack	Paint & upholstery	Wheels	Infotainment & connectivity	Technical information	Finance options	Finance, insurance, servicing &	Accessories
		• •		 									warranties	

Offers & Finance

Test drive

rs & Conversions Comparator

1







### Adaptive Cruise Control (ACC).<sup>2,5</sup>

Standard on Highline and optional on Startline. Adaptive Cruise Control uses a front radar to measure the distance (up to 120 metres) and speed relative to vehicles driving ahead. It automatically regulates the pre-set distance. ACC also includes the Front Assist with City Emergency Braking System. This detects critical distances, warns of hazardous situations and when necessary, a speed of up to 18mph triggers emergency braking.

## a<sup>0</sup>

### Traffic Sign Recognition.<sup>1,2</sup>

Detects road signs and informs the driver. Optionally available in combination with the Discover Media navigation system.

## /i\

## Active Lane Assist.<sup>1,2,3,4</sup>

Active Lane Assist countersteers the vehicle if the driver unintentionally drifts from a lane. The system also emits audible and visual warnings via the multi-function display to alert the driver of danger.



#### Rear Traffic Alert.<sup>1,2,3,4</sup>

As part of Active Lane Assist, Rear Traffic Alert helps by emitting an audible warning when reversing out of a parking space if another vehicle is approaching. If the driver fails to respond, the system intervenes and applies braking to help avoid a collision.



#### Tyre pressure monitoring system.<sup>1,2</sup>

Displays the current pressure for every tyre and warns of deviations from the set pressure.



#### Hill Descent Assist.<sup>1,2,6</sup>

Allows you to descend slopes in a safe, controlled way by regulating the engine speed and applying the brakes as necessary.

1 Optional at extra cost. 2 Within the system's thresholds. 3 Only in combination with a tailgate. 4 The driver must be prepared to o 5 Standard on the Transporter 6.1 Highline and optional at extra cost on the Transporter 6.1 Startline. 6 Only available in conjunction de the assistance system at any time and is responsible to drive the vehicle

											Malan		S		
Working with you	Design	Assistance systems	Transporter 6.1 panel van and kombi van	Transporter 6.1 chassis cab and dropside	4MOTION	Optional equipment	Business Pack	Paint & upholstery	Wheels	Infotainment & connectivity		Price list	Finance options	Finance, insurance, servicing &	Accessories
		• •	KOIIIDI Vali	aropside										warranties	



## So which model do you need? Choose your van.

#### Your van.

You probably already have an idea about what you need from your ideal van and what you'll need to carry. Likewise, you're sure to have an idea about what's the heaviest, tallest, widest or longest load you'll need to get into your vehicle. If you're a Fleet Manager, then you'll probably need a variety of options and maybe more than one vehicle. Bearing these factors in mind, the information featured on these pages is designed to help as a quick guide to which vehicle may be the closest match to your own specific requirements.

#### **Two trimlines.**

There are two trimlines available, from the robust Startline to the luxurious Highline, each delivering its own distinct feel and offering solutions for a vast range of tasks.

### Your choice.

And remember, that's not all. Every Transporter is available with a wide range of options and accessories - all designed to further help tailor your vehicle to your own particular needs. So which model do you need?

## How to select your van:

- 1. Think about the maximum length and height of your load. This will help you choose a wheelbase and roof height. If you need to carry more than two passengers, you'll need to consider choosing a Transporter kombi crew van.
- 2. In the Technical information section you'll see payload ranges. Think about the heaviest load you need to carry. This will help you choose what's suitable (for instance a T30). Please click here.
- **3.** From the two **trimlines** available, decide which one is right for you. Please click here for Startline. Please click here for Highline.
- 4. Take a look at the Price list information section to discover which engines and options are available for your chosen van. *Please click here.*

#### Short wheelbase normal roof.



Load length<sup>1</sup>: 2,572mm Load width: 1,700mm Load height: 1,410mm

5.8m<sup>3</sup> load area volume.

#### Long wheelbase normal roof.



Load length<sup>1</sup>: 2,975mm Load width: 1,700mm Load height: 1,410mm

6.7m<sup>3</sup> load area volume.

### Long wheelbase high roof.



Load length<sup>1</sup>: 2,975mm Load width: 1,700mm Load height: 1,940mm

**9.3**m<sup>3</sup> load area volume.

1 Please note: load length is based on vehicles without a bulkhead. The bulkhead can be removed at no extra cost.

Please note: The Transporter 6.1 kombi crew van's load dimensions vary slightly from the Transporter 6.1 panel van figure shown. For further information about dimensions, please refer to the Technical information section

Working with you	Design	Choose your van	Transporter 6.1 panel van and kombi van	Transporter 6.1 chassis cab and dropside	4MOTION	Optional equipment	Business Pack	Paint & upholstery	Wheels	Infotainment & connectivity	Technical information	Price list	Finance options	Finance, insurance, servicing & warranties	Accessories

Transporter

🕝 Test drive

## Transporter 6.1 panel van.

Comparator

It was the solution for transport bottlenecks over 70 years ago. Today, the Transporter 6.1 panel van offers greater performance than ever before. It combines an impressive load compartment height with modern support in road traffic through driver assistance systems.

## Transporter 6.1 kombi crew van.

The vehicle combination for both passenger and goods transport known initially as a Transporter 6.1 kombi. The Transporter 6.1 kombi crew van has been part of the Transporter series for a long time now. Up to six people and a maximum of two Euro pallets can be transported at the same time.

Image shown is for illustrative purposes only. Vehicles shown are not UK specification.

Working with you Design Assistance systems Choose Transporter 6.1 your van panel van and kombi van

. . . . . .

Transporter 6.1

chassis cab and

dropside

Customised 4MOTION

i car

Optional Business equipment Pack Paint & Wheels upholstery Infotainment Technic & connectivity informat

Sale Bar

it is

Technical Price list information

Finance Finance, options insurance, servicing & warranties

Accessories

# Space for everything.

Test drive

## Transporter 6.1 panel van

Full load. Heavy traffic. Many stops. The Transporter 6.1 panel van offers practical assistance for all these things. With its especially low loading sill, impressive load room height and its intelligently designed load securing options, it offers ideal working conditions. With the electromechanical power steering system, it now offers even more helpful driver assistance systems when on the road.

# Increasingly dense traffic The Active Lane Assist<sup>1,4,5,6</sup> monitors the area that the driver cannot see.

Optional

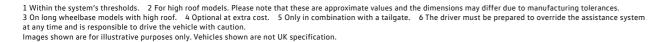
equipment

Pack

upholstery

## Highlights of the Transporter 6.1 panel van

- Crosswind Assist<sup>1</sup>
- Ergonomic workplace
- Maximum trailer weight up to 2.5T
- Payload up to 1.3T
- Space for up to three Euro pallets
- · Two wheelbases and two roof heights
- Up to 1,940mm load compartment height<sup>2</sup>
- Up to 3.2T gross vehicle weight (GVW)
- Up to 9.3m<sup>3</sup> load compartment volume<sup>3</sup>



Working Design Choose Customised 4MOTION Assistance ransporter 6.1 Transporter 6.1 with you systems your van anel van and chassis cab and kombi van dropside . . . . . .

Reverse parking. The new Park Assist<sup>1,4</sup> helps when driving into perpendicular and parallel parking spaces by optimum steering movements.

Comparator



information

options

insurance,

servicing & warranties

& connectivity







긎 Test drive




Comparator










1 Please note that these are approximate values and the dimensions may differ due to manufacturing tolerances. 2 Only available with mechanically operated sliding doors. Images shown are for illustrative purposes only. Vehicles shown are not UK specification. Protect against theft. The **new load compartment locking system** allows the load space to be locked separately from the cab.

Working with you       Design with you       Assistance systems       Choose your van bane van and kombi van and							C D D D D D D D D D D D D D D D D D D D				A REAL PROPERTY AND A REAL
	Design		panel van and kombi van	chassis cab and dropside	4MOTION				Price list	insurance, servicing &	Accessories











CHARLES .

Keep an overview.

The redesigned cab environment, including fully adjustable steering wheel and **driver's seat with armrest and 4-way lumbar support**, offers an ergonomic seating position when parked. There are a large number of shelf areas, and the new LED interior lighting provides optimum working light.

Space for a long day. The **double stowage** areas in the doors provide plenty of storage space for documents, devices and provisions.



Images shown are for illustrative purposes only. Vehicles shown are not UK specification.

Working with you	Design	Assistance systems	Choose your van	Transporter 6.1 chassis cab and dropside	4MOTION	Optional equipment	Business Pack	Paint & upholstery	Wheels	Infotainment & connectivity	Technical information	Price list	Finance options	Finance, insurance, servicing & warranties	Accessories


Keep everything tidy.

The **two-part stowage compartment** can be used for practical storage of documents and devices that need to be close at hand.



Comparato

# Transporter 6.1 **kombi crew van**





Changing tasks. Changing teams. Changing work materials. The Transporter 6.1 kombi crew van offers the necessary flexibility. With two single front seats and a removeable three-seater bench in the second row, it combines the functions of a panel van and kombi crew van. The Startline and Highline interior equipment options offer a choice of comfort levels.

## Highlights of the Transporter 6.1 kombi crew van

- Five or six seats
- · LED lights in the passenger compartment
- · Registered as a commercial vehicle
- · Sliding window in the sliding door
- Space for up to two Euro pallets behind bench<sup>1</sup>
- · Three-seater bench seat in second row
- Up to 1,967mm<sup>1,2</sup> load compartment length
- Up to 4.4m<sup>3</sup> load compartment volume<sup>1</sup>

Infotainment

1 On long wheelbase models. 2 Measured at the floor height of the vehicle floor. Please note that these are approximate values and the dimensions may differ due to manufacturing tolerances.

Technical

information

Images shown are for illustrative purposes only. Vehicles shown are not UK specification.

Vorking	
vith you	

systems your van

Transporter 6.1 ransporter 6.1 oanel van and chassis cab and kombi van dropside

4MOTION

Rusiness equipment Pack

Paint & upholstery Wheels & connectivity Price list Finance Finance. options insurance, servicing & warranties

Accessories

Comparato



Please

click here

for more details.

## Transporter 6.1 panel van Startline

Standard equipment

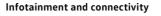


Wheels	Driver's workplace					
16 inch steel wheels 205/65 R16 tyres with low rolling resistance	Dash panel with open stowage compartments, drink holders					
Steel spare wheel	and lockable glovebox					
Tool kit and jack	Dimmable dashboard illumination					
	'Double Grid' cloth seat upholstery in Titanium Black					
Exterior	Driver's seat with armrest, height adjustment and 4-way manual					
Electrically adjustable and heated exterior door mirrors	lumbar support Dual passenger bench seat					
Grey bumpers with exterior door mirror housings and door	Durable rubber floor in the cab					
handles in Black	Electric windows in the cab					
H7 twin halogen headlights	Folding grab handles on roof frame					
Radiator grille with double chrome trim strip	Leather trimmed multi-function steering wheel with height and					
Air conditioning and sun protection	longitudinal adjustment					
	LED interior lighting with two reading lights in					
Allergen filter	the roof console					
Electronically controlled heating system	Sun visors and airbag label on front passenger sun visor					
Heat-insulating windows in cab	12V socket					

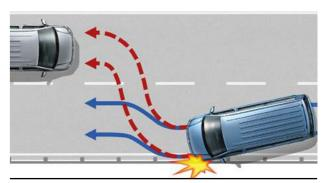
12V socket







Composition Colour DAB+ radio system v	with 6.5 inch touch-screen							
and four loudspeakers, SD card slot, Blue	tooth <sup>®</sup> hands-free and							
two USB interfaces (type-C) in dashboard								
Multi-function display Plus with black a	nd white display							
Volkswagen App-Connect								
Load compartment								
Folding lashing rings for load restraint s	ystem,							
reinforced (ISO 27956)								
Full height steel bulkhead, without wind	dow							
Half-height side trim panels and roof tri	m panels made							
of hardboard								
Interior lighting with LED technology in I	oad compartment							
Rear wing doors without window apertu	ires							
Sliding door on the left in load comparts	ment							



Starting from

£25,805<sup>†</sup>

Driver assistance, safety and electrical

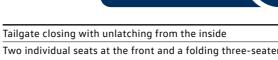
Automatic Post-Collision Braking System <sup>1</sup>
Brake Assist system
Central locking system with two remote control folding keys and interior operation
Crosswind Assist <sup>1</sup>
Cruise control including speed limiter
Daytime running lights
Driver Alert system
Driver and front passenger airbags with front passenger's
airbag deactivation button
eCall emergency system
Electromechanical steering
Electronic Stabilisation Programme <sup>1</sup> (ESP), Anti-lock Braking System (ABS), Traction Control System (ASR), Electronic Differential Lock (EDL) and Hill Start Assist <sup>1</sup>
Engine immobiliser
Front Assist with City Emergency Braking System <sup>1</sup>
Start-stop system with regenerative braking
Single-tone horn
Warning light and buzzer for front seat belts if unfastened

## Transporter 6.1 kombi crew van **Startline**

## Standard equipment in addition to panel van

Dimmable interior rear-view mirror	
Full height side trim panels in the load compartment	
Illuminated steps in load/passenger compartment	
ISOFIX and top tether child seat anchors for the outer seat	s
of the three-seater bench seat	

Rear window in tailgate with heat-insulating glass, heated with
wiper and washer system
Rubber floor covering in the passenger compartment with
loading edge protection in rear
Side sliding windows in the second row, left and right



Two individual	seats at the front and a folding three-seater
bench seat at	the rear in the 2nd row
Tyre pressure	loss indicator

1 Within the system's thresholds. Images shown are for illustrative purposes only. Vehicles shown are not UK specification.

Volkswagen Commercial Vehicles may change RRPs at any time (this includes where there are government changes in regulation and/or legislation). There may be a delay to any RRP displaying correctly on our materials. Always obtain prices from your chosen authorised Van Centre. + Basic RRP excluding VAT. Detailed information regarding tyre efficiency labelling and technical specifications on all potential tyre fitments can be found by visiting the Volkswagen Commercial Vehicles online car configurator at www.volkswagen-vans.co.uk/en/configurator.html

kombi van dropside servicing & warranties	Working with you Design Assistance your van gour van gour van and bester 6.1 panel van and beste
---	--

Starting from Please click here for more £27,760<sup>†</sup> details.

Driver's workplace

Illuminated glovebox

sun visor

Additional 12V socket in dashboard

Auto-dimming interior rear-view mirror

'Bricks' cloth seat upholstery in Titanium Black

One waste bin in door storage compartment

Entry handle on A-pillar on driver's and front passenger's side

Sun visors with mirror and airbag label on front passenger

Comparato

## < > =

# Transporter 6.1 panel van **Highline**



## Standard equipment in addition to Startline



#### Wheels

16 inch 'Clayton' alloy wheels 6½ J x 16. In Silver with 205/65 R16 tyres. 17 inch 'Devonport' alloy wheels 7J x 17. In Silver with 215/60 R17 tyres. (T32 204PS only) Lockable wheel bolts

#### Exterior

Automatic headlight activation with separate daytime running lights, leaving home and manual coming home function Body-coloured exterior door mirror housings, door handles and bumpers Electrically foldable exterior door mirrors Front fog lights with cornering function

Windshield wiper intermittent control with rain sensor

# Transporter 6.1 kombi crew van **Highline**


## Standard equipment in addition to panel van

Armrests for both front seats	
Manual height adjustment for both front seats	
Manually adjustable lumbar support for both front seats	
Privacy glass from the B-pillar, heat-insulating glass (green) in front	-

1 Within the system's thresholds. Images shown are for illustrative purposes only. Vehicles shown are not UK specification.

Volkswagen Commercial Vehicles may change RRPs at any time (this includes where there are government changes in regulation and/or legislation). There may be a delay to any RRP displaying correctly on our materials. Always obtain prices from your chosen authorised Van Centre. † Basic RRP excluding VAT. Detailed information regarding tyre efficiency labelling and technical specifications on all potential tyre fitments can be found by visiting the Volkswagen Commercial Vehicles online car configurator at www.volkswagen-vans.co.uk/en/configurator.html

Working with you	Design	Assistance systems	Choose your van	Transporter 6.1 chassis cab and dropside	4MOTION	Optional equipment	Business Pack	Paint & upholstery	Wheels	Infotainment & connectivity	Technical information	Price list	Finance options	Finance, insurance, servicing & warranties	Accessories





Air conditioning and sun protection

Climatic air conditioning system

Laminated windshield, heated



### Driver assistance, safety and electrical

Adaptive Cruise Control (ACC) with speed limiter including Front Assist with City Emergency Braking System<sup>1</sup> Anti-theft alarm system with interior monitoring in cab, backup horn, towing protection and SAFELOCK Parking sensors, front and rear







151 - 17

Comparator



Transporter

# Always ready to work.

## Transporter 6.1 Chassis cab and dropside van.

Combining a single cab and long wheelbase, as well as a large easy to access load bed, the Transporter 6.1 dropside van provides the perfect solution to carrying your day-to-day equipment. Up to three people and four Euro pallets can be comfortably accommodated. Also available to order as a chassis - ready for conversion.

Wheels

## Image shown is for illustrative purposes only. Vehicles shown are not UK specification.

Price list

astal Maladay

Working with you

Design

Assistance systems

Choose

your van

Transporter 6.1 panel van and kombi van

Fransporter 6.1

hassis cab and

dropside

Customised 4MOTION

Optional equipment Business

Pack

Paint & upholstery

Infotainment & connectivity

Technical information Finance options Accessories

Finance,

insurance,

servicing & warranties

# Carry everything.

Find a Van Centre

Test drive

Whether it's heavy equipment or a heavy load, the Transporter Single cab Dropside van offers enormous potential for all these challenges. With the ability to climb a grade of 37° and carry a payload of up to 1,162 kg, it will let hardly anything get in its way. Add to that a variety of equipment options, you can adapt the dropside to suit the job.

## Highlights of the Transporter Dropside

- Extra durable quality with a non-slip and water-repellent platform
- · Largest platform choice in the segment
- + For one to three people plus equipment
- Low-loader option available
- 8 lashing eyes for securing loads safely
- + 5.7  $m^2$  load platform area





Comparator

Working with you Design Assistance systems Choose Transporter 6.1 your van panel van and kombi van ransporter 6.1

hassis cab and

dropside

. . .

Customised

4MOTION

Optional Business equipment Pack Paint & Wheels upholstery

Infotainment Technical & connectivity information Price list Finance options

Accessories

Finance.

insurance,

servicing & warranties

Comparator



Please

click here

for more details.

# Transporter 6.1 Chassis cab **Startline**

Standard equipment



### Wheels

Allergen filter

Electronically controlled heating system Heat-insulating windows in cab

Exterior	
Tool kit and jack	
Steel spare wheel	
17 inch steel wheels 215/60 R17 tyres with low rolling res	istance

Air conditioning and sun protection
75 litre fuel tank with lockable cap.
Radiator grille with double chrome trim strip
H7 twin halogen headlights
handles in Black
Grey bumpers with exterior door mirror housings and door
Electrically adjustable and heated exterior door mirrors

-

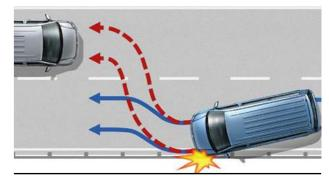
## Driver's workplace

Dash panel with open stowage compartments, drink	holders
and lockable glovebox	
Dimmable dashboard illumination	
'Double Grid' cloth seat upholstery in Titanium Black	
Driver's seat with armrest, height adjustment and 4-	way manual
lumbar support	
Dual passenger bench seat	
Durable rubber floor in the cab	
Electric windows in the cab	
Folding grab handles on roof frame	
Leather trimmed multi-function steering wheel with	height and
longitudinal adjustment	
LED interior lighting with two reading lights in	
the roof console	
Sun visors and airbag label on front passenger sun vi	sor
12V socket	

# 

### Infotainment and connectivity

Composition Audio radio with USB/iPod connection
and Bluetooth <sup>®</sup> .
Multi-function display Plus with black and white display



Starting from

£27,100<sup>†</sup>

#### Driver assistance, safety and electrical

Alternator 180 A
Automatic Post-Collision Braking System <sup>1</sup>
Brake Assist system
Central locking system with two remote control folding keys
and interior operation
Cruise control including speed limiter
Daytime running lights
Driver Alert system
Driver and front passenger airbags with front passenger's
airbag deactivation button
Electromechanical steering
Electronic Stabilisation Programme <sup>1</sup> (ESP), Anti-lock Braking
System (ABS), Traction Control System (ASR), Electronic
Differential Lock (EDL) and Hill Start Assist <sup>1</sup>
Engine immobiliser
Front Assist with City Emergency Braking System <sup>1</sup>
Start-stop system with regenerative braking
Single-tone horn
Warning light and buzzer for front seat belts if unfastened

# Transporter 6.1 dropside **Startline**

Standard equipment in addition to chassis cab



16 inch steel wheels 205/65 R16 tyres with low rolling resistance

Load platform, aluminum side and tailboards (folding), safety locks Rear step

8 folding lashing rings for load restraint system, reinforced (ISO 27956)

1 Within the system's thresholds. Images shown are for illustrative purposes only. Vehicles shown are not UK specification.

Volkswagen Commercial Vehicles may change RRPs at any time (this includes where there are government changes in regulation and/or legislation). There may be a delay to any RRP displaying correctly on our materials. Always obtain prices from your chosen authorised Van Centre. † Basic RRP excluding VAT. Detailed information regarding tyre efficiency labelling and technical specifications on all potential tyre fitments can be found by visiting the Volkswagen Commercial Vehicles online car configurator at www.volkswagen-vans.co.uk/en/configurator.html

Working ransporter 6.1 Customised 4MOTION Wheels Infotainment Technical Price list Design Assistance Choose Transporter 6.1 Optional Business Paint & Finance Finance. Accessories your van with you systems panel van and hassis cab and equipment Pack upholstery & connectivity information options insurance, kombi van dropside servicing & warranties . . .

# More customised.

Build Find a Start Centre Test drive

## Ideal prerequisites for individual conversions.

When it comes to conversions, the Transporter 6.1 offers a unique level of adaptability. This starts with the choice of two wheelbases and two roof heights. There are then three weight classes with a gross vehicle weight rating from 2.8T to 3.2T. What is more, an impressive interior height in the load compartment is common to all variants - ideal for installation of shelving.

Choose

Image shown is for illustrative purposes only. Vehicles shown are not UK specification.

Working with you Design

Assistance systems your van Transporter 6.1 Transporter 6.1 panel van and chassis cab and kombi van dropside

4MOTION

Customised

Optional equipment

Offers & Conversions Comparator

Business Pack

Wheels Paint & upholstery

Infotainment Technical & connectivity information

Price list

Finance, Finance options insurance, servicing & warranties

Accessories

>

<

1

## s 🗗 🖓 Comparator



**4MOTION all-wheel drive.**<sup>1,2</sup> The all-wheel drive automatically adapts the power transmission to the respective driving situation via an electronically controlled multiplate clutch on the rear axle. The low system weight provides optimum vehicle handling and increased driving dynamics.

**Mechanical differential lock**.<sup>1,3</sup> As additional support for the 4MOTION all-wheel drive<sup>1,2</sup>, a mechanical differential lock is available for the rear axle. This makes it easier to pull away in difficult off-road conditions and makes the Transporter 6.1 one of the most capable all-terrain vehicles in its class.

**Maximum trailer weight up to 2.5T.** Maximum trailer weights of up to 2.5T are possible in combination with the six and seven-speed gearboxes.

**Tow bar.**<sup>1</sup> Tow bar preparation is available, or if you require greater flexibility a removable option is also available.

**Trailer stabilisation.**<sup>14,5</sup> Automatically intervenes if the trailer starts to swing, applying brakes where necessary to ensure the trailer is stabilised.

1 Optional at extra cost. 2 Not available for all engines. 3 Only available in conjunction with 4MOTION all-wheel drive. 4 Within the system's thresholds. 5 Only available in conjunction with a tow bar or with tow bar preparation. Images shown are for illustrative purposes only. Vehicles shown are not UK specification.

Working with you	Design	Assistance systems	Choose your van	Transporter 6.1 chassis cab and dropside	Customised	4MOTION	Optional equipment	Business Pack	Paint & upholstery	Wheels	Infotainment & connectivity	Technical information	Price list	Finance options	Finance, insurance, servicing & warranties	Accessories



03

# Options

## Exterior

**01 Exterior pack.** Body-coloured exterior door mirrors, door handles and bumpers add a stylish and enhanced appeal. | S | H |

**02 Electrically adjustable, heated and folding exterior door mirrors.** Fold automatically inward towards the vehicle when the vehicle is locked by means of the remote control key. | \$ | **H** | **03 | 04 LED headlights with separate daytime running lights and LED tail lights.** Long-life and energy-saving LED technology for vehicles with tailgate. | H |

H7 twin halogen headlights (not shown). Ensure optimum visibility at night thanks to long range and excellent lateral illumination. | S | H |









## Driver's workplace

**05** LED interior lighting with two reading lights in the roof console. Provide pleasant light for working. |S|H|

**Dual passenger seat in cab with integrated storage compartment (not shown).** A fold-out stowage compartment with drink and pen holder is integrated in the backrest. |S|H|

Multi-function display Plus (not shown). Displays current information, including the outside temperature, range, average speed and fuel consumption. |S|H|

Digital tachograph (not shown). Complies with the EU Directive for motor vehicles valid since June 2019. |S|H|

**06 Leather trimmed multi-function steering wheel.** Makes it easier to operate various systems when driving. |**S**|**H**|

Electromechanical power steering (not shown). The speed-sensitive power steering improves the driving feeling and safety. |S|H|

Additional 12V socket in the centre storage compartment (not shown). Supplies smartphones and other electrical devices with 12V DC. |S|H|

Images shown are for illustrative purposes only. Vehicles shown are not UK specification.





ries

systems your van panel van and chassis cab and	systems your van panel van and chassis cab and	your van panel van and chassis cab and	panel van and chassis cab and	chassis cab and			Optional equipment	Business Pack	Paint & upholstery	Wheels	Infotainment & connectivity	Price list	Finance options	Finance, insurance,	Accessories
kombi van dro	kombi van dro	kombi van dro	kombi van dro	dro	opside		• • • •							servicing & warranties	

## Conv



## **Options** (continued)

Find a Van Centre


Load compartment, passenger compartment and load platform



**01** Anti-slip, washable rubber floor. Increases safety through an anti-slip surface that extends over the loading sill and the step lighting. **|S|H|** kombi crew van. **|S|H|** panel van.

**02 Reinforced lashing eyes (folding).** Allows loads to be optimally secured on the floor with a high maximum tensile force of 470 daN. Not available for kombi crew van models.

**03** Tow bar, removable, maximum trailer weight up to 2.5T, including trailer stabilisation.<sup>1,2</sup> Can be fitted or removed quickly and easily. |S|H|



High side panel trim – hardboard (not shown). Full-height protection of the side panels from the floor to the roof frame. |S|H|kombi crew van. |S|H|panel van.

Sliding door, right side (not shown). Speeds up loading and unloading and increases comfort for getting in and out of the vehicle. |S|H|

Electric power latching for sliding doors (not shown). Makes it easier to close the sliding doors. |S|H|

Electric sliding doors (not shown). Also work reliably on uphill and downhill gradients and feature a roll-back function to prevent any injuries. Available on kombi crew van models only. |S|H|



**04** Universal floor (for fittings). The ideal preparation for subsequent installation of cabinet systems from various manufacturers<sup>3</sup>. Special adapters<sup>4</sup> in the recesses in the floor covering permit flexible installation of cabinet systems at any time without gluing or drilling. Subsequent removal of the floor leaves only minimum traces. Optional on panel van models. |S|H|

1 The maximum trailer weight varies depending on the engine. 2 Within the system's thresholds. 3 The respective body builder is responsible for the correct and safe installation of the cabinet systems installed on the universal floor. 4 Not included with delivery.

Images shown are for illustrative purposes only. Vehicles shown are not UK specification.

Working with you	Design	Assistance systems	Choose your van		Transporter 6.1 chassis cab and dropside		4MOTION	Optional equipment	Business Pack	Paint & upholstery	Wheels	Infotainment & connectivity	Technical information	Price list	Finance options	Finance, insurance, servicing & warranties	Accessories
---------------------	--------	-----------------------	--------------------	--	--	--	---------	-----------------------	------------------	-----------------------	--------	--------------------------------	--------------------------	------------	--------------------	---	-------------





## **Options** (continued)

## Load compartment, passenger compartment and load platform (continued)

**01** High partition, closed. Fully separates the load compartment from the cab. Standard on panel van models only. Not available for kombi crew van models. |S|H|

02 Partition, high with window. The window is made of safety glass. Optional on panel van models only. Not available for kombi crew van models. |S|H|

03 Tailgate without window. Allows convenient loading and unloading with a large opening height of maximum 2,200mm<sup>1</sup>. SH

04 Tailgate with window. Improves visibility to the rear thanks to a particularly large window. |S|H| kombi crew van. | S | H | panel van (no cost option).

Electric tailgate.<sup>2</sup> Can be operated with the vehicle key for convenient and safe handling. Sensors detect whether the tailgate has sufficient space to open and the roll-back function stops the tailgate from closing if it encounters an obstacle. Not available on Startline panel van models. | S | H |







04







05 Rear wing doors. Standard on panel van models and any model ordered with a high roof. **|S|H|** high roof kombi crew van only. |S|H| panel van.



06 Rear wing doors with window. Extend the field of vision thanks to a narrow centre pillar in combination with extra wide windows. Only available on kombi crew van models. Not available for panel van models. |S|H|

1 Please note that these are approximate values and the dimensions may differ due to manufacturing tolerances. 2 Only in conjunction with central locking, heated rear window, rear windscreen wiper and Parking sensors, front and rear Images shown are for illustrative purposes only. Vehicles shown are not UK specification

02

Working with you	Design	Assistance systems	Choose your van	Transporter 6.1 panel van and kombi van	Transporter 6.1 chassis cab and dropside	4MOTION	Optional equipment	Business Pack	Paint & upholstery	Wheels	Infotainment & connectivity	Price list	Finance options	Finance, insurance, servicing & warranties	Accessories

# **Options** (continued)

# Air conditioning and glass

**Heated driver and front passenger's seats.** These are separately controllable and heats the seat cushion and backrest surfaces. Also available for the two-seater front passenger bench seat. |S|H|

Heated windscreen. Ensures good visibility in cold and damp weather. The heating elements are integrated into the window.

Heated rear window. Quickly and reliably ensures a clear view to the rear. |S|H| kombi crew van. |S|H| panel van.

Supplementary heating system (passenger/load compartment). Increases heating output with a second heat exchanger and a vent at the C-pillar. |S|H|

Auxiliary air heater. This is programmed via the central control units or remote control and keeps the interior pleasantly warm for up to 48 hours in continuous operation with 2,500 watt. |S|H| Air conditioning system in the cab with electronic control. You can use the infinitely adjustable control to set your preferred comfortable temperature. |S|H|

Battery and alternator with increased capacity. The alternator power is increased to up to 250 A and the battery power to 92 Ah.

Sliding windows (in sliding doors). New handles make it even easier to open and close the side windows. Standard on kombi crew van models and not available on panel van models. |S|H|

**01 Privacy glass.** Available for kombi crew van models, privacy glass filters out sunlight and makes it difficult for outsiders to observe who or what is in the rear, by means of tinted windows in the passenger compartment. **|S|H|** 



## Safety systems



**02 eCall.** Following an accident, automatically sends the time, location and number of vehicle occupants to an emergency call centre and establishes a voice connection. The system is activated by a crash sensor or manually via the emergency call button. If the driver doesn't respond, eCall automatically informs the emergency services. **|S|H|** 

**Driver and front passenger's airbags.** With front passenger's airbag deactivation. They offer occupants improved protection in the event of head-on impacts. **|S|H|** 

Automatic Post-Collision Braking System.<sup>1</sup> Initiates braking after a collision, with the aim of preventing secondary collisions. |S|H| **Electronic Stabilisation Programme.**<sup>1</sup> Designed to prevent the vehicle from swerving in critical driving conditions by controlled and targeted intervention in the brake and engine management. This helps to maximise directional stability. **|S|H**|

Anti-lock braking system. Designed to prevent wheels from locking up and assist manoeuvrability of the vehicle under heavy braking. |S|H|

Traction control system (ASR). Aids smooth starts and acceleration by reducing wheel-spin. |S|H|

Electronic differential lock (EDL). Allows smooth starts on slippery or loose road surfaces. If one wheel starts to spin, EDL is designed to brake the wheel as necessary, directing power to the wheel with greater traction. |S|H|

Remote central locking with interior operation and two remote folding keys. Pressing the remote control opens all the doors or only the driver's door. Offers you extra convenience and safety. |S|H|

Electric child safety lock. The sliding doors can be locked separately from the cockpit via buttons. Standard on kombi crew van models. Not available for panel van models. |S|H|

1 Within the system's thresholds. Images shown are for illustrative purposes only. Vehicles shown are not UK specification.

Standard Optional at extra cost | S | Transporter 6.1 Startline | H | Transporter 6.1 Highline

Working Design Transporter 6.1 Customised 4MOTION Optional Rusiness Paint & Wheels Technical Price list Finance Accessories Assistance Choose Transporter 6.1 Infotainment Finance with you systems your van panel van and chassis cab and equipment Pack upholstery & connectivity information options insurance, kombi van dropside servicing & . . . . warranties

## Test drive



# **Upgrade your new Transporter 6.1 with the discounted Business Pack.** Now you can drive away in an upgraded Volkswagen Transporter 6.1 for less.

## The Startline panel van and kombi crew van Business Pack includes:

- Anti-theft alarm with interior monitoring
- in cab, backup horn and towing protection
- Climatic air conditioning system
- Rear parking sensors

Upgrade now for as little as **£1,070** +VAT.

Volkswagen Commercial Vehicles may change RRPs at any time (this includes where there are government changes in regulation and/or legislation). aying correctly on our materials. Always obtain prices from your chosen authorised Van Centre There may be a delay to any RRP disc

Price list

Image shown is for illustrative purposes only. Vehicle shown is not UK specification.

Working with you

Design

Transporter 6.1 Transporter 6.1 panel van and chassis cab and kombi van dropside

4MOTION Optional equipment

Customised

Paint & Pack upholstery

Transporter

Wheels Infotainment & connectivity

1

Technical information

Finance Finance options insurance, servicing & warranties

Accessories





# **Paint** Pearl effect paint finishes



1 Optional at extra cost. Images shown are for illustrative purposes only. Vehicles shown are not UK specification. Please note: Not all paint combinations can be ordered together and in some instances certain combinations may incur extra cost. Not all paint finishes may be available for every trimline. Please check details and availability with your Volkswagen Van Centre at the time of ordering. Screen representations do not allow exact reproduction of paint colours.

Working with you	Design	Assistance systems	Transporter 6.1 panel van and kombi van		4MOTION	Optional equipment	Business Pack	Paint & upholstery	Wheels	Infotainment & connectivity	Price list	Finance options	Finance, insurance, servicing & warranties	Accessories

## .

Comparator



## Metallic paint finishes



Reflex Silver<sup>1,2</sup>



Indium Grey<sup>1,2</sup>



Starlight Blue<sup>1,2</sup>



Ravenna Blue<sup>1</sup>



Mojave Beige<sup>1</sup>





Fortana Red<sup>1</sup>



Bay Leaf Green<sup>1</sup>







Cherry Red<sup>2</sup>

3 Bright Orange solid paint is only available on Startline models.

2 This paint is also available as an optional extra in conjunction with a high roof at an extra cost.

Images shown are for illustrative purposes only. Vehicles shown are not UK specification.

1 Optional at extra cost.

Bright Orange<sup>2,3</sup>



Ascot Grey<sup>2</sup>



Pure Grey

## Individual paint

The Transporter 6.1 is also available in many other colours on request. Your authorised Volkswagen Van Centre will be happy to inform you about the wide range of individual paint options.

Please note: Not all paint combinations can be ordered together and in some instances certain combinations may incur extra cost. Not all paint finishes may be available for every trimline. Please check details and availability with your Volkswagen Van Centre at the time of ordering. Screen representations do not allow exact reproduction of paint colours.

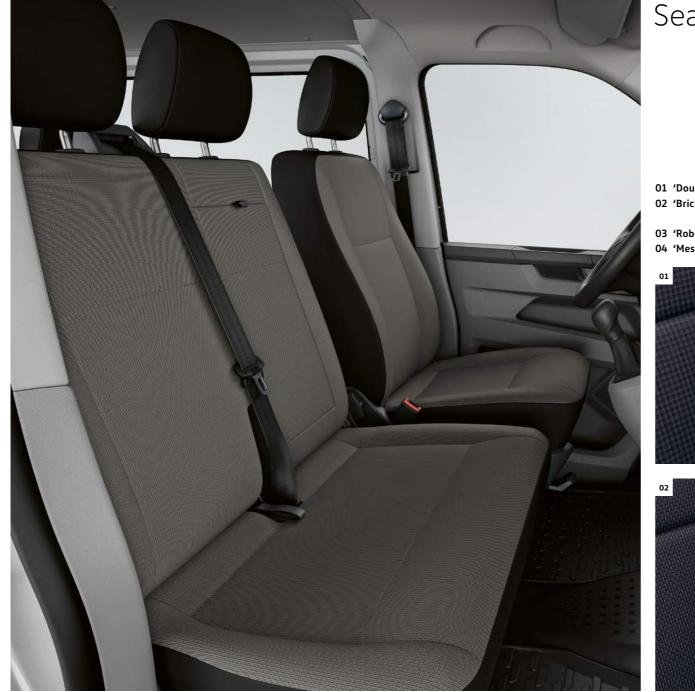
Working with you	Design	Assistance systems	Transporter 6.1 panel van and kombi van		4MOTION	Optional equipment	Paint & upholstery	Wheels	Infotainment & connectivity	Price list	Finance options	Finance, insurance, servicing & warranties	Accessories



Test drive








## Seat upholstery

01 'Double Grid' cloth in Titanium Black |S| 02 'Bricks' cloth in Titanium Black |H|

03 'Robusta' durable cloth in Palladium<sup>1</sup> | S | H | 04 'Mesh' leatherette in Palladium | S | H |



Images shown are for illustrative purposes only. Vehicles shown are not UK specification.

1 Only available for the driver and front passenger seats. For kombi crew vans, 2nd row of seats will be supplied in 'Mesh' leatherette.

Please note: Not all upholstery combinations can be ordered together and in some instances certain combinations may incur extra cost. Please check details and availability with your Volkswagen Van Centre at the time of ordering. Screen representations do not allow exact reproduction of upholstery colours.

kombi van dropside servicing & warranties	Working with you	Design	Assistance systems	Choose your van		Transporter 6.1 chassis cab and dropside		4MOTION	Optional equipment	Business Pack	Paint & upholstery	Wheels	Infotainment & connectivity		Price list	Finance options	Finance, insurance, servicing & warranties	Accessori
---	---------------------	--------	-----------------------	--------------------	--	--	--	---------	-----------------------	------------------	-----------------------	--------	--------------------------------	--	------------	--------------------	---	-----------









Comparator



Wheels



1 Depending on the engine/gross vehicle weight combination.

Standard Optional at extra cost | S | Transporter 6.1 Startline | H | Transporter 6.1 Highline Detailed information regarding tyre efficiency labelling and technical specifications on all potential tyre fitments can be found by visiting the Volkswagen Commercial Vehicles online car configurator at www.volkswagen-vans.co.uk/en/configurator.html

Working with you	Design	Assistance systems	Choose your van	 Transporter 6.1 chassis cab and dropside	4MOTION	Optional equipment	Business Pack	Paint & upholstery	Wheels	Infotainment & connectivity	Price list	Finance options	Finance, insurance, servicing & warranties	Accessories





## **Infotainment** & connectivity





**O1 Composition Colour DAB+ radio system.** Fitted as standard, the Composition Colour DAB+ radio system features a 6.5 inch TFT touch-screen colour display, two USB (type-C) ports, Bluetooth<sup>®</sup>, SD card slot and four speakers delivering 20 watt output. It also features App-Connect, an integrated eSIM and mobile online services as part of We Connect<sup>1</sup> and We Connect Plus<sup>1,2</sup>. |S|H|

**02** Discover Media DAB+ satellite navigation system. The optional Discover Media satellite navigation system features an 8 inch colour touch-screen with proximity sensor. The system also includes a 32GB media storage, natural voice control, free map updates via the internet and mobile online services with Volkswagen We Connect Plus<sup>1,2</sup>, wireless App-Connect<sup>3</sup> and integrated eSIM. |S|H|

1 To use We Connect services, you need to have a Volkswagen ID user account, and must log into We Connect with your username and password. In addition, a separate We Connect ontract or We Connect Plus contract must be concluded online with Volkswagen AG. For We Connect Plus, you have 90 days from the handover of the vehicle to register the vehicle at www.portal.volkswagen-we.com, and use the services for the full duration of the agreed free period. 2 Free of charge for the first year when you order Composition Colour or Discover Media navigation systems. There is an extra charge in the event of renewal once the free period has expired. 3 Only in conjunction with compatible Apple CarPlay devices on the Discover Media navigation system.

Working with you	Design	Assistance systems	Choose your van	Transporter 6.1 chassis cab and dropside	4MOTION	Optional equipment	Business Pack	Paint & upholstery	Wheels	Infotainment & connectivity	Price list	Finance options	Finance, insurance, servicing & warranties	Accessories
1														

# We Connect and We Connect Plus. Your vehicle's technology, at your fingertips.

With Volkswagen We Connect<sup>1</sup> driving a van will now be even more digital. The We Connect<sup>1</sup> App connects your smartphone to the vehicle with an integrated eSIM card. To take advantage of these exclusive services, you can register today with the We Connect<sup>1</sup> Portal. Once your vehicle has been activated, you can access the full range of Mobile Online Services.

## We Connect<sup>1</sup>



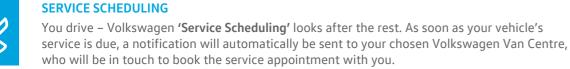
## **BREAKDOWN CALL**

In the event of a breakdown, we get to your location quickly. With **'Breakdown Call'**, you can call for breakdown assistance from your vehicle with the press of a button. The system will send your location and vehicle information directly to the AA Call Centre.

💎 Test drive

also show you the fastest way of getting to it.

**PARKING POSITION** 



The 'Parking Position' Service shows you where your car is located. If necessary, it can



## EMERGENCY CALL SERVICE

In the event of a serious accident, you can press the 'eCall' button to speak to the emergency services who will automatically dispatch help to your exact location or, in the event your vehicle is involved in an accident, they will contact you and will automatically dispatch help if you are not able to respond.

## We Connect Plus<sup>1,2</sup>



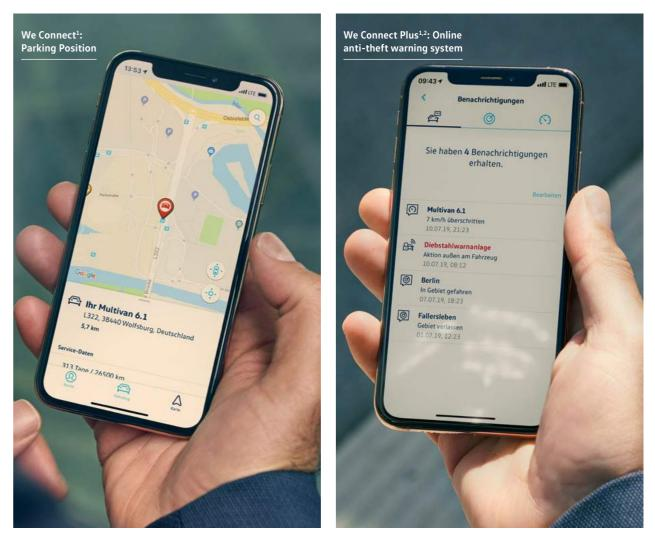
## LOCK & UNLOCK

**'Lock & Unlock'** allows you to control the central locking system of your vehicle – using your smartphone, you can conveniently lock and unlock the doors and luggage compartment.



## ONLINE ANTI-THEFT ALARM\*

Sit back and relax – your vehicle can look after itself. If an attempt is made to break into the car, the **'Online Anti-Theft Alarm'** will inform the We Connect app on your smartphone or by email.



1 To use We Connect services, you need a Volkswagen ID user account and must log in to We Connect with your user name and password. A separate We Connect contract or We Connect Plus contract will also need to be made online with Volkswagen Ac. For We Connect Plus you have 90 days after the handover of the vehicle to register the vehicle on www.portal.volkswagen-we.com and can use services free during this time. 2 Free of charge for the first year when you order Composition Colour or Discover Media navigation system. There is an extra charge in the event of renewal once the free period has expired.

For the use of the Streaming and Internet based services and for the Wi-Fi hotspot, data packages can be purchased from Cubic Telecom, our mobile communications partner and used in the network coverage area within many European countries. You can find information on prices and supported countries at www.vw.cubictelecom.com Images shown are for illustrative purposes only.

Working with you	Design	Assistance systems	Choose your van	Transporter 6.1 chassis cab and dropside	4MOTION	Optional equipment	Business Pack	Paint & upholstery	Infotainment & connectivity	Price list	Finance options	Finance, insurance, servicing & warranties	Accessories



We





## We Connect. Your vehicle's technology, at your fingertips.

We Connect Plus <sup>1,2</sup>
Area Alert
Filling & Charging Stations
Horn & Turn Signals
Internet Radio
Lock & Unlock
Media Streaming <sup>3</sup>
Online Anti-theft Warning System <sup>3</sup>
Online Map Update <sup>3</sup>
Online Route Calculation <sup>3</sup>
Online Route Search
Online Traffic Information <sup>3</sup>
Online Voice Control
Speed Alert
Parking Spaces

	Startline	Highline
We Connect Plus – One year subscription	Standard	Standard
We Connect Plus – Three year's subscription	Optional with Discover Media Navigation	Optional with Discover Media Navigation



1 To use We Connect services, you need a Volkswagen ID user account and must log in to We Connect with your user name and password. A separate We Connect Plus contract or We Connect Plus contract will also need to be made online with Volkswagen AG. For We Connect Plus you have 90 days after the handover of the vehicle to register the vehicle on www.portal.volkswagen-we.com and can use services free during this time. 2 Free of charge for the first year when you order Composition Colour or Discover Media navigation system. There is an extra charge in the event of renewal once the free period has expired. 3 For the use of the Streaming and Internet based services and for the Wi-Fi hotspot, data packages can be purchased from Cubic Telecom, our mobile communications partner and used in the network coverage area within many European countries. You can find information on prices and supported countries at www.vw.cubictelecom.com

Working with you	Design	Assistance systems	Choose your van	Transporter 6.1 panel van and kombi van	Transporter 6.1 chassis cab and dropside	4MOTION	Optional equipment	Business Pack	Paint & upholstery	Infotainment & connectivity	Price list	Finance options	Finance, insurance, servicing & warranties	Accessories





## Engine & gearbox data

Find a Van Centre

Engine specifications	2.0 TDI 110PS	2.0 TDI 150PS	2.0 TDI 204PS
Engine type	Diesel, transverse, water-cooled, in-line, variable turbine geometry turbocharger with intercooler	Diesel, transverse, water-cooled, in-line, variable turbine geometry turbocharger with intercooler	Diesel, transverse, water-cooled, in-line, bi-turbo with intercooler
Mixture preparation/injection method	Common-rail, direct injection	Common-rail, direct injection	Common-rail, direct injection
EU exhaust emission standard	EU6D	EU6D	EU6D
Number of cylinders	4	4	4
Cubic capacity	1,968cc	1,968cc	1,968cc
Output, PS at rpm	110 at 3,200-4,250	150 at 3,250-3,750	204 at 4,000
Torque, max. Nm at rpm	250 at 1,250-3,100	340 at 1,500-3,000	450 at 1,400-2,250
Fuel tank capacity	70 litre	70 litre	70 litre
AdBlue® capacity	22 litre	22 litre	22 litre
Diesel Particulate Filter [DPF]	•	•	•
5-speed manual gearbox	•	-	-
6-speed manual gearbox		•	
7-speed dual clutch gearbox [DSG]		0	•
Front-wheel drive	•	•	•
4MOTION all-wheel drive	-	0	0
Alternator – Startline models	140 A	140 A	-
Alternator – Highline panel van models	180 A	180 A	180 A
Alternator – Highline kombi crew van models	250 A	250 A	250 A
Battery	70 Ah (420 A)	70 Ah (420 A)	70 Ah (420 A)

• Standard O Available - Not available

Working with you

Design

4MOTION Optional equipment

Customised

Business Paint & Pack upholstery

Paint & Wheels upholstery

ment	rechnica
ctivity	informati

Infotain

& conne

Finance options Finance,

insurance,

servicing & warranties

Price list

## Panel van consumption, performance and emissions

RDE2 Compliant	0 <sub>2</sub> emissions,g/km¹, Max. 0 <sub>2</sub> emissions,g/km¹, Min.	Combined fuel consumption mpg <sup>1</sup> , Max. Combined fuel consumption mpg <sup>1</sup> , Min.	Combined fuel consumption (ltr/100 km) <sup>1</sup> , Max. Combined fuel consumption (ltr/100 km) <sup>1</sup> , Min. Acceleration.	secs 0 - 62 mph Top speed, mph (where law permits)	RDE2 Compliant	CO <sub>2</sub> emissions,g/km¹, Max. CO <sub>2</sub> emissions,g/km¹, Min.	Combined fuel consumption mpg <sup>1</sup> , Max. Combined fuel consumption mpg <sup>1</sup> , Min. Combined fuel consumption (ltr/100 km) <sup>1</sup> , Max. Combined fuel consumption (ltr/100 km) <sup>1</sup> , Min. Acceleration, secs 0 - 62 mph Top speed, mph (where law permits)
RD	8 8	<u>. <u>5</u> <u>5</u> <u>5</u> <u>5</u></u>	Ac EC EC		RD	8 8	χ <sup>Δ</sup> <sup>3</sup> <sup>3</sup> <sup>4</sup> <sup>1</sup>

Start	line – Short wheelbase with low roof							Highl	ine -
T28	2.0 TDI 110PS 5-speed manual	Yes	204 - 183	36.2 - 40.4	7.8 - 7.0	14.3	102	T28	2.0
	2.0 TDI 150PS 6-speed manual	Yes	202 - 183	36.7 - 40.4	7.7 - 7.0	11.1	113		2.0
Т30	2.0 TDI 110PS 5-speed manual	Yes	204 - 185	36.2 - 39.8	7.8 - 7.1	14.3	102		2.0
	2.0 TDI 150PS 6-speed manual	Yes	202 - 185	36.7 - 40.4	7.7 - 7.0	11.1	113	Т30	2.0
	2.0 TDI 150PS 7-speed DSG	Yes	213 - 197	34.9 - 37.7	8.1 - 7.5	11.2	113		2.0
T32	2.0 TDI 110PS 5-speed manual	Yes	204 - 188	36.2 - 39.2	7.8 - 7.2	14.3	102		2.0
	2.0 TDI 150PS 6-speed manual	Yes	202 - 187	36.7 - 39.8	7.7 - 7.1	11.1	113		2.0
	2.0 TDI 150PS 7-speed DSG	Yes	213 - 199	34.9 - 37.2	8.1 - 7.6	11.2	113	T32	2.0
	2.0 TDI 150PS 4MOTION 6-speed manual	Yes	220 - 203	33.6 - 36.7	8.4 - 7.7	11.3	111		2.0

ighl	ine – Short wheelbase with low roof						
28	2.0 TDI 110PS 5-speed manual	Yes	204 - 185	36.2 - 39.8	7.8 - 7.1	14.3	102
	2.0 TDI 150PS 6-speed manual	Yes	202 - 185	36.2 - 40.4	7.8 - 7.0	11.1	113
	2.0 TDI 150PS 7-speed DSG	Yes	213 - 197	34.9 - 37.7	8.1 - 7.5	11.2	113
30	2.0 TDI 110PS 5-speed manual	Yes	204 - 187	36.2 - 39.8	7.8 - 7.1	14.3	102
	2.0 TDI 150PS 6-speed manual	Yes	202 - 186	36.2 - 39.8	7.8 - 7.1	11.1	113
	2.0 TDI 150PS 7-speed DSG	Yes	213 - 199	34.9 - 37.2	8.1 - 7.6	11.2	113
	2.0 BiTDI 204PS 7-speed DSG	Yes	208 - 195	35.8 - 37.7	7.9 - 7.5	8.9	126
32	2.0 TDI 150PS 6-speed manual	Yes	202 - 188	36.2 - 39.2	7.8 - 7.2	11.1	113
	2.0 TDI 150PS 7-speed DSG	Yes	213 - 201	34.9 - 36.7	8.1 - 7.7	11.2	113
	2.0 TDI 150PS 4MOTION 6-speed manual	Yes	220 - 204	33.6 - 36.2	8.4 - 7.8	11.3	111
	2.0 BiTDI 204PS 7-speed DSG	Yes	208 - 197	35.8 - 37.7	7.9 - 7.5	8.9	126
	2.0 BiTDI 204PS 4MOTION 7-speed DSG	Yes	226 - 217	32.8 - 34.0	8.6 - 8.3	9.1	123

1 Figures shown are for comparability purposes; only compare fuel consumption and CO<sub>2</sub> figures with other vehicles tested to the same technical procedures. These figures may not reflect real life driving results, which will depend upon a number of factors including the accessories fitted (post-registration), variations in weather, driving styles and vehicle load. Data correct at 14.1.2022. Figures quoted are for a range of configurations (including non-UK) and are subject to change due to ongoing approvals/changes. Please consult your authorised Volkswagen Van Centre for further information.

RDE2 refers to Real Driving Emissions Step 2.

Working with you	Design	Assistance systems	Choose your van	 Transporter 6.1 chassis cab and dropside	4MOTION	Optional equipment	Business Pack	Paint & upholstery	Wheels	Infotainment & connectivity	information	Price list	Finance options	Finance, insurance, servicing & warranties	Accessories
											• • • • • •				



## Panel van consumption, performance and emissions (continued)

RDE2 Compliant	CO <sub>2</sub> emissions,g/km <sup>1</sup> , Max. CO <sub>2</sub> emissions,g/km <sup>1</sup> , Min.	Combined fuel consumption mpg <sup>1</sup> , Max. Combined fuel consumption mpg <sup>1</sup> , Min.	Combined fuel consumption (Itr/100 km) <sup>1,</sup> Max. Combined fuel consumption (Itr/100 km) <sup>1,</sup> Min.	Acceleration, secs 0 - 62 mph	Top speed, mph (where law permits)	RDE2 Compliant	CO₂ emissions,g/km¹, Max. CO₂ emissions,g/km¹, Min.	Combined fuel consumption mpg <sup>1</sup> , Max. Combined fuel consumption mpg <sup>1</sup> , Min.	Combined fuel consumption (ltr/100 km) <sup>1</sup> , Max.	Combined fuel consumption (ltr/100 km) <sup>1</sup> , Min.	Acceleration, secs 0 - 62 mph	Top speed, mph (where law permits)	

Start	line – Long wheelbase with low roof							Highlin
T28	2.0 TDI 110PS 5-speed manual	Yes	213 - 185	34.9 - 39.8	8.1 - 7.1	14.3	102	T28
Т30	2.0 TDI 110PS 5-speed manual	Yes	213 - 187	34.9 - 39.8	8.1 - 7.1	14.3	102	
	2.0 TDI 150PS 6-speed manual	Yes	211 - 186	34.9 - 39.8	8.1 - 7.1	11.1	113	T30
	2.0 TDI 150PS 7-speed DSG	Yes	223 - 199	33.2 - 37.2	8.5 - 7.6	11.2	113	
T32	2.0 TDI 150PS 6-speed manual	Yes	211 - 189	34.9 - 39.2	8.1 - 7.2	11.1	113	
	2.0 TDI 150PS 7-speed DSG	Yes	223 - 201	33.2 - 36.7	8.5 - 7.7	11.2	113	T32
	2.0 TDI 150PS 4MOTION 6-speed manual	Yes	228 - 204	32.5 - 36.2	8.7 - 7.8	11.3	111	

Highl	ine – Long wheelbase with low roof						
T28	2.0 TDI 150PS 6-speed manual	Yes	211 - 186	34.9 - 39.8	8.1 - 7.1	11.1	113
	2.0 TDI 150PS 7-speed DSG	Yes	223 - 199	33.2 - 37.2	8.5 - 7.6	11.2	113
T30	2.0 TDI 150PS 6-speed manual	Yes	211 - 188	34.9 - 39.2	8.1 - 7.2	11.1	113
	2.0 TDI 150PS 7-speed DSG	Yes	223 - 200	33.2 - 37.2	8.5 - 7.6	11.2	113
	2.0 BiTDI 204PS 7-speed DSG	Yes	217 - 197	34.0 - 37.7	8.3 - 7.5	8.9	126
T32	2.0 TDI 150PS 6-speed manual	Yes	211 - 190	34.9 - 39.2	8.1 - 7.2	11.1	113
	2.0 TDI 150PS 7-speed DSG	Yes	223 - 202	33.2 - 36.7	8.5 - 7.7	11.2	113
	2.0 TDI 150PS 4MOTION 6-speed manual	Yes	228 - 206	32.5 - 35.8	8.7 - 7.9	11.3	111
	2.0 BiTDI 204PS 7-speed DSG	Yes	217 - 199	34.0 - 37.2	8.3 - 7.6	8.9	126
	2.0 BITDI 204PS 4MOTION 7-speed DSG	Yes	236 - 218	31.4 - 34.0	9.0 - 8.3	9.1	123

1 Figures shown are for comparability purposes; only compare fuel consumption and CO<sub>2</sub> figures with other vehicles tested to the same technical procedures. These figures may not reflect real life driving results, which will depend upon a number of factors including the accessories fitted (post-registration), variations in weather, driving styles and vehicle load. Data correct at 14.1.2022. Figures quoted are for a range of configurations (including non-UK) and are subject to change due to ongoing approvals/changes. Please consult your authorised Volkswagen Van Centre for further information.

RDE2 refers to Real Driving Emissions Step 2.

Working with you	Design	Assistance systems	Choose your van	Transporter 6.1 chassis cab and dropside	4MOTION	Optional equipment	Business Pack	Paint & upholstery	Wheels	Infotainment & connectivity	Technical information	Price list	Finance options	Finance, insurance, servicing &	Accessories
														warranties	

Yes

Yes

226 - 202

230 - 207

32.8 - 36.7

32.1 - 35.8

8.6 - 7.7

8.8 - 7.9

11.2 113

111

11.3

## Kombi crew van consumption, performance and emissions

RDE2 Compliant CO <sub>2</sub> emissions, g/ km <sup>1</sup> , Max CO <sub>2</sub> emissions, g/ km <sup>1</sup> , Max CO <sub>2</sub> emissions, g/ km <sup>1</sup> , Max Combined fuel consumption mpg <sup>1</sup> , Max Combined fuel consumpti (Itr/100 km) <sup>1</sup> , Min. Acceleration, secs 0 - 62 mph (Itr/100 km) <sup>1</sup> , Min. Acceleration, secs 0 - 62 mph (Itr/100 km) <sup>1</sup> , Min. Combined fuel consumpti (Itr/100 km) <sup>1</sup> , Max. Combined fuel consumpti (Itr/100 km) <sup>1</sup> , Min. Combined fuel consumpti (Itr/100 km) <sup>1</sup> , Min. Combined fuel consumpti (Itr/100 km) <sup>1</sup> , Min. Combined fuel consumpti (Itr/100 km) <sup>1</sup> , Min. Acceleration, secs 0 - 62 mph Top speed, mph (where law permits)
---

Start	line – Short wheelbase with low roof							Highl	ine – Short wheelbase with low roof						
Т30	2.0 TDI 110PS 5-speed manual	Yes         202 - 187         36.7 - 39.8         7.7 - 7.1         14.3         102         T30		T30	2.0 TDI 110PS 5-speed manual		202 - 189	36.7 - 39.2	7.7 - 7.2	14.3	102				
	2.0 TDI 150PS 6-speed manual	Yes	204 - 187	36.2 - 39.8	7.8 - 7.1	11.1	113		2.0 TDI 150PS 6-speed manual	Yes	204 - 188	36.2 - 39.2	7.8 - 7.2	11.1	113
Т32	2.0 TDI 150PS 6-speed manual	Yes	204 - 188	36.2 - 39.2	7.8 - 7.2	11.1	113		2.0 TDI 150PS 7-speed DSG	Yes	214 - 201	34.4 - 36.7	8.2 - 7.7	11.2	113
	2.0 TDI 150PS 7-speed DSG	Yes	214 - 201	34.4 - 36.7	8.2 - 7.7	11.2	113		2.0 BiTDI 204PS 7-speed DSG	Yes	213 - 197	34.9 - 37.7	8.1 - 7.5	8.9	126
	2.0 TDI 150PS 4MOTION 6-speed manual	Yes	219 - 204	34.0 - 36.2	8.3 - 7.8	- 7.8 11.3 111 2.0 Bitdi 204PS 4N		2.0 BiTDI 204PS 4MOTION 7-speed DSG	Yes	225 - 217	32.8 - 34.0	8.6 - 8.3	9.1	123	
		T32 2.0 TDI 110PS 5-speed manual		Yes	202 - 191	36.7 - 38.7	7.7 - 7.3	14.3	102						
Startline – Long wheelbase with low roof									2.0 TDI 150PS 6-speed manual	Yes	204 - 190	36.2 - 39.2	7.8 - 7.2	11.1	113
Т32	2.0 TDI 110PS 5-speed manual	Yes	214 - 191	34.4 - 38.7	8.2 - 7.3	14.3	102		2.0 TDI 150PS 7-speed DSG	Yes	214 - 202	34.4 - 36.7	8.2 - 7.7	11.2	113
	2.0 TDI 150PS 6-speed manual		217 - 190	34.0 - 39.2	8.3 - 7.2	11.1	113		2.0 TDI 150PS 4MOTION 6-speed manual	Yes	219 - 206	34.0 - 35.8	8.3 - 7.9	11.3	111

2.0 BiTDI 204PS 7-speed DSG

2.0 BiTDI 204PS 4MOTION 7-speed DSG

Yes

Yes

213 - 198

225 - 218

34.9 - 37.2

32.8 - 34.0

8.1 - 7.6

8.6 - 8.3

8.9

9.1

126

123

1 Figures shown are for comparability purposes; only compare fuel consumption and CO<sub>2</sub> figures with other vehicles tested to the same technical procedures. These figures may not reflect real life driving results, which will depend upon a number of factors including the accessories fitted (post-registration), variations in weather, driving styles and vehicle load. Data correct at 14.1.2022. Figures quoted are for a range of configurations (including non-UK) and are subject to change due to ongoing approvals/changes. Please consult your authorised Volkswagen Van Centre for further information.

RDE2 refers to Real Driving Emissions Step 2.

2.0 TDI 150PS 7-speed DSG

2.0 TDI 150PS 4MOTION 6-speed manual

Working with you	Design	Assistance systems	Choose your van	Transporter 6.1 chassis cab and dropside	4MOTION	Optional equipment	Business Pack	Paint & upholstery	Wheels	Infotainment & connectivity	Technical information	Price list	Finance options	Finance, insurance, servicing & warranties	Accessories

### Kombi crew van consumption, performance

## **Chassis cab and Dropside** consumption, performance and emissions

⊆

#### Highline - Long wheelbase with low roof

and emissions

T32	2.0 TDI 150PS 6-speed manual	Yes	217 - 192	34.0 - 38.7	8.3 - 7.3	11.1	113
	2.0 TDI 150PS 7-speed DSG	Yes	226 - 204	32.8 - 36.2	8.6 - 7.8	11.2	113
	2.0 TDI 150PS 4MOTION 6-speed manual	Yes	230 - 209	32.1 - 35.3	8.8 - 8.0	11.3	111
	2.0 BiTDI 204PS 7-speed DSG	Yes	227 - 201	32.5 - 36.7	8.7 - 7.7	8.9	126
	2.0 BiTDI 204PS 4MOTION 7-speed DSG	Yes	239 - 220	34.9 - 33.6	8.1 - 8.4	9.1	123

Test drive

) <sup>2</sup> e DE2 Instrants the second	RDE2 Compliant CO <sub>2</sub> emissions, g, CO2 emissions, g, Combined fuel consumption mp consumption mp consumption mp consumption mp	omj issi issi issi issi hed hed hed hed hed hed	ons,g/km <sup>1</sup> , Ma ons,g/km <sup>1</sup> , Mi fuel on mpg <sup>1</sup> , Max. on mpg <sup>1</sup> , Min. fuel consumpt fuel consumpt	bh Mirconno	ons ix. ons n.
		zem	CO <sub>2</sub> emissions, g/km <sup>1</sup> , Max. CO <sub>2</sub> emissions, g/km <sup>1</sup> , Min. Combined fuel consumption mpg <sup>1</sup> , Max. Combined fuel consumptio (ltr/100 km) <sup>1</sup> , Max. Combined fuel consumptio	Combined fuel consumption mpg <sup>1</sup> , Min. Combined fuel consump (ltr/100 km) <sup>1</sup> , Max. Combined fuel consump (ltr/100 km) <sup>1</sup> , Min. Acceleration, secs 0 - 62 mph	Combined fuel consumptio (ltr/100 km) <sup>1</sup> , Max. Combined fuel consumptio (ltr/100 km) <sup>1</sup> , Min. Acceleration, secs 0 - 62 mph Top speed, mph (where law nermirs)

#### Dropside – Long wheelbase, single cab

Comparato

T30	2.0 TDI 110PS 5-speed manual	Yes	231 - 220	31.0 - 33.6	9.1 - 8.4	14.4	91
	2.0 TDI 150PS 7-speed DSG	Yes	247 - 236	29.4 - 31.4	9.6 - 9.0	11.6	101

#### Chassis cab – Long wheelbase, single cab

T32	2.0 TDI 150PS 6-speed manual	Yes	227 - 223	30.7 - 33.2	9.2 - 8.5	11.5	102
	2.0 TDI 150PS 7-speed DSG	Yes	238 - 234	29.4 - 31.7	9.6 - 8.9	11.6	101

1 Figures shown are for comparability purposes; only compare fuel consumption and CO<sub>2</sub> figures with other vehicles tested to the same technical procedures. These figures may not reflect real life driving results, which will depend upon a number of factors including the accessories fitted (post-registration), variations in weather, driving styles and vehicle load. Data correct at 14.1.2022. Figures quoted are for a range of configurations (including non-UK) and are subject to change due to ongoing approvals/changes. Please consult your authorised Volkswagen Van Centre for further information.

RDE2 refers to Real Driving Emissions Step 2.

Working with you	Design	Assistance systems	Choose your van	Transporter 6.1 panel van and kombi van	Transporter 6.1 chassis cab and dropside	4MOTION	Optional equipment	Business Pack	Paint & upholstery	Wheels	Infotainment & connectivity	Technical information	Price list	Finance options	Finance, insurance, servicing & warranties	Accessories
												•••••				

Comparator



### Panel van weights

Engine/t	ransmission	Gross vehicle weight <sup>1</sup> , kg	Axle load limit, front/rear, kg	Trailer weight braked 12%²/unbraked, kg	Gross train weight, kg	Unladen weight³, kg	Payload⁴, kg	Unladen weight³, kg	Payload <sup>4</sup> , kg
Short wh	neelbase					Startline	Startline	Highline	Highline
T28	2.0 TDI 110PS 5-speed manual	2,800	1,550 / 1,550	2,050 - 2,200 / 750	4,900	1,912	888	1,939	861
	2.0 TDI 150PS 6-speed manual	2,800	1,600 / 1,550	2,350 - 2,500 / 750	5,200	1,942	858	1,969	831
	2.0 TDI 150PS 7-speed DSG	2,800	1,600 / 1,550	2,350 - 2,500 / 750	5,300	_		1,989	811
Т30	2.0 TDI 110PS 5-speed manual	3,000	1,550 / 1,625	2,050 - 2,200 / 750	4,900	1,912	1,088	1,939	1,061
150	2.0 TDI 150PS 6-speed manual	3,000	1,600 / 1,625	2,350 - 2,500 / 750	5,200	1,942	1,058	1,969	1,031
	2.0 TDI 150PS 7-speed DSG	3,000	1,600 / 1,625	2,350 - 2,500 / 750	5,300	1,962	1,038	1,989	1,011
	2.0 BiTDI 204PS 7-speed DSG	3,000	1,600 / 1,625	2,350 - 2,500 / 750	5,300	_		2,029	971
Т32	2.0 TDI 110PS 5-speed manual	3,200	1,710 / 1,720	2,050 - 2,200 / 750	4,900	1,922	1,278	-	_
	2.0 TDI 150PS 6-speed manual	3,200	1,710 / 1,720	2,350 - 2,500 / 750	5,200	1,952	1,248	1,982	1,218
	2.0 TDI 150PS 7-speed DSG	3,200	1,710 / 1,720	2,350 - 2,500 / 750	5,300	1,972	1,228	2,013	1,187
	2.0 TDI 150PS 4MOTION 6-speed manual	3,200	1,710 / 1,720	2,350 - 2,500 / 750	5,300	2,074	1,126	2,104	1,096
	2.0 BiTDI 204PS 7-speed DSG	3,200	1,710 / 1,720	2,350 - 2,500 / 750	5,300	_		2,035	1,165
	2.0 BiTDI 204PS 4MOTION 7-speed DSG	3,200	1,710 / 1,720	2,350 - 2,500 / 750	5,300	_	_	2,145	1,055

1 These vehicles are WLTP (Worldwide Harmonised Light-Duty Vehicles Test Procedure) type approved vehicles. Other factors including Gross Vehicle Weight, trimline, extra equipment, options and accessories (wheels, tyres, etc.) may change vehicle parameters such as the weight, rolling resistance of the tyres and the aerodynamics and thus influence the fuel consumption, CO<sub>2</sub> emissions and driving performance values.

2 Maximum combination weight (vehicle plus trailer load) applies. Maximum gross vehicle weight will vary depending on a number of factors, including optional features, accessories fitted, engine selection and vehicle load. Maximum combination weight and, therefore, maximum gross trailer load is dependent on maximum gross vehicle weight and will vary. Please consult your authorised Volkswagen Van Centre for further information.

3 Unladen weight includes approximately 90% fuel load and 75kg for driver.

4 Payload = gross vehicle weight minus unladen weight. Quoted weights are for vehicles with standard specification. Unladen weight and payload may be influenced by trimline, factory options and Van Centre fitted accessories. Roof load limit: 100kg (with two roof carriers) or 150kg (with at least four roof carriers) for normal roof only. Trailer nose weight: 100kg.

•



### **Panel van** weights (continued)

Find a Van Centre

Engine/t	ransmission	Gross vehicle weight <sup>1</sup> , kg	Axle load limit, front/rear, kg	Trailer weight braked 12%²/unbraked, kg	Gross train weight, kg	Unladen weight³, kg	Payload⁴, kg	Unladen weight³, kg	Payload⁴, kg
Long wh	eelbase					Startline	Startline	Highline	Highline
T28	2.0 TDI 110PS 5-speed manual	2,800	1,550 / 1,550	2,050 - 2,200 / 750	4,900	1,976	824		_
	2.0 TDI 150PS 6-speed manual	2,800	1,600 / 1,550	2,350 - 2,500 / 750	5,200	_	_	2,033	767
	2.0 TDI 150PS 7-speed DSG	2,800	1,600 / 1,550	2,350 - 2,500 / 750	5,300	_	_	2,053	747
T30	2.0 TDI 110PS 5-speed manual	3,000	1,550 / 1,625	2,050 - 2,200 / 750	4,900	1,976	1,024	_	_
	2.0 TDI 150PS 6-speed manual	3,000	1,600 / 1,625	2,350 - 2,500 / 750	5,200	2,006	994	2,033	967
	2.0 TDI 150PS 7-speed DSG	3,000	1,600 / 1,625	2,350 - 2,500 / 750	5,300	2,026	974	2,053	947
	2.0 BiTDI 204PS 7-speed DSG	3,000	1,600 / 1,625	2,350 - 2,500 / 750	5,300	_		2,093	907
Т32	2.0 TDI 150PS 6-speed manual	3,200	1,710 / 1,720	2,350 - 2,500 / 750	5,200	2,015	1,185	2,046	1,154
	2.0 TDI 150PS 7-speed DSG	3,200	1,710 / 1,720	2,350 - 2,500 / 750	5,300	2,035	1,165	2,077	1,123
	2.0 TDI 150PS 4MOTION 6-speed manual	3,200	1,710 / 1,720	2,350 - 2,500 / 750	5,300	2,137	1,063	2,168	1,032
	2.0 BiTDI 204PS 7-speed DSG	3,200	1,710 / 1,720	2,350 - 2,500 / 750	5,300	_	_	2,099	1,101
	2.0 BiTDI 204PS 4MOTION 7-speed DSG	3,200	1,710 / 1,720	2,350 - 2,500 / 750	5,300	_		2,209	991

1 These vehicles are WLTP (Worldwide Harmonised Light-Duty Vehicles Test Procedure) type approved vehicles. Other factors including Gross Vehicle Weight, trimline, extra equipment, options and accessories (wheels, tyres, etc.) may change vehicle parameters such as the weight, rolling resistance of the tyres and the aerodynamics and thus influence the fuel consumption, CO<sub>2</sub> emissions and driving performance values.

2 Maximum combination weight (vehicle plus trailer load) applies. Maximum gross vehicle weight will vary depending on a number of factors, including optional features, accessories fitted, engine selection and vehicle load. Maximum combination weight and, therefore, maximum gross trailer load is dependent on maximum gross vehicle weight and will vary. Please consult your authorised Volkswagen Van Centre for further information.

3 Unladen weight includes approximately 90% fuel load and 75kg for driver.

4 Payload = gross vehicle weight minus unladen weight. Quoted weights are for vehicles with standard specification. Unladen weight and payload may be influenced by trimline, factory options and Van Centre fitted accessories. Roof load limit: 100kg (with two roof carriers) or 150kg (with at least four roof carriers) for normal roof only. Trailer nose weight: 100kg.

warranties	Working with you	Design	Assistance systems	Choose your van	Transporter 6.1 panel van and kombi van	Transporter 6.1 chassis cab and dropside		4MOTION	Optional equipment	Business Pack	Paint & upholstery	Wheels	Infotainment & connectivity	information	Price list	Finance options	Finance, insurance, servicing & warranties	Accessories
------------	---------------------	--------	-----------------------	--------------------	---	--	--	---------	-----------------------	------------------	-----------------------	--------	--------------------------------	-------------	------------	--------------------	---	-------------

2,197

2,307

1,003

893

### Kombi crew van weights

ansmission	Gross vehicle weight <sup>1</sup> , kg	Axle load limit, front/rear, kg	Trailer weight braked 12%²/unbraked, kg	Gross train weight, kg	Unladen weight³, kg	Payload", kg	Unladen weight³, kg	Payload <sup>4</sup> , kg
elbase					Startline	Startline	Highline	Highline
2.0 TDI 110PS 5-speed manual	3,000	1,550 / 1,600	1,800 - 2,200 / 750	4,900	2,000	1,000	2,028	972
2.0 TDI 150PS 6-speed manual	3,000	1,610 / 1,600	2,100 - 2,500 / 750	5,200	2,034	966	2,058	942
2.0 TDI 150PS 7-speed DSG	3,000	1,610 / 1,600	2,100 - 2,500 / 750	5,300	_	_	2,078	922
2.0 BiTDI 204PS 7-speed DSG	3,080	1,610 / 1,600	2,100 - 2,500 / 750	5,300	_	_	2,118	962
2.0 BiTDI 204PS 4MOTION 7-speed DSG	3,080	1,610 / 1,600	2,100 - 2,500 / 750	5,300	_	_	2,228	852
2.0 TDI 110PS 5-speed manual	3,200	1,710 / 1,720	1,800 - 2,200 / 750	4,900	_	_	2,052	1,148
2.0 TDI 150PS 6-speed manual	3,200	1,710 / 1,720	2,100 - 2,500 / 750	5,200	2,044	1,156	2,082	1,118
2.0 TDI 150PS 7-speed DSG	3,200	1,710 / 1,720	2,100 - 2,500 / 750	5,300	2,064	1,136	2,102	1,098
2.0 TDI 150PS 4MOTION 6-speed manual	3,200	1,710 / 1,720	2,100 - 2,500 / 750	5,300	2,166	1,034	2,204	996
2.0 BiTDI 204PS 7-speed DSG	3,200	1,710 / 1,720	2,100 - 2,500 / 750	5,300	_	_	2,124	1,076
2.0 BiTDI 204PS 4MOTION 7-speed DSG	3,200	1,710 / 1,720	2,100 - 2,500 / 750	5,300	-		2,234	966
elbase					Startline	Startline	Highline	Highline
2.0 TDI 110PS 5-speed manual	3,200	1,710 / 1,720	1,800 - 2,200 / 750	4,900	2,086	1,114	_	-
2.0 TDI 150PS 6-speed manual	3,200	1,710 / 1,720	2,100 - 2,500 / 750	5,200	2,116	1,084	2,155	1,045
2.0 TDI 150PS 7-speed DSG	3,200	1,710 / 1,720	2,100 - 2,500 / 750	5,300	2,136	1,064	2,175	1,025
2.0 TDI 150PS 4MOTION 6-speed manual	3,200	1,710 / 1,720	2,100 - 2,500 / 750	5,300	2,238	962	2,277	923
	2.0 TDI 150PS 6-speed manual         2.0 TDI 150PS 7-speed DSG         2.0 BiTDI 204PS 7-speed DSG         2.0 BiTDI 204PS 4MOTION 7-speed DSG         2.0 BiTDI 110PS 5-speed manual         2.0 TDI 150PS 6-speed manual         2.0 TDI 150PS 7-speed DSG         2.0 TDI 150PS 7-speed DSG         2.0 TDI 150PS 4MOTION 6-speed manual         2.0 TDI 150PS 4MOTION 6-speed manual         2.0 BiTDI 204PS 7-speed DSG         2.0 BiTDI 204PS 4MOTION 7-speed DSG         2.0 BiTDI 204PS 4MOTION 7-speed DSG         2.0 TDI 110PS 5-speed manual         2.0 TDI 110PS 5-speed manual         2.0 TDI 110PS 5-speed manual         2.0 TDI 150PS 6-speed manual         2.0 TDI 150PS 7-speed DSG	ansmission         weight <sup>1</sup> , kg           eelbase         2.0 TDI 110PS 5-speed manual         3,000           2.0 TDI 150PS 6-speed manual         3,000           2.0 TDI 150PS 7-speed DSG         3,000           2.0 BiTDI 204PS 7-speed DSG         3,080           2.0 BiTDI 204PS 4MOTION 7-speed DSG         3,080           2.0 BiTDI 204PS 4MOTION 7-speed DSG         3,080           2.0 TDI 110PS 5-speed manual         3,200           2.0 TDI 150PS 6-speed manual         3,200           2.0 TDI 150PS 7-speed DSG         3,200           2.0 TDI 150PS 7-speed DSG         3,200           2.0 TDI 150PS 7-speed DSG         3,200           2.0 TDI 150PS 4MOTION 6-speed manual         3,200           2.0 TDI 150PS 4MOTION 7-speed DSG         3,200           2.0 BiTDI 204PS 4MOTION 7-speed DSG         3,200           2.0 BiTDI 204PS 4MOTION 7-speed DSG         3,200           2.0 BiTDI 204PS 4MOTION 7-speed DSG         3,200           2.0 TDI 110PS 5-speed manual         3,200           2.0 TDI 110PS 5-speed manual         3,200           2.0 TDI 150PS 6-speed manual         3,200           2.0 TDI 150PS 7-speed DSG         3,200	ansmission         weight <sup>1</sup> , kg         front/rear, kg           selbase         3,000         1,550 / 1,600           2.0 TDI 110PS 5-speed manual         3,000         1,610 / 1,600           2.0 TDI 150PS 6-speed manual         3,000         1,610 / 1,600           2.0 TDI 150PS 7-speed DSG         3,000         1,610 / 1,600           2.0 BiTDI 204PS 7-speed DSG         3,080         1,610 / 1,600           2.0 BiTDI 204PS 4MOTION 7-speed DSG         3,080         1,610 / 1,600           2.0 TDI 110PS 5-speed manual         3,200         1,710 / 1,720           2.0 TDI 150PS 6-speed manual         3,200         1,710 / 1,720           2.0 TDI 150PS 7-speed DSG         3,200         1,710 / 1,720           2.0 TDI 150PS 7-speed DSG         3,200         1,710 / 1,720           2.0 TDI 150PS 4MOTION 6-speed manual         3,200         1,710 / 1,720           2.0 BiTDI 204PS 7-speed DSG         3,200         1,710 / 1,720           2.0 BiTDI 204PS 4MOTION 7-speed DSG         3,200         1,710 / 1,720           2.0 BiTDI 204PS 4MOTION 7-speed DSG         3,200         1,710 / 1,720           2.0 BiTDI 204PS 4MOTION 7-speed DSG         3,200         1,710 / 1,720           2.0 TDI 110PS 5-speed manual         3,200         1,710 / 1,720           2.0 T	Gross vehicle weight', kg         Axle load limit, front/rear, kg         braked 12%²/unbraked, kg           zelbase         2.0 TDI 110PS 5-speed manual         3,000         1,550 / 1,600         1,800 - 2,200 / 750           2.0 TDI 150PS 6-speed manual         3,000         1,610 / 1,600         2,100 - 2,500 / 750           2.0 TDI 150PS 7-speed DSG         3,000         1,610 / 1,600         2,100 - 2,500 / 750           2.0 BiTDI 204PS 7-speed DSG         3,080         1,610 / 1,600         2,100 - 2,500 / 750           2.0 BiTDI 204PS 4MOTION 7-speed DSG         3,080         1,610 / 1,600         2,100 - 2,500 / 750           2.0 TDI 150PS 5-speed manual         3,200         1,710 / 1,720         1,800 - 2,200 / 750           2.0 TDI 150PS 6-speed manual         3,200         1,710 / 1,720         2,100 - 2,500 / 750           2.0 TDI 150PS 7-speed DSG         3,200         1,710 / 1,720         2,100 - 2,500 / 750           2.0 TDI 150PS 7-speed DSG         3,200         1,710 / 1,720         2,100 - 2,500 / 750           2.0 TDI 150PS 4MOTION 6-speed manual         3,200         1,710 / 1,720         2,100 - 2,500 / 750           2.0 BITDI 204PS 4MOTION 7-speed DSG         3,200         1,710 / 1,720         2,100 - 2,500 / 750           2.0 BITDI 204PS 4MOTION 7-speed DSG         3,200         1,710 / 1,720         2,100 - 2,	Gross vehicle weight', kg         Axle load limit, front/rear, kg         braked 12% <sup>3</sup> /unbraked, kg         Gross train weight, kg           selbase         3,000         1,550 / 1,600         1,800 - 2,200 / 750         4,900           2.0 TDI 110PS 5-speed manual         3,000         1,610 / 1,600         2,100 - 2,500 / 750         5,200           2.0 TDI 150PS 6-speed manual         3,000         1,610 / 1,600         2,100 - 2,500 / 750         5,300           2.0 TDI 150PS 7-speed DSG         3,000         1,610 / 1,600         2,100 - 2,500 / 750         5,300           2.0 BITDI 204PS 7-speed DSG         3,080         1,610 / 1,600         2,100 - 2,500 / 750         5,300           2.0 TDI 110PS 5-speed manual         3,200         1,710 / 1,720         1,800 - 2,200 / 750         5,300           2.0 TDI 10PS 5-speed manual         3,200         1,710 / 1,720         2,100 - 2,500 / 750         5,300           2.0 TDI 150PS 6-speed manual         3,200         1,710 / 1,720         2,100 - 2,500 / 750         5,300           2.0 TDI 150PS 7-speed DSG         3,200         1,710 / 1,720         2,100 - 2,500 / 750         5,300           2.0 TDI 150PS 4MOTION 6-speed manual         3,200         1,710 / 1,720         2,100 - 2,500 / 750         5,300           2.0 TDI 150PS 4MOTION 7-speed DSG         3,200 <td>Gross vehicle weight', kg         Avle load limit, front/rear, kg         braked 12%'/unbraked, kg         Gross train weight, kg         Unladen weight', kg           selbase         5.000         1,550 / 1,600         1,800 - 2,200 / 750         4,900         2,000           2.0 TDI 110PS 5-speed manual         3,000         1,610 / 1,600         2,100 - 2,500 / 750         5,200         2,034           2.0 TDI 150PS 7-speed DSG         3,000         1,610 / 1,600         2,100 - 2,500 / 750         5,300         -           2.0 BITDI 204PS 7-speed DSG         3,080         1,610 / 1,600         2,100 - 2,500 / 750         5,300         -           2.0 BITDI 204PS 7-speed DSG         3,080         1,610 / 1,600         2,100 - 2,500 / 750         5,300         -           2.0 BITDI 204PS 7-speed DSG         3,080         1,610 / 1,600         2,100 - 2,500 / 750         5,300         -           2.0 BITDI 204PS 4MOTION 7-speed DSG         3,080         1,610 / 1,600         2,100 - 2,500 / 750         5,300         -           2.0 TDI 150PS 5-speed manual         3,200         1,710 / 1,720         2,100 - 2,500 / 750         5,300         2,044           2.0 TDI 150PS 4-MOTION 6-speed manual         3,200         1,710 / 1,720         2,100 - 2,500 / 750         5,300         2,166           2.0 BI</td> <td>Ansmission         Gross vehicle weight, kg         Axle load limit, front/rear, kg         braked 12%'unbraked, kg         Gross train weight, kg         Unladen weight, kg         Payloa', kg           setbase         -<td>Image: state in the s</td></td>	Gross vehicle weight', kg         Avle load limit, front/rear, kg         braked 12%'/unbraked, kg         Gross train weight, kg         Unladen weight', kg           selbase         5.000         1,550 / 1,600         1,800 - 2,200 / 750         4,900         2,000           2.0 TDI 110PS 5-speed manual         3,000         1,610 / 1,600         2,100 - 2,500 / 750         5,200         2,034           2.0 TDI 150PS 7-speed DSG         3,000         1,610 / 1,600         2,100 - 2,500 / 750         5,300         -           2.0 BITDI 204PS 7-speed DSG         3,080         1,610 / 1,600         2,100 - 2,500 / 750         5,300         -           2.0 BITDI 204PS 7-speed DSG         3,080         1,610 / 1,600         2,100 - 2,500 / 750         5,300         -           2.0 BITDI 204PS 7-speed DSG         3,080         1,610 / 1,600         2,100 - 2,500 / 750         5,300         -           2.0 BITDI 204PS 4MOTION 7-speed DSG         3,080         1,610 / 1,600         2,100 - 2,500 / 750         5,300         -           2.0 TDI 150PS 5-speed manual         3,200         1,710 / 1,720         2,100 - 2,500 / 750         5,300         2,044           2.0 TDI 150PS 4-MOTION 6-speed manual         3,200         1,710 / 1,720         2,100 - 2,500 / 750         5,300         2,166           2.0 BI	Ansmission         Gross vehicle weight, kg         Axle load limit, front/rear, kg         braked 12%'unbraked, kg         Gross train weight, kg         Unladen weight, kg         Payloa', kg           setbase         - <td>Image: state in the s</td>	Image: state in the s

2,100 - 2,500 / 750

2,100 - 2,500 / 750

5,300

5,300

\_

\_

\_

\_

1 These vehicles are WLTP (Worldwide Harmonised Light-Duty Vehicles Test Procedure) type approved vehicles. Other factors including Gross Vehicle Weight, trimline, extra equipment, options and accessories (wheels, tyres, etc.) may change vehicle parameters such as the weight, rolling resistance of the tyres and the aerodynamics and thus influence the fuel consumption, CO<sub>2</sub> emissions and driving performance values.

3,200

3,200

2 Maximum combination weight (vehicle plus trailer load) applies. Maximum gross vehicle weight will vary depending on a number of factors, including optional features, accessories fitted, engine selection and vehicle load. Maximum combination weight and, therefore, maximum gross trailer load is dependent on maximum gross vehicle weight and will vary. Please consult your authorised Volkswagen Van Centre for further information.

1,710 / 1,720

1,710 / 1,720

3 Unladen weight includes approximately 90% fuel load and 75kg for driver.

2.0 BiTDI 204PS 7-speed DSG

2.0 BiTDI 204PS 4MOTION 7-speed DSG

4 Payload = gross vehicle weight minus unladen weight. Quoted weights are for vehicles with standard specification. Unladen weight and payload may be influenced by trimline, factory options and Van Centre fitted accessories. Roof load limit: 100kg (with two roof carriers) or 150kg (with at least four roof carriers) for normal roof only. Trailer nose weight: 100kg.



### Chassis cab and Dropside weights

Engine/t	ransmission	Gross vehicle weight <sup>1</sup> , kg	Axle load limit, front/rear, kg	Trailer weight braked 12%²/unbraked, kg	Gross train weight, kg	Unladen weight³, kg	Payload⁴, kg
Dropsid	e – Long wheelbase, single cab						
Т30	2.0 TDI 110PS 5-speed manual	3,000	1,550 / 1,680	2,200 / 750	4,900	1,838	1,162
	2.0 TDI 150PS 7-speed DSG	3,000	1,600 / 1,680	2,500 / 750	5,300	1,888	1,112
Chassis	cab – Long wheelbase, single cab						
T32	2.0 TDI 150PS 6-speed manual	3,200	1,710 / 1,720	2,500 / 750	5,200	1,709	1,491
	2.0 TDI 150PS 7-speed DSG	3,200	1,710 / 1,720	2,500 / 750	5,300	1,729	1,471

Comparator

1 These vehicles are WLTP (Worldwide Harmonised Light-Duty Vehicles Test Procedure) type approved vehicles. Other factors including Gross Vehicle Weight, trimline, extra equipment, options and accessories (wheels, tyres, etc.) may change vehicle parameters such as the weight, rolling resistance of the tyres and the aerodynamics and thus influence the fuel consumption, CO<sub>2</sub> emissions and driving performance values.

2 Maximum combination weight (vehicle plus trailer load) applies. Maximum gross vehicle weight will vary depending on a number of factors, including optional features, accessories fitted, engine selection and vehicle load. Maximum combination weight and, therefore, maximum gross trailer load is dependent on maximum gross vehicle weight and will vary. Please consult your authorised Volkswagen Van Centre for further information.

3 Unladen weight includes approximately 90% fuel load and 75kg for driver.

4 Payload = gross vehicle weight minus unladen weight. Quoted weights are for vehicles with standard specification. Unladen weight and payload may be influenced by trimline, factory options and Van Centre fitted accessories. Roof load limit: 100kg (with two roof carriers) or 150kg (with at least four roof carriers) for normal roof only. Trailer nose weight: 100kg.

Working with you	Design	Assistance systems	Choose your van	Transporter 6.1 panel van and kombi van	Transporter 6.1 chassis cab and dropside	4MOTION	Optional equipment	Business Pack	Paint & upholstery	Wheels	Infotainment & connectivity	Technical information	Price list	Finance options	Finance, insurance, servicing & warranties	Accessories
												•••••				

Comparator



## Panel van dimensions

# Transporter 6.1 panel van **technical data**

Short wheelbase	Long wheelbase						Dimensions in mm <sup>1</sup>
High roof <sup>2</sup> Normal roof <sup>2</sup> 0 <sup>176</sup> 1 <sup>1</sup> Loading sill height s <sup>2</sup> 993.	(993	elbase 3,000/3,400 length 4,904/5,304		006/1 006/1 006/1 006/1 006/1 006/1	00 <sup>2</sup> T T Load compartn 2,5	the twitten the training to th	The rear wing doors <sup>2</sup> are available either as metal-clad or glazed versions for added security and are optionally available with 250° opening angle hinges <sup>5</sup> and side locking.
Dimensions	Normal roof Short/long wheelbase	<b>High roof</b> Long wheelbase	Load capacity in the T	ransporter 6.1 panel van			
<b>Load compartment</b> Area in m² (square metre)	4.3 / 5.0	5.0		Euro pallets 800 x 1,200mm	Euro 3 pallets 1,000 x 1,200mm	Roll containers 720 x 830mm	
Load compartment Volume (cubic metre)	5.8 / 6.7	9.3		$\bigcirc$	$\bigcirc$	$\bigcirc$	
<b>Sliding door</b> Width x height in mm <sup>1</sup>	1,017 x 1,282	1,017 x 1,282	- Seating packages				
<b>Tailgate</b> Width x height in mm <sup>1</sup>	1,473 x 1,299	_	with two or three seats				
Wing door Width x height in mm <sup>1</sup> Turning circle	1,473 x 1,299	1,473 x 1,694	_				
in mm <sup>1</sup>	11,900 / 13,200	13,200	Short wheelbase				
<b>Roof load limit</b> in kg (2 roof carriers) in kg (3 roof carriers)	100 150	-	Long wheelbase		9		

1 Please note that these are approximate values and the dimensions may differ due to manufacturing tolerances. 2 Rear wing doors are standard equipment for normal and high roof vans. 3 Optional at extra cost. Please contact your authorised Volkswagen Van Centre for details of the standard equipment and optional extras available. 4 Measured at the floor height of the vehicle. 5 250° opening angle hinges are optional on long wheelbase models. Images shown are for illustrative purposes only. Vehicles shown are not UK specification.

with you     systems     your van     panel van and kombi van     chassis cab and dropside     equipment     Pack     upholstery     & connectivity     information     options     insurance servicing a warrantie	ing &
---	-------

## Kombi crew van dimensions

Test drive

• Offers & Finance

Conversions

Comparato

# Transporter 6.1 kombi crew van **technical data**

Find a Van Centre

Short wheelbase	Long wheelbase						Dimensions in mm <sup>1</sup>
High roof <sup>2</sup> Normal roof 0%6'T Loading 3 sill height 33	993/993	heelbase 3,000/3,400 le length 4,904/5,304		1,904 / 1,904 2,297 / 2,297	Load compart 1,600 / 1,0	tment <sup>2</sup>	
	Normal roof	 High roof					
Dimensions	Short/long wheelbase	Long wheelbase	Load capacity in the Ira	nsporter 6.1 kombi crew van			
Passenger/luggage compartment	Short/long wheelbase	Long wheelbase	Load capacity in the Ira	Euro pallets 800 x 1,200mm	<b>Euro 3 pallets</b> 1,000 x 1,200mm	<b>Roll containers</b> 720 x 830mm	
Passenger/luggage compartment Area in m² (square metre) Passenger/luggage compartment	Short/long wheelbase	Long wheelbase	Load capacity in the Ira	Euro pallets	Euro 3 pallets 1,000 x 1,200mm		
Passenger/luggage compartment Area in m² (square metre) Passenger/luggage compartment Volume (cubic metre) Sliding door Width x height in mm <sup>1</sup>	Short/long wheelbase	Long wheelbase	Seating packages with five or six seats	Euro pallets	Euro 3 pallets 1,000 x 1,200mm		
Passenger/luggage compartment Area in m² (square metre) Passenger/luggage compartment Volume (cubic metre) Sliding door Width x height in mm <sup>1</sup> Electric sliding door Width x height in mm <sup>1</sup>	Short/long wheelbase 4.3 / 5.0 5.8 / 6.7	Long wheelbase 5.0 9.3	Seating packages with five or six seats	Euro pallets	Euro 3 pallets 1,000 x 1,200mm		
Passenger/luggage compartment Area in m² (square metre) Passenger/luggage compartment Volume (cubic metre) Sliding door Width x height in mm <sup>1</sup> Electric sliding door Width x height in mm <sup>1</sup> Tailgate Width x height in mm <sup>1</sup> Wing door	Short/long wheelbase         4.3 / 5.0         5.8 / 6.7         1,017 x 1,264         954 x 1,264         1,473 x 1,290	Long wheelbase 5.0 9.3 1,017 x 1,264 954 x 1,282 —	Seating packages with five or six seats Short wheelbase	Euro pallets	Euro 3 pallets 1,000 x 1,200mm		
Passenger/luggage compartment Area in m² (square metre) Passenger/luggage compartment Volume (cubic metre) Sliding door Width x height in mm <sup>1</sup> Electric sliding door Width x height in mm <sup>1</sup> Tailgate Width x height in mm <sup>1</sup> Wing door Width x height in mm <sup>1</sup> Turning circle	Short/long wheelbase         4.3 / 5.0         5.8 / 6.7         1,017 x 1,264         954 x 1,264         1,473 x 1,290         1,473 x 1,290	Long wheelbase 5.0 9.3 1,017 x 1,264 954 x 1,282 - 1,473 x 1,694	Seating packages with five or six seats	Euro pallets	<section-header></section-header>		
Passenger/luggage compartment Area in m² (square metre) Passenger/luggage compartment Volume (cubic metre) Sliding door Width x height in mm <sup>1</sup> Electric sliding door Width x height in mm <sup>1</sup> Tailgate Width x height in mm <sup>1</sup> Wing door Width x height in mm <sup>1</sup>	Short/long wheelbase         4.3 / 5.0         5.8 / 6.7         1,017 x 1,264         954 x 1,264         1,473 x 1,290	Long wheelbase 5.0 9.3 1,017 x 1,264 954 x 1,282 —	Seating packages with five or six seats Short wheelbase Long	Euro pallets	<section-header></section-header>		

1 Please note that these are approximate values and the dimensions may differ due to manufacturing tolerances. 2 Measured at the floor height of the vehicle. Images shown are for illustrative purposes only. Vehicles shown are not UK specification.


Working with you	Design	Assistance systems	Choose your van	Transporter 6.1 panel van and kombi van	Transporter 6.1 chassis cab and dropside	4MOTION	Optional equipment	Business Pack	Paint & upholstery	Wheels	Technical information	Finance options	Finance, insurance, servicing & warranties	Accessories





### Chassis cab and Dropside dimensions

# Transporter 6.1 Chassis cab and Dropside **technical data**

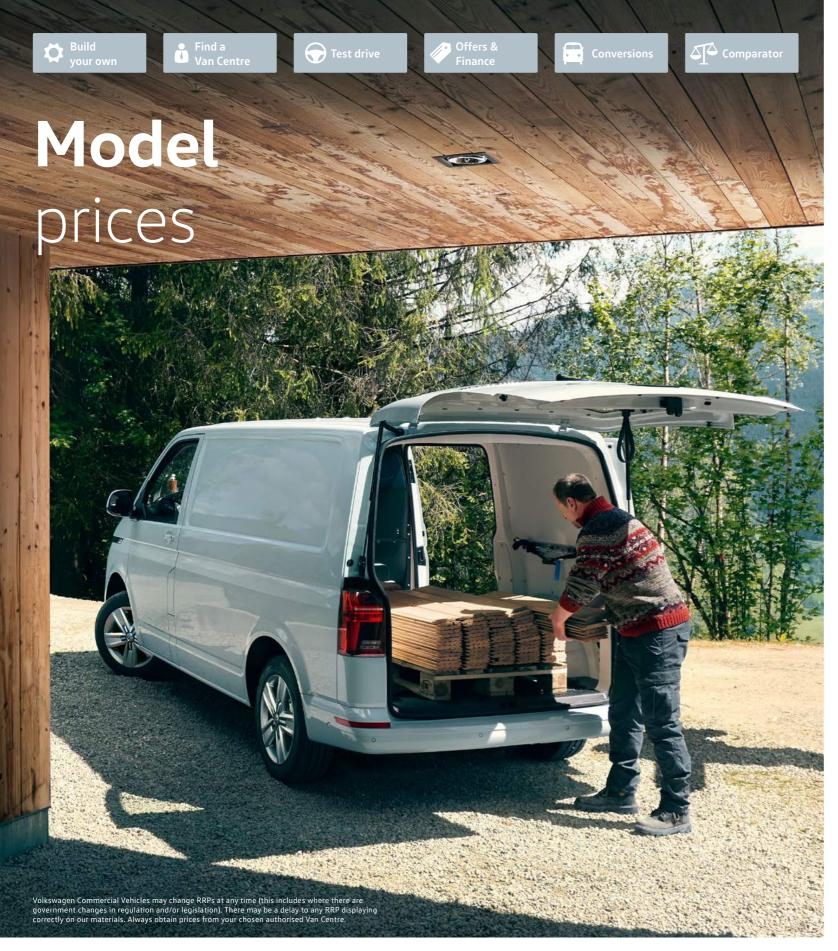


Dimensions	<b>Single Cab</b> Long Wheelbase	Load capacity on the Transporter D
Load platform		Euro pallet
Area in m <sup>2</sup> (square metre)	5.7	800 x 1,200 r
Gross vehicle weight		
in kg	up to 3,200	
Turning circle		
in mm <sup>1</sup>	13,200	2
Maximum trailer weight		
in kg	up to 2,500 <sup>2</sup>	
		ter in the second s
		<u></u>

ad capacity on the	Transporter Dropside	van
	Euro pallets 800 x 1,200 mm	Euro 3 pallets 1,000 x 1,200 mm
Long wheelbase		

1 Please note that these are approximate values and the dimensions may differ due to manufacturing tolerances. 2) The maximum trailer weight varies depending on the engine. 3) Measured at the floor height of the platform. Images shown are for illustrative purposes only. Vehicles shown are not UK specification.

Working with you	Design	Assistance systems	Choose your van	Transporter 6.1 panel van and kombi van	Transporter 6.1 chassis cab and dropside		4MOTION	Optional equipment	Business Pack	Paint & upholstery	Wheels		Technical information	Price list	Finance options	Finance, insurance, servicing & warranties	Accessories
---------------------	--------	-----------------------	--------------------	---	--	--	---------	-----------------------	------------------	-----------------------	--------	--	--------------------------	------------	--------------------	---	-------------



#### \*Manufacturer's on the road (OTR) package.

Delivery to Van Centre	£620.00
Number plates	£20.00
VAT	£128.00
First registration fee	£55.00
Vehicle excise duty (VED) 1st year	£275.00
Basic OTR price (exc. VAT)	£970.00
Total OTR price (inc. VAT)	£1,098.00

Working with you	Design	Assistance systems	Choose your van		chassis cab and	4MOTION	Optional equipment	Business Pack	Paint & upholstery	Wheels	Infotainment & connectivity	Technical information	Price list	Finance options	Finance, insurance,	Accessories
				kombi van	dropside								•••••		servicing & warranties	



### Panel van model prices

Find a Van Centre

Trimline	Engine/transmission	RDE2 Compliant	Fuel type	Basic exc. VAT	Total inc. VAT	Total RRP inc. OTR* exc. VAT	Total RRP inc. OTR* inc. VAT
Startline SWB							
T28	2.0 TDI 110PS 5-speed manual	Yes	Diesel	£25,805.00	£30,966.00	£26,775.00	£32,064.00
	2.0 TDI 150PS 6-speed manual	Yes	Diesel	£27,720.00	£33,264.00	£28,690.00	£34,362.00
Т30	2.0 TDI 110PS 5-speed manual	Yes	Diesel	£26,300.00	£31,560.00	£27,270.00	£32,658.00
	2.0 TDI 150PS 6-speed manual	Yes	Diesel	£28,215.00	£33,858.00	£29,185.00	£34,956.00
	2.0 TDI 150PS 7-speed DSG	Yes	Diesel	£30,170.00	£36,204.00	£31,140.00	£37,302.00
T32	2.0 TDI 110PS 5-speed manual	Yes	Diesel	£26,795.00	£32,154.00	£27,765.00	£33,252.00
	2.0 TDI 150PS 6-speed manual	Yes	Diesel	£28,710.00	£34,452.00	£29,680.00	£35,550.00
	2.0 TDI 150PS 7-speed DSG	Yes	Diesel	£30,665.00	£36,798.00	£31,635.00	£37,896.00
	2.0 TDI 150PS 4MOTION 6-speed manual	Yes	Diesel	£31,540.00	£37,848.00	£32,510.00	£38,946.00

\* Please click here for more details on manufacturer's on the road (OTR) package.

Working with you	Design	Assistance systems	Choose your van	Transporter 6.1 panel van and kombi van	Transporter 6.1 chassis cab and dropside	4MOTION	Optional equipment	Business Pack	Paint & upholstery	Wheels	Infotainment & connectivity	information	Price list	Finance, insurance, servicing & warranties	Accessories



### **Panel van** model prices (continued)

Trimline	Engine/transmission	RDE2 Compliant	Fuel type	Basic exc. VAT	Total inc. VAT	Total RRP inc. OTR* exc. VAT	Total RRP inc. OTR* inc. VAT
Highline SWB							
T28	2.0 TDI 110PS 5-speed manual	Yes	Diesel	£28,950.00	£34,740.00	£29,920.00	£35,838.00
	2.0 TDI 150PS 6-speed manual	Yes	Diesel	£30,865.00	£37,038.00	£31,835.00	£38,136.00
	2.0 TDI 150PS 7-speed DSG	Yes	Diesel	£32,820.00	£39,384.00	£33,790.00	£40,482.00
Т30	2.0 TDI 110PS 5-speed manual	Yes	Diesel	£29,445.00	£35,334.00	£30,415.00	£36,432.00
	2.0 TDI 150PS 6-speed manual	Yes	Diesel	£31,360.00	£37,632.00	£32,330.00	£38,730.00
	2.0 TDI 150PS 7-speed DSG	Yes	Diesel	£33,315.00	£39,978.00	£34,285.00	£41,076.00
	2.0 BiTDI 204PS 7-speed DSG	Yes	Diesel	£36,210.00	£43,452.00	£37,180.00	£44,550.00
T32	2.0 TDI 150PS 6-speed manual	Yes	Diesel	£32,290.00	£38,748.00	£33,260.00	£39,846.00
	2.0 TDI 150PS 7-speed DSG	Yes	Diesel	£34,245.00	£41,094.00	£35,215.00	£42,192.00
	2.0 TDI 150PS 4MOTION 6-speed manual	Yes	Diesel	£35,120.00	£42,144.00	£36,090.00	£43,242.00
	2.0 BiTDI 204PS 7-speed DSG	Yes	Diesel	£36,705.00	£44,046.00	£37,675.00	£45,144.00
	2.0 BiTDI 204PS 4MOTION 7-speed DSG	Yes	Diesel	£39,535.00	£47,442.00	£40,505.00	£48,540.00

\* Please click here for more details on manufacturer's on the road (OTR) package.

Working with you	Design	Assistance systems	Choose your van	panel van and	Transporter 6.1 chassis cab and	Customised	4MOTION	Optional equipment	Business Pack	Paint & upholstery	Wheels	Infotainment & connectivity	Technical information	Price list	Finance options	Finance, insurance,	Accessories
				kombi van	dropside											servicing & warranties	



### **Panel van** model prices (continued)

Trimline	Engine/transmission	RDE2 Compliant	Fuel type	Basic exc. VAT	Total inc. VAT	Total RRP inc. OTR* exc. VAT	Total RRP inc. OTR* inc. VAT
Startline LWB							
T28	2.0 TDI 110PS 5-speed manual	Yes	Diesel	£26,695.00	£32,034.00	£27,665.00	£33,132.00
Т30	2.0 TDI 110PS 5-speed manual	Yes	Diesel	£27,190.00	£32,628.00	£28,160.00	£33,726.00
	2.0 TDI 150PS 6-speed manual	Yes	Diesel	£29,105.00	£34,926.00	£30,075.00	£36,024.00
	2.0 TDI 150PS 7-speed DSG	Yes	Diesel	£31,060.00	£37,272.00	£32,030.00	£38,370.00
Т32	2.0 TDI 150PS 6-speed manual	Yes	Diesel	£29,600.00	£35,520.00	£30,570.00	£36,618.00
	2.0 TDI 150PS 7-speed DSG	Yes	Diesel	£31,555.00	£37,866.00	£32,525.00	£38,964.00
	2.0 TDI 150PS 4MOTION 6-speed manual	Yes	Diesel	£32,430.00	£38,916.00	£33,400.00	£40,014.00

\* Please click here for more details on manufacturer's on the road (OTR) package.

Working with you	Design	Assistance systems	Choose your van		chassis cab and	4MOTION	Optional equipment	Business Pack	Paint & upholstery	Wheels	Infotainment & connectivity	Technical information	Price list	Finance options	Finance, insurance,	Accessories
				kombi van	dropside										servicing & warranties	



### **Panel van** model prices (continued)

Trimline	Engine/transmission	RDE2 Compliant	Fuel type	Basic exc. VAT	Total inc. VAT	Total RRP inc. OTR* exc. VAT	Total RRP inc. OTR* inc. VAT
Highline LWB							
T28	2.0 TDI 150PS 6-speed manual	Yes	Diesel	£31,755.00	£38,106.00	£32,725.00	£39,204.00
	2.0 TDI 150PS 7-speed DSG	Yes	Diesel	£33,710.00	£40,452.00	£34,680.00	£41,550.00
Т30	2.0 TDI 150PS 6-speed manual	Yes	Diesel	£32,250.00	£38,700.00	£33,220.00	£39,798.00
	2.0 TDI 150PS 7-speed DSG	Yes	Diesel	£34,205.00	£41,046.00	£35,175.00	£42,144.00
	2.0 BiTDI 204PS 7-speed DSG	Yes	Diesel	£37,100.00	£44,520.00	£38,070.00	£45,618.00
T32	2.0 TDI 150PS 6-speed manual	Yes	Diesel	£33,180.00	£39,816.00	£34,150.00	£40,914.00
	2.0 TDI 150PS 7-speed DSG	Yes	Diesel	£35,135.00	£42,162.00	£36,105.00	£43,260.00
	2.0 TDI 150PS 4MOTION 6-speed manual	Yes	Diesel	£36,010.00	£43,212.00	£36,980.00	£44,310.00
	2.0 BiTDI 204PS 7-speed DSG	Yes	Diesel	£37,595.00	£45,114.00	£38,565.00	£46,212.00
	2.0 BiTDI 204PS 4MOTION 7-speed DSG	Yes	Diesel	£40,425.00	£48,510.00	£41,395.00	£49,608.00

\* Please click here for more details on manufacturer's on the road (OTR) package.

Working with you	Design	Assistance systems	Choose your van	Transporter 6.1 panel van and	Transporter 6.1 chassis cab and	4MOTION	Optional equipment	Business Pack	Paint & upholstery	Wheels	Infotainment & connectivity	Technical information	Price list	Finance options	Finance, insurance,	Accessories
				kombi van	dropside								• • • • • • • •		servicing &	
													• • • • • • •		warranties	



## Kombi crew van model prices

Find a Van Centre

Trimline	Engine/transmission	RDE2 Compliant	Fuel type	Basic exc. VAT	Total inc. VAT	Total RRP inc. OTR* exc. VAT	Total RRP inc. OTR* inc. VAT
Startline SWB							
Т30	2.0 TDI 110PS 5-speed manual	Yes	Diesel	£27,760.00	£33,312.00	£28,730.00	£34,410.00
	2.0 TDI 150PS 6-speed manual	Yes	Diesel	£29,675.00	£35,610.00	£30,645.00	£36,708.00
T32	2.0 TDI 150PS 6-speed manual	Yes	Diesel	£30,170.00	£36,204.00	£31,140.00	£37,302.00
	2.0 TDI 150PS 7-speed DSG	Yes	Diesel	£32,125.00	£38,550.00	£33,095.00	£39,648.00
	2.0 TDI 150PS 4MOTION 6-speed manual	Yes	Diesel	£33,000.00	£39,600.00	£33,970.00	£40,698.00
T30	2.0 TDI 110PS 5-speed manual	Yes	Diesel	£31,290.00	£37,548.00	£32,260.00	£38,646.00
Highline SWB							
	2.0 TDI 150PS 6-speed manual	Yes	Diesel	£33,205.00	£39,846.00	£34,175.00	£40,944.00
	2.0 TDI 150PS 7-speed DSG	Yes	Diesel	£35,160.00	£42,192.00	£36,130.00	£43,290.00
	2.0 BiTDI 204PS 7-speed DSG	Yes	Diesel	£38,055.00	£45,666.00	£39,025.00	£46,764.00
	2.0 BiTDI 204PS 4MOTION 7-speed DSG	Yes	Diesel	£40,885.00	£49,062.00	£41,855.00	£50,160.00
T32	2.0 TDI 110PS 5-speed manual	Yes	Diesel	£32,220.00	£38,664.00	£33,190.00	£39,762.00
	2.0 TDI 150PS 6-speed manual	Yes	Diesel	£34,135.00	£40,962.00	£35,105.00	£42,060.00
	2.0 TDI 150PS 7-speed DSG	Yes	Diesel	£36,090.00	£43,308.00	£37,060.00	£44,406.00
	2.0 TDI 150PS 4MOTION 6-speed manual	Yes	Diesel	£36,965.00	£44,358.00	£37,935.00	£45,456.00
	2.0 BiTDI 204PS 7-speed DSG	Yes	Diesel	£38,550.00	£46,260.00	£39,520.00	£47,358.00
	2.0 BiTDI 204PS 4MOTION 7-speed DSG	Yes	Diesel	£41,380.00	£49,656.00	£42,350.00	£50,754.00

\* Please click here for more details on manufacturer's on the road (OTR) package.

Working with you	Design	Assistance systems	Choose your van	panel van and	Transporter 6.1 chassis cab and	4MOTION	Optional equipment	Business Pack	Paint & upholstery	Wheels	Infotainment & connectivity	Technical information	Price list	Finance options	Finance, insurance,	Accessories
				kombi van	dropside										servicing & warranties	





## Kombi crew van model prices (continued)

Trimline	Engine/transmission	RDE2 Compliant	Fuel type	Basic exc. VAT	Total inc. VAT	Total RRP inc. OTR* exc. VAT	Total RRP inc. OTR* inc. VAT
Startline LWB							
T32	2.0 TDI 110PS 5-speed manual	Yes	Diesel	£29,145.00	£34,974.00	£30,115.00	£36,072.00
	2.0 TDI 150PS 6-speed manual	Yes	Diesel	£31,060.00	£37,272.00	£32,030.00	£38,370.00
	2.0 TDI 150PS 7-speed DSG	Yes	Diesel	£33,015.00	£39,618.00	£33,985.00	£40,716.00
	2.0 TDI 150PS 4MOTION 6-speed manual	Yes	Diesel	£33,890.00	£40,668.00	£34,860.00	£41,766.00
Highline LWB							
T32	2.0 TDI 150PS 6-speed manual	Yes	Diesel	£35,025.00	£42,030.00	£35,995.00	£43,128.00
	2.0 TDI 150PS 7-speed DSG	Yes	Diesel	£36,980.00	£44,376.00	£37,950.00	£45,474.00
	2.0 TDI 150PS 4MOTION 6-speed manual	Yes	Diesel	£37,855.00	£45,426.00	£38,825.00	£46,524.00
	2.0 BiTDI 204PS 7-speed DSG	Yes	Diesel	£39,440.00	£47,328.00	£40,410.00	£48,426.00
	2.0 BiTDI 204PS 4MOTION 7-speed DSG	Yes	Diesel	£42,270.00	£50,724.00	£43,240.00	£51,822.00

\* Please click here for more details on manufacturer's on the road (OTR) package.

Working with you	Design	Assistance systems	Choose your van	Transporter 6.1 chassis cab and dropside	4MOTION	Optional equipment	Business Pack	Paint & upholstery	Wheels	Infotainment & connectivity	Technical information	Price list	Finance options	Finance, insurance, servicing & warranties	Accessories



### Chassis cab and Dropside model prices

Trimline	Engine/transmission	RDE2 Compliant	Fuel type	Basic exc. VAT	Total inc. VAT	Total RRP inc. OTR* exc. VAT	Total RRP inc. OTR* inc. VAT
Dropside – Long wheelbase, single cab							
Т30	2.0 TDI 110PS 5-speed manual	Yes	Diesel	£25,465.00	£30,558.00	£26,435.00	£31,656.00
	2.0 TDI 150PS 7-speed DSG	Yes	Diesel	£29,335.00	£35,202.00	£30,305.00	£36,300.00

#### Chassis cab – Long wheelbase, single cab

Т32	2.0 TDI 150PS 6-speed manual	Yes	Diesel	£27,100.00	£32,520.00	£28,070.00	£33,618.00
	2.0 TDI 150PS 7-speed DSG	Yes	Diesel	£29,055.00	£34,866.00	£30,025.00	£35,964.00

\* Please click here for more details on manufacturer's on the road (OTR) package.

Working with you	Design	Assistance systems	Choose your van	 Transporter 6.1 chassis cab and dropside	4MOTION	Optional equipment	Business Pack	Paint & upholstery	Wheels	Infotainment & connectivity	Price list	Finance, insurance, servicing & warranties	Accessories





### **Options** – panel van and kombi crew van

				Startline		Highline
Paint	PR Code		Basic exc. VAT	Total RRP inc. VAT	Basic exc. VAT	Total RRP inc. VAT
Solid. Bright Orange <sup>1,2</sup> (E3E3), Candy White (B4B4), Cherry Red <sup>2</sup> (4B4B), Ascot Grey <sup>2</sup> (6U6U), Pure Grey (J2J2).	As shown	PV/K	0	0	0	0
<b>Metallic.</b> Bay Leaf Green (C4C4), Fortana Red (I9I9), Indium Grey <sup>2</sup> (X3X3), Mojave Beige (1B1B), Starlight Blue <sup>2</sup> (3S3S), Copper Bronze (5A5A), Ravenna Blue (5Z5Z), Reflex Silver <sup>2</sup> (8E8E).	As shown	PV/K	£660.00	£792.00	£660.00	£792.00
Pearl effect. Deep Black (2T2T).	As shown	PV/K	£660.00	£792.00	£660.00	£792.00
Upholstery						

<b>Seat trim covers in Titanium Black 'Double Grid' cloth.</b> Dashboard upper in Titanium Black, dashboard lower in Palladium, floor covering in Titanium Black.	NOA/PX	PV/K	•	•	-	-
<b>Seat trim covers in Titanium Black 'Bricks' cloth.</b> Dashboard upper in Titanium Black, dashboard lower in Palladium, floor covering in Titanium Black.	NOE/PX	PV/K	-	-	•	•
<b>Seat trim covers in Palladium 'Robusta' cloth.</b> <sup>3</sup> Dashboard upper in Titanium Black, dashboard lower in Palladium, floor covering in Titanium Black.	NOR/GN	PV/K	£135.00	£162.00	£135.00	£162.00
<b>Seat trim covers in Palladium 'Leatherette Mesh'.</b> Dashboard upper in Titanium Black, dashboard lower in Palladium, floor covering in Titanium Black.	N2Q/GN	PV/K	£75.00	£90.00	£75.00	£90.00

Standard – Not available O At no extra cost

Where additional equipment is required by chosen options, this will be at additional cost. See the relevant option for recommended pricing or consult your local authorised Van Centre.

1 Bright Orange is only available on Startline.

2 These paints are also available as an optional extra in conjunction with a high roof at an extra cost.

3 Only available for the driver and front passenger seats. For kombi crew vans, 2nd row of seats will be supplied in 'Mesh' leatherette.

#### PV Panel van K kombi crew van

Volkswagen Commercial Vehicles may change RRPs at any time (this includes where there are government changes in regulation and/or legislation). There may be a delay to any RRP displaying correctly on our materials. Always obtain prices from your chosen authorised Van Centre.

### Upgrade your Transporter 6.1 with the discounted Business Pack.

Transporter 6.1

chassis cab and

dropside

### Now you can drive away in an upgraded Volkswagen Transporter 6.1 for less.

Your Volkswagen Transporter 6.1 Startline can now feature rear parking sensors, climatic air-conditioning and an alarm for as little as £1,070 +VAT.

Customised



Price list

. . . . . . .

Working with you Design

4MOTION Ontional equipment

Rusiness Paint & Pack upholstery Wheels

Infotainment

Technical & connectivity information Finance Finance. options insurance, servicing & warranties





### **Options** – panel van and kombi crew van (continued)

				Startline		Highline
Seating	PR Code		Basic exc. VAT	Total RRP inc. VAT	Basic exc. VAT	Total RRP inc. VAT
2-seater bench on the driver's side and individual seat with 'easy-entry' feature on the passenger side in second row of seats.	3UF	К	£140.00	£168.00	£140.00	£168.00
Armrest for driver's seat.	4\$3	PV/K	•	•	•	•
	4.01	PV	£85.00	£102.00	£85.00	£102.00
Armrest for both front seats. Only in combination with the single front passenger seat 3TH.	4S1	К	£85.00	£102.00	•	•
	3TJ	PV	•	•	•	•
Dual passenger seat in cab.	217	К	£225.00	£270.00	£225.00	£270.00
Dual passenger seat in cab with integrated storage compartment. Not in combination with heated driver and front passenger seats 4A3.		PV	£115.00	£138.00	£115.00	£138.00
		К	£295.00	£354.00	£295.00	£354.00
Heated driver and front passenger seats. Separately controllable. Only in combination with either Climatic cab A/C, Climatic cab A/C with manual passenger heating, Climatic cab and passenger A/C (semi-automatic) with manual passenger compartment heating system at additional cost.	4A3	PV/K	£325.00	£390.00	£325.00	£390.00
Height-adjustment (manual) and lumbar support (manual) for driver and single front passenger seats.	-	PV	£110.00	£132.00	£110.00	£132.00
Only in combination with single front passenger seat.	7P4/3L3	К	£110.00	£132.00	•	•
Single front passenger seat. For panel van models. Only in combination with armrest for driver and front passenger seats 4S1 at		PV	0	0	0	0
an additional cost. Only in combination with height-adjustment (manual) 3L3 and lumbar support (manual) 7P4 for driver and single front passenger seats at no additional cost.	3TH	К	•	•	•	•
Swivel seat. Driver seat not height-adjustable. Only in combination with swivelling front passenger seat 3TD, without height- adjustment 3LO and lumbar support (manual) 7P4 for both front seats at no additional cost. On panel van models this option will also remove the standard bulkhead.	3SD	PV/K	£115.00	£138.00	£115.00	£138.00
Swivel seat. Front passenger seat not height-adjustable. Only in combination with armrests for both front seats 4S1 and lumbar support (manual) 7P4 for both front seats at no additional cost. On panel van models this option will also remove the standard bulkhead.	3TD	PV/K	£115.00	£138.00	£115.00	£138.00

• Standard – Not available O At no extra cost

Where additional equipment is required by chosen options, this will be at additional cost. See the relevant option for recommended pricing or consult your local authorised Van Centre.

#### PV Panel van K kombi crew van





### **Options** – panel van and kombi crew van (continued)

				Startline		Highline
Wheels and tyres	PR Code		Basic exc. VAT	Total RRP inc. VAT	Basic exc. VAT	Total RRP inc. VAT
16" Clayton alloy wheels. 6.5J x 16. Four alloys. Standard on Highline T28 and T30 with 110PS and 150PS engines.	Z3E	PV/K	£725.00	£870.00	•	•
<b>17" Devonport alloy wheels.</b> 7J x 17. Four alloys. Standard on Highline T32 and 204PS engines.	Z8F	PV/K	-	-	•	•
All-weather tyres. Please contact your local Van Centre for availability on specific models.	Q31/Q33/J13	PV/K	From £145.00	From £174.00	From £145.00	From £174.00
Wheel and tyre accessories						
Tyre mobility kit in lieu of spare wheel. Includes 12V compressor and tyre sealant.	1G8	PV/K	0	0	0	0
Audio and communications						
Composition Colour DAB+ radio with 6.5" touch-screen.	181	PV/K	•	•	•	•
<b>Discover Media navigation system with 8.0" touch-screen including 'Streaming &amp; Internet'.</b> Only in combination with free 1 year We Connect Plus Z22. Subsequent years at an additional cost.	ZIE	PV/K	£1,155.00	£1,386.00	£1,155.00	£1,386.00

#### • Standard – Not available O At no extra cost

Where additional equipment is required by chosen options, this will be at additional cost. See the relevant option for recommended pricing or consult your local authorised Van Centre.

Detailed information regarding tyre efficiency labelling and technical specifications on all potential tyre fitments can be found by visiting the Volkswagen Commercial Vehicles online car configurator at www.volkswagen-vans.co.uk/en/configurator.html

PV Panel van K kombi crew van

Working with you	Design	Assistance systems	Choose your van	 Transporter 6.1 chassis cab and dropside	4MOTION	Optional equipment	Business Pack	Paint & upholstery	Wheels	Infotainment & connectivity	Price list	Finance options	Finance, insurance, servicing & warranties	Accessories





### **Options** – panel van and kombi crew van (continued)

				Startline		Highline
Comfort and convenience	PR Code		Basic exc. VAT	Total RRP inc. VAT	Basic exc. VAT	Total RRP inc. VAT
Carpet floor covering in cab.	5AE	PV/K	£105.00	£126.00	£105.00	£126.00
Front fog lights with cornering function.	8WH	PV/K	£370.00	£444.00	•	•
High Beam Assist.	8G1	PV/K	-	-	£145.00	£174.00
LED headlights with LED daytime running lights and LED tail lights. Only in combination with a tailgate.	PXE	PV/K	-	-	£1,115.00	£1,338.00
LED headlights with separate LED daytime running lights.	PXH	PV/K	-	-	£950.00	£1,140.00
	7K1	PV	£65.00	£78.00	£65.00	£78.00
Tyre pressure loss indicator.	/ 11	К	•	•	•	•
Tyre pressure monitoring system. Visual display of each tyre pressure is shown in the Multi-function display.	7K3	PV/K	£155.00	£186.00	£155.00	£186.00
Washer fluid level indicator and heated washer nozzles.	8W4	PV/K	£55.00	£66.00	£55.00	£66.00

#### **Driver assistance**

Parking sensors, front and rear.	7X2	PV/K	£480.00	£576.00	•	•
Parking sensors, front and rear with Park Assist. Only in combination with a tailgate.	7X5	PV/K	£775.00	£930.00	£300.00	£360.00
Active Lane Assist with Side Assist. Only in combination with a tailgate.	ZOX	PV/K	-	-	£1,050.00	£1,260.00

#### • Standard – Not available O At no extra cost

Where additional equipment is required by chosen options, this will be at additional cost. See the relevant option for recommended pricing or consult your local authorised Van Centre.

#### PV Panel van K kombi crew van

Volkswagen Commercial Vehicles may change RRPs at any time (this includes where there are government changes in regulation and/or legislation). There may be a delay to any RRP displaying correctly on our materials. Always obtain prices from your chosen authorised Van Centre.

### **Upgrade your Transporter 6.1 with the discounted Business Pack.** Now you can drive away in an upgraded Volkswagen Transporter 6.1 for less.

Transporter 6.1

chassis cab and

dropside

Your Volkswagen Transporter 6.1 Startline can now feature rear parking sensors, climatic air-conditioning and an alarm for as little as **£1,070** +VAT. This pack provides you and your business with savings on some of our most popular and valuable features, so your business can stay ahead of the curve without breaking the bank. Available on Startline for both panel van and kombi crew van models.

Customised



Finance

options

Working with you

**Assistance** 

Design

4MOTION Optional equipment

Business Paint & Pack upholstery

& connectivity

Infotainment

Wheels

Technical Price list information

Finance, insurance, servicing &

warranties





### **Options** – panel van and kombi crew van (continued)

				Startline		Highline
Driver assistance (continued)	PR Code		Basic exc. VAT	Total RRP inc. VAT	Basic exc. VAT	Total RRP inc. VAT
Adaptive Cruise Control (ACC).	PAC	PV/K	£365.00	£438.00	•	•
Rear-view camera system.	KA1	PV/K	£255.00	£306.00	£255.00	£306.00
<b>Trailer Assist with parking sensors front and rear.</b> Only in combination with a tailgate, folding door mirrors (standard on Highline) and tow bar preparation 1D7 or removable/lockable tow bar 1D2 at additional cost.	PAT	PV/K	£1,065.00	£1,278.00	£580.00	£696.00
<b>Trailer Assist with Park Assist, parking sensors front and rear with rear-view camera.</b> Only in combination with a tailgate, folding door mirrors 6XP (standard on Highline) and tow bar preparation 1D7 or removable/lockable tow bar 1D2 at additional cost.	PAU	PV/K	£1,265.00	£1,518.00	£790.00	£948.00
<b>Traffic Sign Recognition.</b> Only in combination with the Discover Media navigation system with 8.0" touch-screen including 'Streaming & Internet' ZIE.	QR9	PV/K	£245.00	£294.00	£245.00	£294.00
Packages						
Business Package. Climatic air conditioning system, rear parking sensors and an anti-theft alarm with interior monitoring in cab,						

Business Package. Climatic air conditioning system, rear parking sensors and an anti-theft alarm with interior monitoring in cab, backup horn and towing protection.	W56	PV/K	£1,070.00	£1,284.00	-	-
<b>Comfort Package.</b> Includes an additional 12V socket in the dashboard, one waste bin, additional sound deadening and noise suppression measures, grab handles on A-pillar, folding grab handles on B-pillar and sun visors with mirrors.	ZA9	PV	£265.00	£318.00	•	•
<b>Courier Package.</b> Includes interior upholstery in Palladium 'Robusta' cloth, protective film on entry step in driver's door, stronger seal on driver's door, uprated starter battery (92 Ah) with increased alternator capacity (250A) and strengthened drive shaft.	PC6	PV	£335.00	£402.00	£335.00	£402.00
Exterior Package. Includes body-coloured bumpers, exterior door mirror housings and door handles.	PL4	PV/K	£715.00	£858.00	•	•
Load Compartment Package. Includes full height ply-lining, C-rails in side panels in cargo area and tow bar preparation.	ZZ5	PV	£780.00	£936.00	£780.00	£936.00

#### • Standard – Not available O At no extra cost

Where additional equipment is required by chosen options, this will be at additional cost. See the relevant option for recommended pricing or consult your local authorised Van Centre.

#### PV Panel van K kombi crew van

Volkswagen Commercial Vehicles may change RRPs at any time (this includes where there are government changes in regulation and/or legislation). There may be a delay to any RRP displaying correctly on our materials. Always obtain prices from your chosen authorised Van Centre.

### **Upgrade your Transporter 6.1 with the discounted Business Pack.** Now you can drive away in an upgraded Volkswagen Transporter 6.1 for less.

Transporter 6.1

chassis cab and

dropside

Your Volkswagen Transporter 6.1 Startline can now feature rear parking sensors, climatic air-conditioning and an alarm for as little as **£1,070** +VAT. This pack provides you and your business with savings on some of our most popular and valuable features, so your business can stay ahead of the curve without breaking the bank. Available on Startline for both panel van and kombi crew van models.

Customised



Finance

options

Working with you

**Assistance** 

Design

4MOTION Optional equipment

Business Paint & Pack upholstery

& connectivity

Infotainment

Wheels

Technical Price list information

Finance, insurance, servicing &

warranties





1.11

1.1.2.1.1.1.2.

### **Options** – panel van and kombi crew van (continued)

				Startline		Highline
Body and chassis	PR Code		Basic exc. VAT	Total RRP inc. VAT	Basic exc. VAT	Total RRP inc. VAT
Electric sliding door driver and passenger's side.	PT4	К	£1,010.00	£1,212.00	£1,010.00	£1,212.00
Exterior mirrors, power folding.	6XP	PV/K	£150.00	£180.00	•	•
<b>High roof, body-coloured rear wing doors with windows.</b> LWB only. Not available with Pure Grey, Bay Leaf Green, Copper Bronze, Fortana Red, Mojave Beige, Ravenna Blue or Deep Black paint finishes. Only in combination with heat insulating glass QL3 in lieu of privacy glass on Highline kombi crew van models.	ZD6	К	£1,435.00	£1,722.00	£1,435.00	£1,722.00
<b>High roof, body-coloured rear wing doors without windows.</b> LWB only. Not available with Pure Grey, Bay Leaf Green, Copper Bronze, Fortana Red, Mojave Beige, Ravenna Blue or Deep Black paint finishes.	ZD7	PV/K	£1,415.00	£1,698.00	£1,415.00	£1,698.00
<b>High roof, rear wing doors with windows.</b> LWB only. Candy White only. Only in combination with heat insulating glass QL3 in lieu of privacy glass on Highline kombi crew van models.	ZD2	К	£1,285.00	£1,542.00	£1,285.00	£1,542.00
High roof, rear wing doors without windows. LWB only. Candy White only.	ZD3	PV/K	£1,265.00	£1,518.00	£1,265.00	£1,518.00
Hill descent control. 4MOTION only.	UG5	PV/K	£110.00	£132.00	£110.00	£132.00
Manual side sliding door, driver's side.	5R2	PV/K	£685.00	£822.00	£685.00	£822.00
Mechanical rear differential lock. 4MOTION only.	1Y4	PV/K	£650.00	£780.00	£650.00	£780.00
Power latching for sliding door, driver's side. Includes cost of additional sliding door on driver's side.	5R7	PV/K	£820.00	£984.00	£820.00	£984.00
Power latching for sliding door, passenger's side.	5Q7	PV/K	£145.00	£174.00	£145.00	£174.00
Rear wing doors with 250° hinges. LWB only.	5V4	PV/K	£365.00	£438.00	£365.00	£438.00

• Standard – Not available O At no extra cost

Where additional equipment is required by chosen options, this will be at additional cost. See the relevant option for recommended pricing or consult your local authorised Van Centre.

#### PV Panel van K kombi crew van

Volkswagen Commercial Vehicles may change RRPs at any time (this includes where there are government changes in regulation and/or legislation). There may be a delay to any RRP displaying correctly on our materials. Always obtain prices from your chosen authorised Van Centre.

### **Upgrade your Transporter 6.1 with the discounted Business Pack.** Now you can drive away in an upgraded Volkswagen Transporter 6.1 for less.

Your Volkswagen Transporter 6.1 Startline can now feature rear parking sensors, climatic air-conditioning and an alarm for as little as **£1,070** +VAT. This pack provides you and your business with savings on some of our most popular and valuable features, so your business can stay ahead of the curve without breaking the bank. Available on Startline for both panel van and kombi crew van models.

Customised

Transporter 6.1

chassis cab and

dropside



Finance

options

Working with you **Assistance** 

Design

4MOTION Optional equipment

Business Paint & Pack upholstery Infotainment & connectivity

Wheels

Technical Price list information

Finance, insurance, servicing &

warranties





### **Options** – panel van and kombi crew van (continued)

				Startline		Highline
Body and chassis (continued)	PR Code		Basic exc. VAT	Total RRP inc. VAT	Basic exc. VAT	Total RRP inc. VAT
Mounting rails on the roof (preparation for removable roof rack).	354	PV/K	£125.00	£150.00	£125.00	£150.00
Mudflaps.	6N2	PV/K	£145.00	£174.00	£145.00	£174.00
Rear wing doors with heated windows.	ZH1	К	£195.00	£234.00	£195.00	£234.00
To line to with the standard	3RB	PV	0	0	0	0
Tailgate without window.	ZH6	К	0	0	0	0
	3RH	PV	£60.00	£72.00	£60.00	£72.00
Tailgate without window, power latching.	ZH5	К	£65.00	£78.00	£65.00	£78.00
	ZH7	PV	0	0	0	0
Tailgate with heated rear window.	ZH7	К	•	•	•	•
Tailgate with window, electric.	ZEH	К	£615.00	£738.00	£615.00	£738.00
Tailgate with window, power latching. On panel van models, only in combination with rubber floor covering in load	201	PV	-	-	£145.00	£174.00
compartment ZU2.	3RJ	К	£145.00	£174.00	£145.00	£174.00
Tow bar preparation (including trailer stabilisation).	1D7	PV/K	£230.00	£276.00	£230.00	£276.00
Tow bar removable/lockable (including trailer stabilisation). Only in combination with reinforced rear suspension 2MK or reinforced rear suspension and shock absorption 1BJ at no additional costs on T28 and T30 models.	1D2	PV/K	£665.00	£798.00	£665.00	£798.00
Without model designation badge with badge for engine designation.	ONA	PV/K	0	0	0	0

#### Cargo area

Bulkhead, full with fixed window.	ZZ3	PV	£130.00	£156.00	£130.00	£156.00
Rubber floor covering in load compartment with rear loading edge protection and step illumination.	ZU2	PV	£205.00	£246.00	£205.00	£246.00

#### • Standard – Not available O At no extra cost

Where additional equipment is required by chosen options, this will be at additional cost. See the relevant option for recommended pricing or consult your local authorised Van Centre.

#### PV Panel van K kombi crew van

Working with you	Design	Assistance systems	Choose your van	Transporter 6.1 chassis cab and dropside	4MOTION	Optional equipment	Business Pack	Paint & upholstery	Wheels	Infotainment & connectivity	information	Price list	Finance options	Finance, insurance, servicing & warranties	Accessories
												•••••		warranties	





### **Options** – panel van and kombi crew van (continued)

				Startline		Highline
Heating and ventilation	PR Code		Basic exc. VAT	Total RRP inc. VAT	Basic exc. VAT	Total RRP inc. VAT
	KH6	PV	£1,220.00	£1,464.00	•	•
Electronically controlled air conditioning system. See Business Pack offer.	W50	К	£1,220.00	£1,464.00	•	•
Electronically controlled front air conditioning system and second heating system in passenger compartment.	KC2	PV/K	£1,470.00	£1,764.00	£275.00	£330.00
<b>Programmable parking heater (air) with radio remote control, auxiliary heater (coolant) and second battery.</b> Only in combination with a single front passenger seat 3TH and basic CFCU with terminal block.	PW5	PV/K	£2,735.00	£3,282.00	£2,735.00	£3,282.00
Safety and security						
Anti-theft alarm system with interior monitoring in cab, back-up horn and tow-away protection. See Business Pack offer.	Z4G	PV/K	£290.00	£348.00	•	•
First aid kit with warning triangle and safety vest.	1T9	PV/K	£55.00	£66.00	£55.00	£66.00
Four remote control folding keys. Two additional remote folding keys. Only for vehicles without a bulkhead.	8QM	PV/K	£105.00	£126.00	£105.00	£126.00

• Standard – Not available O At no extra cost

Where additional equipment is required by chosen options, this will be at additional cost. See the relevant option for recommended pricing or consult your local authorised Van Centre.

PV Panel van K kombi crew van

Volkswagen Commercial Vehicles may change RRPs at any time (this includes where there are government changes in regulation and/or legislation). There may be a delay to any RRP displaying correctly on our materials. Always obtain prices from your chosen authorised Van Centre.

### **Upgrade your Transporter 6.1 with the discounted Business Pack.** Now you can drive away in an upgraded Volkswagen Transporter 6.1 for less.

Transporter 6.1

chassis cab and

dropside

Your Volkswagen Transporter 6.1 Startline can now feature rear parking sensors, climatic air-conditioning and an alarm for as little as **£1,070** +VAT. This pack provides you and your business with savings on some of our most popular and valuable features, so your business can stay ahead of the curve without breaking the bank. Available on Startline for both panel van and kombi crew van models.

Customised



Finance

options

Working with you

**Assistance** 

Design

4MOTION Optional equipment

Business Paint & Pack upholstery Wheels

Infotainment

& connectivity information

Technical Price list

. . . . . .

Finance, Accessories insurance, servicing &

warranties





### **Options** – panel van and kombi crew van (continued)

				Startline		Highline
Windows	PR Code		Basic exc. VAT	Total RRP inc. VAT	Basic exc. VAT	Total RRP inc. VAT
Rear heated window with window wiper and washer system. Only in combination with a tailgate.	4HS	PV	£150.00	£180.00	£150.00	£180.00
Window in front and closed side panel in rear, in passenger/load compartment on driver's side. Removes sliding function.	4JT	К	0	0	0	0
Window in front and closed side panel in rear, in passenger/load compartment on passenger's side. Removes sliding function.	4FT	К	0	0	0	0
Converter options						
Additional 12V socket in dashboard.	EU1	PV/K	£55.00	£66.00	•	•
Basic CFCU with terminal block.	IS2	PV/K	£430.00	£516.00	£430.00	£516.00
Basic CFCU with terminal block, bodybuilder configuration and telematics preparation.	IS3	PV/K	£670.00	£804.00	£670.00	£804.00
CFCU Preparation.	IP4	PV/K	£115.00	£138.00	£115.00	£138.00
Console on dashboard with 1 DIN slot and positions for additional switches. In lieu of standard tray.	5FD	PV/K	£70.00	£84.00	£70.00	£84.00
Second battery (68 Ah, AGM) with cut-off relay.	8FB	PV/K	£255.00	£306.00	£255.00	£306.00
Second battery (68 Ah, AGM) with cut-off relay and battery monitoring. Only in combination with basic CFCU with terminal block IS2 at additional cost.	8FL	PV/K	£295.00	£354.00	£295.00	£354.00
Second battery (75 Ah, AGM) with cut-off relay and battery monitoring. Only in combination with single front passenger seat 3TH and basic CFCU with terminal block.	8FE	PV/K	£315.00	£378.00	£315.00	£378.00
Smart digital tachograph. Only in combination with console on dashboard 5FD at an additional cost.	9NI	PV/K	£680.00	£816.00	£680.00	£816.00
Uprated starter battery (92 Ah, AGM) and increased alternator capacity.	NY4	PV/K	£225.00	£270.00	£225.00	£270.00
Window van Pack. Includes climatic air conditioning, illuminated glovebox, removal of 3-seat bench in 2nd row, windows in 3rd row (in lieu of solid panels), M1 registration.	P40	К	£580.00	£696.00	-£630.00	-£756.00
Without bulkhead. Only in combination with swivel seats at an additional cost, and without load lashing rings 6B0 or lashing rings 6B1 at no additional cost.	PUK	PV	0	0	0	0

• Standard – Not available O At no extra cost

Where additional equipment is required by chosen options, this will be at additional cost. See the relevant option for recommended pricing or consult your local authorised Van Centre.

#### PV Panel van K kombi crew van

Working with you	Design	Assistance systems	Choose your van		Transporter 6.1 chassis cab and dropside		4MOTION	Optional equipment	Business Pack	Paint & upholstery	Wheels	Infotainment & connectivity			Finance options	Finance, insurance, servicing & warranties	Accessories
---------------------	--------	-----------------------	--------------------	--	--	--	---------	-----------------------	------------------	-----------------------	--------	--------------------------------	--	--	--------------------	---	-------------





### **Options** – chassis cab and dropside

		(	hassis cab		Dropside
Paint	PR Code	Basic exc. VAT	Total RRP inc. VAT	Basic exc. VAT	Total RRP inc. VAT
Solid. Bright Orange (E3E3), Candy White (B4B4), Cherry Red (4B4B), Ascot Grey (6U6U), Pure Grey (J2J2).	As shown	0	0	0	0
<b>Metallic.</b> Bay Leaf Green (C4C4), Fortana Red (I9I9), Indium Grey (X3X3), Mojave Beige (1B1B), Starlight Blue (3S3S), Copper Bronze (5A5A), Ravenna Blue (5Z5Z), Reflex Silver (8E8E).	As shown	£660.00	£792.00	£660.00	£792.00
Pearl effect. Deep Black (2T2T).	As shown	£660.00	£792.00	£660.00	£792.00

#### Upholstery

<b>Seat trim covers in Titanium Black 'Double Grid' cloth.</b> Dashboard upper in Titanium Black, dashboard lower in Palladium, floor covering in Titanium Black.	NOA/PX	•	•	•	•
<b>Seat trim covers in Palladium 'Robusta' cloth.</b> Dashboard upper in Titanium Black, dashboard lower in Palladium, floor covering in Titanium Black.	NOR/GN	£135.00	£162.00	£135.00	£162.00
<b>Seat trim covers in Palladium 'Leatherette Mesh'.</b> Dashboard upper in Titanium Black, dashboard lower in Palladium, floor covering in Titanium Black.	N2Q/GN	£70.00	£84.00	£70.00	£84.00

• Standard – Not available O At no extra cost

Where additional equipment is required by chosen options, this will be at additional cost. See the relevant option for recommended pricing or consult your local authorised Van Centre.

Working with you	Design	Assistance systems	Choose your van	Transporter 6.1 panel van and kombi van	Transporter 6.1 chassis cab and dropside	4MOTION	Optional equipment	Business Pack	Paint & upholstery	Wheels	Infotainment & connectivity	information	Price list	Finance options	Finance, insurance, servicing & warranties	Accessories





## **Options** – chassis cab and dropside (continued)

		(	hassis cab		Dropside	
Seating	PR Code	Basic exc. VAT	Total RRP inc. VAT	Basic exc. VAT	Total RRP inc. VAT	
Armrest for driver's seat.	4\$3	•	•	•	•	
Armrests, height adjustment and lumbar support. Only in combination with single front passenger seat 3TH at additional cost.	ZS6	0	0	0	0	
Dual passenger seat in cab.	ЗТЈ	•	•	•	•	
Dual passenger seat in cab with integrated storage compartment. Not in combination with heated driver and front passenger seats 4A3.	3TS	£115.00	£138.00	£115.00	£138.00	
Heated driver and front passenger seats. Only in combination with electronically controlled air conditioning system KH6 at additional cost.	4A3	£325.00	£390.00	£325.00	£390.00	
Single front passenger seat. Only in combination with armrests, height adjustment and lumbar support ZS6 at no additional cost.	3TH	£170.00	£204.00	£170.00	£204.00	
Swivel seats. Driver and front passenger seat with armrests, not height-adjustable.	ZS7	£295.00	£354.00	£295.00	£354.00	

#### Wheels and tyres

16" wheel trims.	1NC	-	-	•	•
<b>16" Clayton alloy wheels.</b> 6.5J x 16. Four alloys.	Z3E	-	-	£725.00	£870.00
All-weather tyres 215/65 R16 106/104T. Please contact your local authorised Van Centre for availability on specific models.	Q31	-	-	£145.00	£174.00
All-weather tyres 215/60 R17 109/107T. Please contact your local authorised Van Centre for availability on specific models.	Q33	•	•	-	-
Low rolling resistance tyres 205/65 R16 C107/105T. Please contact your local authorised Van Centre for availability on specific models.	Q30	-	-	•	•

• Standard – Not available O At no extra cost

Where additional equipment is required by chosen options, this will be at additional cost. See the relevant option for recommended pricing or consult your local authorised Van Centre.

Working with you	Design	Assistance systems	Choose your van	Transporter 6.1 panel van and kombi van	Transporter 6.1 chassis cab and dropside	4MOTION	Optional equipment	Business Pack	Paint & upholstery	Wheels	Infotainment & connectivity	Price list	Finance, insurance, servicing & warranties	Accessories





### **Options** – chassis cab and dropside (continued)

		C	hassis cab	Dropsid		
Comfort and convenience	PR Code	Basic exc. VAT	Total RRP inc. VAT	Basic exc. VAT	Total RRP inc. VAT	
Front fog lights with cornering function.	8WH	£370.00	£444.00	£370.00	£444.00	
High Beam Assist. Only in combination with Lights & Vision Package Z4A at additional cost.	8G1	£145.00	£174.00	£145.00	£174.00	
Rubber floor covering in cab.	5AC	•	•	•	•	
Tyre pressure loss indicator.	7K1	£65.00	£78.00	£65.00	£78.00	
Washer fluid level indicator and heated washer nozzles.	8W4	£55.00	£66.00	£55.00	£66.00	

#### **Driver assistance**

Adaptive Cruise Control (ACC).	PAC	£365.00	£438.00	£365.00	£438.00
Cruise control including speed limiter.	8T6	•	•	•	•
Forward collision warning. Including autonomous emergency braking, without Adaptive Cruise Control (ACC).	6K2	•	•	•	•
Multi-function display plus and Driver Alert System.	ZEO	£350.00	£420.00	£350.00	£420.00

#### Packages

<b>Comfort Package.</b> Includes an additional 12V socket in the dashboard, one waste bin, additional sound deadening and noise suppression measures, grab handles on A-pillar, folding grab handles on roof and sun visors with mirrors.	ZA9	£265.00	£318.00	£265.00	£318.00
Lights & Vision Package. Includes automatic headlights with separate daytime running lights, Leaving Home feature and manual Coming Home feature, break-away auto-dimming rear-view interior mirror and windscreen wiper with intermittent control with rain sensor.	Z4A	£270.00	£324.00	£270.00	£324.00
Smokers Package.	9JC	£75.00	£90.00	£75.00	£90.00

• Standard – Not available O At no extra cost

Where additional equipment is required by chosen options, this will be at additional cost. See the relevant option for recommended pricing or consult your local authorised Van Centre.

Working with you	Design	Assistance systems	Choose your van		Transporter 6.1 chassis cab and dropside	4MOTION	Optional equipment	Business Pack	Paint & upholstery	Wheels	Infotainment & connectivity	Technical information	Price list	Finance options	Finance, insurance, servicing &	Accessories
				Kombrivan	aropsiac								•••••		warranties	





### **Options** – chassis cab and dropside (continued)

		(	Chassis cab		Dropside
Body and chassis	PR Code	Basic exc. VAT	Total RRP inc. VAT	Basic exc. VAT	Total RRP inc. VAT
Fuel tank – 80 litre volume.	OF5	£75.00	£90.00	£75.00	£90.00
Low loader dropside body. Compared to the standard dropside, the low loader is approx. 135mm lower. Ideal for loading heavier cargo.	ZP2	-	-	£155.00	£186.00
Mudflaps.	6N2	-	-	£145.00	£174.00
Reinforced anti-roll bars, front and rear. Improves side tilt, roll stability, cross wind sensitivity and directional stability. Ideal for conversions with higher centres of gravity.	2MF	-	-	£235.00	£282.00
Retaining cables for tailgate. Can be used to keep the rear dropside in a horizontal position in order to extend the loading surface. Max load 150kg.	5T1	-	-	£230.00	£276.00
Shock absorbers, uprated. Stiffer shock absorbers, improve handling on poor terrain e.g. gravel.	2ML	-	-	£230.00	£276.00
Side drive under-protection. Strong tubular steel frame fixed underneath the dropside to reduce the risk of another road user slipping under the vehicle.	0S4	-	-	£155.00	£186.00
Tow bar preparation (including trailer stabilisation).	1D7	£230.00	£276.00	£230.00	£276.00
Towbar – fixed.	1D1	£540.00	£648.00	£540.00	£648.00
Two additional lashing rings for load restraint system.	6B4	-	-	£35.00	£42.00
Without model designation badge with badge for engine designation.	ONA	0	0	0	0

#### Safety and security

Airbags – driver's and front passenger's side and curtain.	4X3	£450.00	£540.00	£450.00	£540.00
Anti-theft alarm system – with interior monitoring, back-up horn and tow-away protection.	7AQ	£290.00	£348.00	£290.00	£348.00
First aid kit with warning triangle and safety vest.	1T9	£55.00	£66.00	£55.00	£66.00
Two remote control folding keys.	8QJ	•	•	•	•

• Standard – Not available O At no extra cost

Where additional equipment is required by chosen options, this will be at additional cost. See the relevant option for recommended pricing or consult your local authorised Van Centre.

Working with you	Design	Assistance systems	Choose your van		Transporter 6.1 chassis cab and	4MOTION	Optional equipment	Business Pack	Paint & upholstery	Wheels	Infotainment & connectivity	Price list	Finance options	Finance, insurance,	Accessories
				kombi van	dropside							••••		servicing &	
												•••••		warranties	
												• • • • • • •			





### **Options** – chassis cab and dropside (continued)

		C	Chassis cab					
Windows	PR Code	Basic exc. VAT	Total RRP inc. VAT	Basic exc. VAT	Total RRP inc. VAT			
Heated rear window.	4HH	£30.00	£36.00	£30.00	£36.00			
Laminated windshield, heated. Only in combination with Lights & Vision Package Z4A at an additional cost.	4GR	£430.00	£516.00	£430.00	£516.00			

#### **Converter options**

Additional 12V socket in dashboard.	EU1	£55.00	£66.00	£55.00	£66.00
Basic CFCU with terminal block.	IS2	£430.00	£516.00	£430.00	£516.00
CFCU Preparation.	IP4	£115.00	£138.00	£115.00	£138.00
Console on dashboard with 1 DIN slot and positions for additional switches. In lieu of standard tray.	5FD	£70.00	£84.00	£70.00	£84.00
<b>DPF regeneration switch.</b> Only in combination with basic CFCU with terminal block IS2 at an additional cost.	9HC	£470.00	£564.00	£470.00	£564.00
Second battery (68 Ah, AGM) with cut-off relay.	8FB	£255.00	£306.00	£255.00	£306.00
Second battery (68 Ah, AGM) with cut-off relay and battery monitoring. Only in combination with basic CFCU with terminal block IS2 at additional cost.	8FL	£295.00	£354.00	£295.00	£354.00
Uprated starter battery (92 Ah, AGM) and increased alternator capacity. Only in combination with electronically controlled air conditioning system KH6 at additional cost.	NY4	£225.00	£270.00	£225.00	£270.00

#### Heating and ventilation

Electronically controlled air conditioning system.	KH6	£1,220.00	£1,464.00	£1,220.00	£1,464.00
<b>Programmable parking heater (air) with radio remote control, auxiliary heater (coolant) and second battery.</b> Only in combination with basic CFCU with terminal block IS2 at additional cost.	PW5	£2,735.00	£3,282.00	£2,735.00	£3,282.00

#### • Standard – Not available O At no extra cost

Where additional equipment is required by chosen options, this will be at additional cost. See the relevant option for recommended pricing or consult your local authorised Van Centre.

	Working with you	Design	Assistance systems	Choose your van		Transporter 6.1 chassis cab and dropside		4MOTION	Optional equipment	Business Pack	Paint & upholstery	Wheels	Infotainment & connectivity	Technical information	Price list	Finance options	Finance, insurance, servicing & warranties	Accessories
--	---------------------	--------	-----------------------	--------------------	--	--	--	---------	-----------------------	------------------	-----------------------	--------	--------------------------------	--------------------------	------------	--------------------	---	-------------

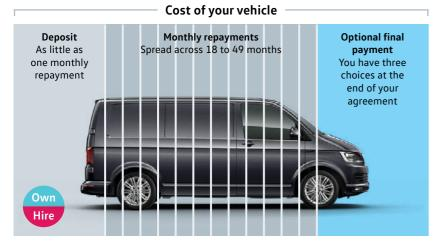
< > =

## Finance made simple

## As dedicated to finance as we are to your new Transporter 6.1

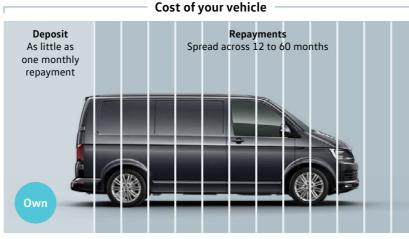
Learn more about our range of finance products to find a finance package that suits your budget.

Alternatively, 'Click on' the Offers & Finance button above to find out more about our latest offers to help your business thrive.



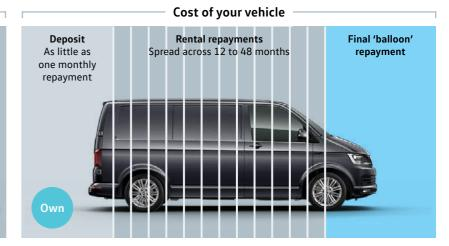
#### **Solutions Personal Contract Plan**

Not sure if you want to own or hire? Make the decision later. Pay monthly payments for the length of your agreement. At the end you can decide to keep (once all payments have been made), upgrade or return the vehicle.



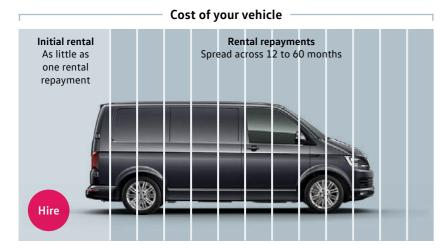
#### Hire Purchase

Make all the regular monthly payments. At the end the vehicles is yours.



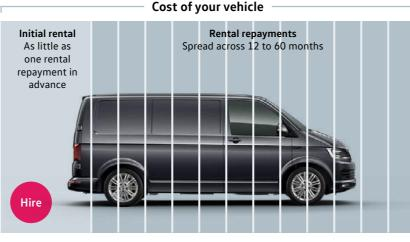
#### Lease Purchase

Make lower monthly payments by deferring an amount until the end. Once paid the vehicle is yours.



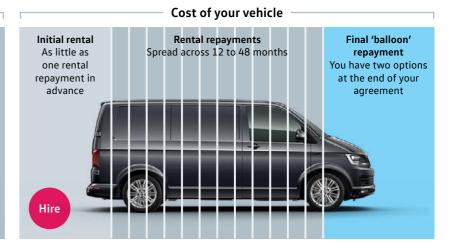
#### **Contract Hire**

Pay fixed monthly rentals to hire the vehicle. Look after it so at the end you can return it hassle free.



#### Finance Lease (full pay out)

Pay monthly rentals to hire the vehicle. At the end you have two options. Sell the vehicle and receive a percentage of the sale proceeds. Or retain the use of your vehicle by paying a reduced annual rental.



#### Finance Lease (balloon repayment)

Pay monthly rentals to hire the vehicle. At the end you have two options. Sell the vehicle to settle the outstanding amount and receive any excess sale proceeds. Or pay the 'balloon' payment and retain the use of your vehicle by paying a reduced annual rental.

Finance subject to status. Available to 18s and over in the UK only. Terms and Conditions apply. Volkswagen Commercial Vehicle Financial Services.

										-				
Working with you	Design	Assistance systems	Choose your van	Transporter 6.1 chassis cab and dropside	4MOTION	Optional equipment	Business Pack	Paint & upholstery	Wheels	Infotainment & connectivity	Technical information	Finance options	Finance, insurance, servicing & warranties	Accessories





### Finance, insurance, servicing and warranties

#### Finance and insurance.<sup>1</sup>

When it comes to paying for your van, we've got options including Contract Hire and Finance Lease, or Hire Purchase. We can also offer you competitive insurance with lots of features and benefits as standard.

#### A choice of packages.<sup>2</sup>

Whether you prefer to lease your vehicles, with none of the concerns of ownership and the freedom to change models easily, or purchase outright to own the vehicle that's perfect for your business, we're here to help you consider your options.

You can go flexible, by choosing a payment plan that suits your finances, with options to reduce your monthly costs and your repayment period. Or choose a fixed monthly price that allows you to budget confidently for the longer term.

You can even include your road tax and servicing costs to arrive at one simple, all-inclusive payment. For more information, pick up a finance brochure, or ask at your Van Centre.

#### Volkswagen Commercial Vehicle Van Insurance.<sup>3</sup>

#### Complimentary Drive Away Insurance

Every new and used Volkswagen Commercial Vehicle comes with five days' complimentary Drive Away Insurance, so you can enjoy your new vehicle from day one. We will also provide you with a quote, giving you the option to purchase annual cover, so you can enjoy the same peace-of-mind for a further twelve months. Please speak to your local Volkswagen Van Centre for further details.

Subject to eliaibility. Five days' Drive Away Insurance cannot be used in conjunction with any other insurance offer.

#### Annual Insurance

Comprehensive van insurance, designed specifically for Volkswagen Commercial Vehicles. to offer you maximum convenience with minimum hassle - just as you'd expect.

If you take out a new Volkswagen Commercial Vehicle Van Insurance policy you will receive the following benefits at no additional cost:

- All repairs are carried out by Volkswagen Commercial Vehicles' Trained Technicians in Volkswagen Commercial Vehicles' Authorised Repairers
- Genuine parts and accessories (excludes windscreen claims)
- Courtesy van while yours is being repaired
- Cover for the full cost of repairs to chips or other small damage to your windscreen
- Up to 90 days' foreign travel cover, when using your van abroad
- Up to £250 cover for personal belongings that are lost or damaged following an accident, fire or theft

For more information or to get a quote, call us on: 0345 877 6355

We're available Monday to Friday 9am-6pm.

Alternatively, visit: www.insurewithvwcv.co.uk

#### Volkswagen Commercial Vehicle GAP Insurance.<sup>4</sup>

If your Volkswagen Commercial Vehicle is written off, your motor insurer will usually settle your claim based on the current market value of your vehicle. This could be substantially less than the original value of your vehicle.

Volkswagen Commercial Vehicle GAP (also known as 'Guaranteed Asset Protection') Insurance helps to bridge the payment gap to get you back in a new Volkswagen Commercial Vehicle. Whether you purchase, finance, lease or hire your vehicle, Volkswagen Commercial Vehicle GAP Insurance is available and can be arranged up to 60 days after you have collected your new or used vehicle.

For more information about Volkswagen Commercial Vehicle GAP Insurance, visit: www.insurewithvwcv.co.uk/gap-insurance

Assistance

systems

#### Servicing and support.

We're here to keep your business moving, with our range of three award-winning<sup>5</sup> servicing and maintenance options, as well as free Roadside Assistance. Some exclusions apply. For more detail, please visit: www.volkswagen-vans.co.uk/aftersales

#### Fixed cost maintenance

This option is available for vehicles that are less than twelve months old and have covered less than 10,000 miles. It makes budgeting easier by splitting the cost of servicing into fixed monthly payments - whether you want Service only; Service and Maintenance; or Service, Maintenance and Tyres.

#### Fixed price servicing.<sup>6</sup>

If you can pay for more than one service upfront, we'll help by reducing your costs. Buy two upfront and you'll receive one interim and one full service at a discounted rate. Buy four and you'll receive two interim and two full services, with your next MOT also included. You can also spread the cost with monthly payments, helping you budget7.

#### Pay on demand

If you're looking for freedom and flexibility with your servicing, it's good to know we're ready when you are. So with our third option, you can choose to pay for your services as and when you need them, with our National Service Pricing. Ask your Van Centre for an up-to-date pricing guide.

#### **Roadside Assistance.**

We understand the need to keep you mobile. That's why all new vans come with three-year, unlimited mileage roadside cover. Should the unexpected happen, one call gets you straight through to a team trained to help you through any breakdown or accident. Supporting you every day will be a team of vehicle technicians, fully-trained by Volkswagen and carrying the latest diagnostic equipment, specialist tools and parts.

#### Assistance benefits include:

- Assistance at home, by the roadside or place of work.
- Recovery to your preferred location.
- Onward travel, for you and your cargo.
- Cover 24 hours a day, 365 days a year.
- Free cover for three years (on new vehicles).
- Unlimited mileage.
- European cover.
- Option to extend cover beyond three years.

#### Warranties.

Customised

dropside

You can count on us long after you purchase your Transporter, thanks to its comprehensive three-year, 100,000 mile warranty. You choose Volkswagen because your business depends on it, year in, year out. While your Transporter is under warranty, we'll fix any defect in manufacture or workmanship free of charge, even if you purchase and service the vehicle at different Van Centres. Some exclusions apply and the vehicle must be cared for using the quidance in your owner's manual.

For more detail, please visit: www.volkswagen-vans.co.uk/aftersales.

Ontional

equipment

#### Extended warranty.

You can also extend your warranty beyond the three-year, 100,000 mile period, choosing either Comprehensive or Major Component cover, as a one-off or monthly payment.

For more detail of cover levels, along with terms and conditions, please visit: www.volkswagencvwarranty.co.uk where you'll also be able to obtain a quote and purchase an extended warranty.

#### Paint and body warranty.

Your Transporter's exterior paintwork is covered against manufacturing defects for a period of three years, while its body sections and panels are covered against rusting through from the inside for twelve years. Some exclusions apply and the vehicle must be cared for using the guidance in your owner's manual.

#### The Van Centre network.

Our dedicated Van Centre network is at the core of everything we do and is always there to help. As a separate brand within the Volkswagen Group, it makes sense to make use of your nearest Van Centre - it's full of experts who understand your vehicle better than anyone else and can help you to get the most out of it.

Over 65 Van Centres and 30 Authorised Repairers, means you're only around 45 minutes on average from our door.

1 Volkswagen Commercial Vehicles Insurance and Volkswagen Commercial Vehicle Financial Services are trading names of Volkswagen Financial Services (UK) Limited, Brunswick Court, Yeomans Drive, Blakelands, Milton Keynes MK14 5LR, which is authorised and regulated by the Financial Conduct Authority (FCA). Registered in England and Wales number: 2835230. Volkswagen Financial Services (UK) Limited financial services register number is 311988 2 An offer of finance depends on certain conditions. Finance subject to status. Available to 18s and over. Terms and

- conditions apply. Volkswagen Commercial Vehicle Financial Services. 3 Volkswagen Commercial Vehicle Insurance is arranged by U K Insurance Business Solutions Limited and is underwritten by U K Insurance Limited. Calls may be recorded. Volkswagen Commercial Vehicle Financial Services is a trading name of Volkswagen Financial Services (UK) Limited ('VWFS UK'). Registered office: Brunswick Court, Yeomans Drive, Blakelands, Milton Keynes MK14 5LR. Volkswagen Insurance Service (Great Britain) Limited is an appointed representative of VWFS UK. VWFS UK is authorised and regulated by the Financial Conduct Authority. VWFS UK and U K Insurance Limited are not part of the same corporate group
- 4 Volkswagen Commercial Vehicle GAP Insurance is administered by Abraxas Insurance Administration Services and underwritten by MAPFRE Asistencia Compañia Internacional de Seguros y Reaseguros, S.A. ('MAPFRE'). VWFS UK is not part of the same corporate group as MAPFRE and Abraxas Insurance Administration Services Limited. 5 Business Vans Awards 2014 and 2015: Best Service Package for Van Owners.

6 Class 4 MOT only. This option is available to all new and used vehicles up to seven years old with no mileage restrictions. 7 Pay monthly option eligible on vehicles with under 200,000 miles at point of activation.

VV	or	kin	g
wi	ith	vo	u

Design

4MOTION

Rusiness Paint & Pack

upholstery

Wheels

Infotainment

& connectivity

Technical

information

Price list Finance options

Finance, insurance servicing & warranties



Working with you	Design	Assistance systems	Choose your van	Transporter 6.1 panel van and kombi van	Transporter 6.1 chassis cab and dropside		4MOTION	Optional equipment	Business Pack	Paint & upholstery	Wheels	Infotainment & connectivity	Technical information
---------------------	--------	-----------------------	--------------------	---	--	--	---------	-----------------------	------------------	-----------------------	--------	--------------------------------	-----------------------

Add extra style, protection and practicality to your van, while still keeping it 100% Volkswagen.

Accessories allow you to go beyond options and truly customise your van. You might want extra capacity with roof attachments or a tow bar, add cab technology or even convert a work van into a weekend leisure vehicle.

#### Keep it 100% Volkswagen.

There are big advantages to purchasing approved accessories from us. They have all been designed with your Volkswagen in mind, so they're a perfect match for fit and style. They're built to be rugged, reliable and long-lasting.

Most accessories include a two-year warranty, but the great news is that if you order and fit them when you purchase a new van, we may be able to extend that to three years to match your vehicle's warranty. Ask your Van Centre for more detail.

### Want to discover more? Pop into your nearest Van Centre or call **0800 717 131.**

Price list

Finance Finance, options insurance, servicing & warranties











# The Transporter 6.1

This brochure supersedes all previous publications. Issue: 14 January 2022 www.volkswagen-vans.co.uk

Please note: Screen technology does not allow exact reproduction of the paint and upholstery colours. Some of the vehicles shown are European specification and may be fitted with optional equipment or accessories that are available at extra cost, or do not reflect current specification. All data and specifications are in accordance with information available at the time of publication and are subject to change without notice. Vehicles not currently in UK stock and customer order vehicles may take a number of weeks for delivery. Certain combinations of vehicle specifications and factory-fitted options are not compatible and therefore all orders received are subject to confirmation. Models, factory fitted-options and paint and upholstery options are subject to availability. Please check details and availability with an authorised Volkswagen Van Centre at the time of ordering.