






# Exterior transformation

More athletic and dynamic than ever, Renault CAPTUR boasts a strong SUV identity. The high ground clearance, the iconic two-tone body and the C-shaped LED signature lighting\* give it an unmistakable presence on the road.

<sup>\*</sup> Standard on Iconic MY21.5 and above





Model shown with 10" TFT Driver Information Display only available with E-TECH PHEV

## Interior revolution

Inside the cabin Renault CAPTUR feels like a car from a class above. It has entered a new dimension of quality and comfort with high-grade materials, improved comfort and greater interior space. The Smart Cockpit angled towards the driver offers a unique driving position. The flying console coupled with the e-shifter\* brings a futuristic touch to the cabin.





Flying console with e-shifter - standard with E-TECH Plug-in Hybrid and R.S. Line automatic versions

<sup>\*</sup> Flying console with E-Shifter standard with R.S., Line (automatics) and Plug-in Hybrid versions





# Technology made simple

With the new EASY LINK multimedia system, accessing connected services has never been so simple. It's compatible with Android Auto™ and Apple CarPlay™, so you can easily connect your smartphone and get your favourites apps on the 7"\* or 9.3"\*\* touchscreen. Renault CAPTUR comes with 3-year free 4G connectivity allowing automatic maps updates and access to real-time traffic or fuel prices. With the Google Search function you don't need to know the exact address of your destination, simply type the name of the place and the navigation system will find it for you.

Android Auto™ is a trademark of Google Inc.

Apple CarPlay™ is a trademark of Apple Inc.


\* 7" touchscreen on Play (no navigation) and Iconic,
SE Limited & S Edition (with navigation)

\*\* 9.3" touchscreen on R.S. Line and E-TECH Launch Edition



# Always connected with MY Renault

Accessible on your smartphone through the MY Renault App or on a web portal, MY Renault allows you to interact with your vehicle remotely via a range of connected services designed to make your life easier. It will allow you to plan your journeys, locate your vehicle or monitor servicing requirements and schedule an appointment to your chosen Renault dealership.






### Discover MULTI-SENSE

Renault CAPTUR offers a driving experience adaptable to your mood. The MULTI-SENSE\* system allows you to chose between 3 driving modes (My Sense, ECO or Sport) and 8 different colours for the ambient lighting.




<sup>\*</sup> Standard on S EDITION and above



# Make no compromise on practicality

Enjoy a large SUV interior space designed to give you maximum comfort. Make the most of one of the largest boot volume in the category (up to 536L\*). The ingenious sliding rear bench can slide 16cm forwards or backwards, creating either more space for passengers or a larger boot. Need to transport long or bulky items? Make room in the back thanks to the folding bench seat to benefit from a huge 1,275 l of space.








### Renault CAPTUR E-TECH Plug-in Hybrid: electric on demand

Renault CAPTUR E-TECH Plug-in Hybrid is the most efficient, yet most dynamic CAPTUR to date. Combining an efficient 1.6L petrol engine with a 9.8 kWh battery and two electric motors, it delivers 160 hp and allows day-to-day full electric driving; ideal for zero emission commuting. On the occasional long journeys, Renault CAPTUR E-TECH Plug-in will run using both the petrol engine and the electric motors offering unprecedented flexibility. This clever combination is the result of Renault's decade-long expertise in electric vehicles coupled with Formula 1® technology applied to road cars.









### The best of both worlds

Renault CAPTUR E-TECH Plug-in offers all the benefits of CAPTUR and more. Experience a cleaner, more dynamic SUV drive with confident acceleration while lowering your running costs. Charging is also simple: it will take up to 4h15\* at home on mains socket or 3h on a dedicated home wallbox. Alternatively, you can also use one of the thousands of public charge points across the UK.



\*Estimated charging time on a UK 3-pin domestic socket with 230V and 13A.

### Charging the Renault CAPTUR E-TECH Plug-in

Charging every day is important to make the most of Renault CAPTUR E-TECH Plug-in.

Charging method	Usually found at	Charging time <sup>(1)</sup> Empty to full	
3-pin plug <sup>(2)</sup>	Home	4h15 <sup>(1)</sup>	
3.7 kW / 7kW	Home / Work / Public locations (supermarket, street)	3h	
22 kW	Work / Public locations (supermarket, street)	3h	

Renault CAPTUR E-TECH Plug-in can charge at a maximum rate of 3.7 kW.

#### What are the benefits of each charging method?

Charging location	Benefits		
At home	The most convenient way to charge your Renault CAPTUR E-TECH Plug-in is at home overnight so you can enjoy a full battery every morning		
At work	Plug in when you're at work so you can leave fully charged at the end of the day and maximise zero emission driving on your way home		
At public locations	Public charging gives you the opportunity to top up your battery at convenient locations like supermarket or car parks		

#### Not sure to find charge points around you?

Use your EASY LINK navigation or MY Renault APP to find local charge points around your route.




### Charging cables

**3-pin socket cable**<sup>(2)</sup>: this cable comes as standard and can be plugged to a domestic 3-pin socket. Length: 6.5m & maximum current: 10A. Charging time: up to 4h15.

**Type 2 (mode 3):** also coming standard, this is the cable you would need to use if you install a dedicated charger at home. Length: 6m. Charging capacity: 3.7 kW. Charging time: 3h.

### 8 year battery warranty

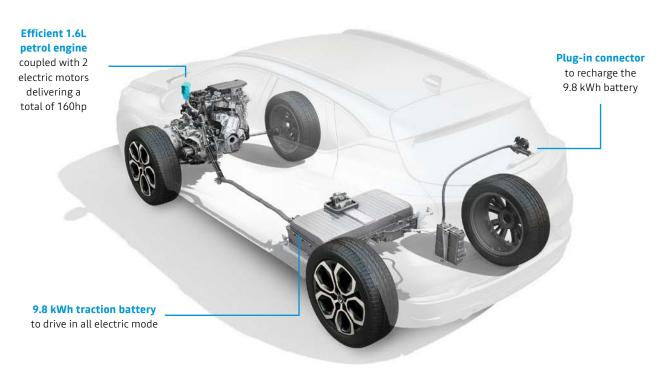


For added reassurance and peace of mind, the traction battery on Renault CAPTUR E-TECH comes with an 8 year/100,000 mile warranty<sup>(3)</sup>, giving you confidence in our technology and on the road.

<sup>(1)</sup> Charging time depends on temperature, battery wear, power delivered by the station and battery charge level. (2) Estimated charging time on a UK 3-pin domestic socket with 230V and 13A. (3) 8 year/100,000 mile traction battery warranty (whichever is reached first). For full Warranty Terms and Conditions please visit www.renault.co.uk/warranty.

### Driving the Renault CAPTUR E-TECH Plug-in





### It drives easily, just like an automatic

# **Starting off** Always in electric mode

Renault CAPTUR E-TECH Plug-in makes no noise when you start it. It uses the main electric motor to start in full electric mode; improving fuel economy, reducing emissions and maximising driving comfort.

# **Electric drive**Zero-emission drive

Use it like an electric car for dayto-day trips to reduce the running costs and enjoy the pleasure of electric drive.

### **Hybrid drive**The best of both worlds

On the occasional long journeys the electric motors and the petrol engine work together to maximise fuel economy. The vehicle will always choose the optimal mode to maximise efficiency.

## Deceleration / braking Energy recovery

Just like on a Formula 1® car, the system will capture energy through regenerative braking to help recharge your battery. This boost increases when you select the B Mode on the gear selector.

## **Reversing**Always in electric mode

Reversing is always in full electric mode to further improve fuel economy and lower exhaust emissions.

### Renault CAPTUR E-TECH Hybrid

Renault CAPTUR E-TECH Hybrid uses a similar hybrid technology to the E-TECH Plug-in Hybrid version. The main difference is the smaller traction battery which doesn't require you to charge it, as it mainly charges through regenerative braking.

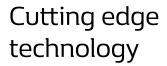
Its two electric motors work together with the petrol engine when you pull away, come to a standstill or when you need extra power in acceleration phases. The result: reduced fuel consumption and improved driving pleasure from the electric power.

Renault CAPTUR E-TECH Hybrid is ideal if you wish to reduce your fuel costs but don't have the possibility to install a charge point at home, or access one at work.






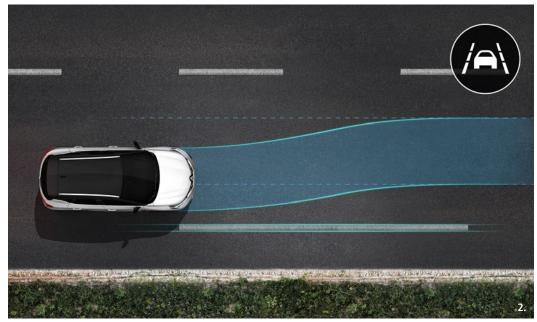


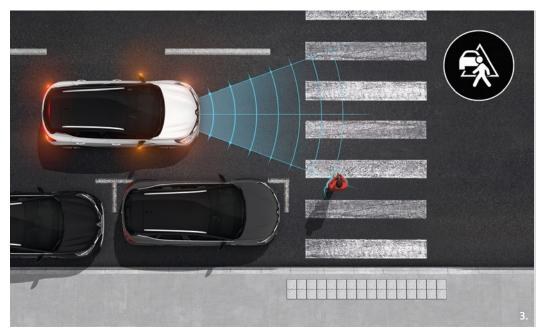


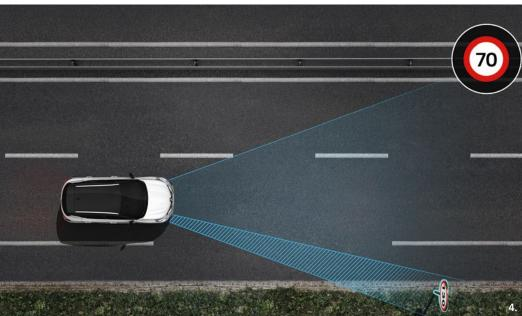
Renault CAPTUR is equipped with the highest level of technology designed to improve safety. It also features technologies from the class above, paving the way to autonomous driving.

- 1. Renault Pure Vision LED headlights. Standard across the range, the Pure Vision full LED headlights provide greater visibility at night. With automatic high-beam\*, Renault CAPTUR will switch to low beam as you enter a built up area or approach another vehicle.
- **2.** Lane Departure Warning and Lane Keeping Assist. Standard across the range, these driver aids alert you and gently correct your trajectory if your vehicle changes lane without signalling.









- **3. Active Emergency Braking System.** Renault CAPTUR watches over you and your surroundings. If there is sharp braking or a pedestrian crossing, Renault CAPTUR warns you and can automatically perform emergency braking.
- **4. Traffic Sign Recognition.** All-New CAPTUR informs you of speed limits thanks to a camera so you are always aware of speed limits.





# Renault CAPTUR, what makes it stand out?

- It's stylish, with a distinctive SUV look and an iconic two-tone paint
- It's comfortable with a large cabin and a high driving position to dominate the roads
- It's practical with one of biggest boot in the class and a sliding rear bench
- It has low running costs, and is available in both Hybrid (HEV) and Plug-in Hybrid (PHEV) versions
- It makes no compromise on safety with a host of features as standard and a 5-star Euro NCAP rating





# Colours



















- (1) Non metallic paint
- (2) Optional metallic paint
- (3) Optional Renault ID metallic paint

Every effort has been made to ensure that the information, descriptions, and images were correct at the time of publication however images may not always reflect the exact version selected. It should be noted that limitations on screen do not permit the subtle paintwork shades on this page to be shown with absolute accuracy.

### **Exterior Customisation**



### A large choice of combinations

Customise your CAPTUR with a choice of 10 body colours and 4 roof colours for a two-tone look.

Body/roof colour*	Diamond Black	Highland Grey	Alabaster White	Desert Orange
Boston Blue				-
Diamond Black				
Oyster Grey			-	
Highland Grey			-	
Arctic White			-	
Desert Orange				
Flame Red		-	-	-
Iron Blue				-
Celadon Blue **				-

<sup>\*</sup> Also available with one-tone. Optional two-tone on Play and Iconic. \*\*Not available with SE Limited.

#### Choose between 4 roof colours



Highland Grey





Alabaster White

Desert Orange

Diamond Black

### PLAY MY21.5 - All the essentials of a modern SUV





17" Nymphea flex wheels



Black and grey cloth upholstery



#### Safety & Driving Assistance

- Anti drill door locks and locking fuel cap
- Central door locking
- Deadlocking
- Driver and passenger front, side, head and curtain airbags
- Driver height adjustable seat belt
- Front and rear no seatbelt warning sound
- Front dash warning indicator in case of heavy braking
- ISOFIX child seat fixing points on rear outermost seats
- RAID (Renault Anti Intruder Device) automatic door locking
- Rear door and window child locking function (front driver door control panel) for rear door
- Remote central locking with Thatcham approved immobiliser (Thatcham category 2)
- Tyre inflation kit
- Tyre pressure warning light

- Front driver window with one touch facility and anti-pinch function
- ABS with EBA (Emergency Brake Assist)
- Active Emergency Braking System (AEBS)
- Traffic Sign Recognition
- Cruise control and speed limiter
- ECO mode function
- ESC (Electronic Stability Control)
- Gear change indicator
- Hill Start Assist
- Trip Computer
- Distance warning alert
- Variable assistance electric power steering
- Automatic headlights
- Rear windscreen wiper
- Electronic parking brake
- Lane Departure Warning
- Lane Keep Assist
- E-Call: automated emergency call
- Rear parking sensors

#### Exterior

- 17" Nymphea flex wheel
- Full LED front and rear headlights with integrated daytime running lights
- Door mirrors body coloured, auto folding, electrically adjustable and heated
- Tinted rear windows
- Black gloss side door protection with chrome insert

#### Interior

- Black soft touch dashboard with black gloss air vent surrounds
- Synthetic leather steering wheel
- · Black and grey cloth upholstery

#### Comfort & Convenience

- Hands-free keycard
- Driver's seat height adjustment
- Front electric windows with one touch function

- Rear electric windows
- Heating system with pollen filter
- Height and reach adjustable steering wheel
- Rear seats 60:40 split and fixed base
- Central console with storage

#### Communication & On-board Technology

- 12V socket
- 4.2" TFT Driver information display
- EASY LINK: 7" touchscreen with Bluetooth, DAB radio, USB ports and compatible with Apple CarPlay™ & Android Auto™

<sup>\*</sup>Vehicle specification, price, technical features and consumption figures may vary for any new factory orders due to new models being launched. Please speak to your local dealer for more information prior to placing an order.

### SE Limited - The stylish one





17" SE Limited diamond cut alloy wheels



SE Limited cloth upholstery with grey stitching



#### Additional equipment to PLAY

#### Safety & Driving Assistance

Traffic Sign Recognition with overspeed alert

#### Exterior

- 17" diamond cut alloy wheels
- Two tone paint with contrasting roof
- Privacy glass
- 'LIMITED' badge on front wing

#### Interior

- Specific cloth upholstery with grey stitching
- 'LIMITED' badge on door sills

#### Communication & On-board Technology

 EASY LINK: 7" touchscreen with Navigation, Bluetooth, DAB radio, USB ports and compatible with Apple CarPlay™ & Android Auto™

### ICONIC MY21.5 - Added comfort and style





17" Bahamas alloy wheels





Black and grey cloth upholstery

#### Additional equipment to PLAY

#### Comfort & Convenience

- Automatic air conditioning with one touch quick demist function and air quality regulator
- Automatic windscreen wipers
- Automatic high beam headlights

#### Exterior

- 17" Bahamas alloy wheels
- Extra-tinted rear windows and tailgate
- Full C-shape LED front signature lighting (daytime running lights)

#### Communication & On-board Technology

 EASY LINK: 7" touchscreen with Navigation, Bluetooth, DAB radio, USB ports and compatible with Apple CarPlay™ & Android Auto™

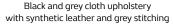
### S EDITION MY21.5 - A premium look with of host a new technologies





18" Pasadena diamond cut alloy wheels







#### Additional equipment to ICONIC

#### **Driving Assistance**

- Font and rear parking sensor with rear-view camera
- Electronic parking brake with auto-hold function
- Auto-dimming rear-view mirror

#### Exterior

- 18" Pasadena diamond cut alloy wheels with grey inserts
- Exterior chrome enhancements

#### Interior

 Black and grey cloth upholstery with synthetic leather and grey stitching

#### Communication & On-board Technology

- MULTI-SENSE: 3 driving modes and 8 ambient lighting
- 7" TFT Driver information display

#### E-TECH Plug-in specific equipments

- Exterior E-TECH badge on B-Pillar and tailgate
- Interior E-TECH badge on central console
- 10" TFT driver information display
- Flying console with e-shifter
- Type 2 (mode 3) charging cable
- 3-pin socket charging cable
- EV button to activate 'PURE' mode (100% electric drive)

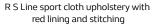
### R.S. Line MY21.5 - A sporty look inspired by the world of motorsport





18" diamond cut 'Le Castellet' alloy wheels







#### Additional equipment to S EDITION

#### Exterior

- 18" diamond cut 'Le Castellet' alloy wheels
- Specific front bumper with F 1<sup>®</sup> blade and honeycomb front grille,
- Grey skid plates front & rear
- Double chromed exhaust tailpipes elements
- R.S. Line badges on front wing and hatch door
- Shark fin antenna

#### Interior

- R S Line sport cloth upholstery with red lining and stitching
- Black interior roof lining
- Perforated leather steering wheel with R.S. Line badge and red grey stitching
- Aluminium "Renault Sport" door sills
- Aluminium pedals
- Red insert on air vents
- Carbon style dashboard
- Frameless rear view mirror
- Flying console with e-shifter gear selector (auto versions only)

#### Communication & On-board Technology

 EASY LINK: 9.3" portrait touchscreen with, Bluetooth, DAB radio, USB ports and compatible with Apple CarPlay™ & Android Auto™

#### E-TECH Plug-in specific equipments

- Exterior E-TECH badge on B-Pillar and tailgate
- Interior E-TECH badge on central console
- 10" TFT driver information display
- Flying console with e-shifter
- Type 2 (mode 3) charging cable
- 3-pin socket charging cable
- EV button to activate 'PURE' mode (100% electric drive)

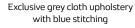
### E-TECH LAUNCH EDITION - An exclusive design to celebrate our first-ever PHEV





18" Pasadena Diamond cut Alloy wheels with grey inserts







#### Additional equipment to S EDITION

#### Exterior

- 18" Pasadena diamond cut alloy wheels with grey inserts
- Exclusive blue and copper exterior touches

#### Interio

- Exclusive grey cloth upholstery with blue stitching
- E-TECH illuminate door sills
- E-TECH floor mats


#### Communication & On-board Technology

 EASY LINK: 9.3" portrait touchscreen with, Bluetooth, DAB radio, USB ports and compatible with Apple CarPlay™ & Android Auto™

#### E-TECH Plug-in specific equipments

- Exterior E-TECH badge on B-Pillar and tailgate
- Interior E-TECH badge on central console
- 10" TFT driver information display
- Flying console with e-shifter
- Type 2 (mode 3) charging cable
- 3-pin socket charging cable
- EV button to activate 'PURE' mode (100% electric drive)

# Upholstery




Grey and black fabric upholstery with stripes(1)



SE Limited cloth upholstery with grey stitching



Black and grey cloth upholstery with synthetic leather and grey stitching  $^{(2)}$ 



R.S. Line sport cloth upholstery with red lining and stitching

(1) Standard on Play and Iconic

<sup>(2)</sup> Standard on S Edition

### Wheels trims



17" Nymphea flex wheels



18" Pasadena diamond cut alloy wheels



17" Bahamas alloy wheels



18" diamond cut 'Le Castellet' alloy wheels



17" SE Limited diamond cut alloy wheels

	17" Nymphea Flex wheels	17" Bahamas alloy wheels	17" SE Limited diamond cut alloy wheels	18" Pasadena diamond cut alloy wheels	18" diamond cut 'Le Castellet' alloy wheels
Play	•	-	-	-	-
SE Limited	-	-	•	-	-
Iconic	-	•	-	-	-
S Edition	-	-	-	•	-
R.S. Line	-	-	-	-	•
E-TECH Launch Edition	-	-	-	•	-

●= Standard (therefore no cost) -= Not available

# Equipment and options\*

SAFETY  Sing identification - from and determined and parenegers  All fight interpretations - from and determined and parenegers  All fight interpretations - from and determined and parenegers  All fight interpretations - from and determined and parenegers  All fight interpretations - from and determined and parenegers  All fight interpretations - from and determined and parenegers  All fight interpretations - from and parenegers  All fight interpretations - from and parenegers  All fight interpretations - from an expected women and durtan airbage.		PLAY	SE LIMITED	ICONIC	S EDITION	E-TECH LAUNCH EDITION	R.S. LINE
Airbag description - Thors and disk drivers and passengers and oil core for and claser places and coloring but cap (antitud lote factors) (both and passenger front, disk head and curtan airbage (brief and passenger front, disk head and curtan airbage front disk head and	SAFETY						
Airbag description - Thors and disk drivers and passengers and oil core for and claser places and coloring but cap (antitud lote factors) (both and passenger front, disk head and curtan airbage (brief and passenger front, disk head and curtan airbage front disk head and	ABS with EBA (Emergency Brake Assist)	•	•	•	•	•	•
And definition to looks and locking feel ace							•
Central disor lacking Direct and passenger front, sold, head and surtain airwaps Direct and passenger front, sold, head and surtain airwaps Orner height adjusted jesser beit Orner lack na seabblet warn into pound Front and read in a seabblet warn into pound Front and pound into pound Front and read in a seabblet warn into pound Front and read in a seabblet warn into pound Front and read in a seabblet warn into pound Front and read in a seabblet warn into pound Front and read in a seabblet warn into pound Front and read in a seabblet warn into pound Front and read in a seabblet warn into pound Front and read in a seabblet warn into pound Front and read in a seabblet warn into pound Front and read in a seabblet warn into pound Front and read in a seabblet warn into pound Front and read in a seabblet warn into pound Front and read in a seabblet warn into pound Front and read in a seabblet warn into pound Front and read in a seabblet warn into pound Front			•			•	•
Dearlier Stein Stein Stein Stein Fred and Curtain airbags			-	-	-	•	-
Dictance waveling alert	Central door locking	•	•	•	•	•	•
Diver and passenger from, sick, head and curtain airbags	Deadlocking	•	•	•	•	•	•
Dirver height adjustable seat bett  Formular dier ans passtellet warning spond  Formular die answeren der der betracht de		•	•	•	•	•	•
Foot and rear not scatabel warning sound in crim of their widney with one touch facility and anti-pinch function in the control devel widney with one touch facility and anti-pinch function in the control of the control of their widney with one touch facility and anti-pinch function in the control of the c		•	•	•	•	•	•
Front driver window with one truth facility and anti-punch function  Sign Child lass afficial pounds or arise graculemost seasing  Rear door and window child picking function (find driver door control panel) for rear door  Rear door and window child picking function (find driver door control panel) for rear door  Rear door and window child picking function (find driver door control panel) for rear door  Space-saver spare wheel  Indiffice spin recognition with overspeed prevention (linked with speed limiter)  Indiffice spin recognition with overspeed prevention (linked with speed limiter)  Indiffice spin recognition with overspeed prevention (linked with speed limiter)  Indiffice spin recognition with overspeed prevention (linked with speed limiter)  Indiffice spin recognition with overspeed prevention (linked with speed limiter)  Indiffice spin recognition with overspeed prevention (linked with speed limiter)  Indiffice spin recognition with overspeed prevention (linked with speed limiter)  Indiffice spin recognition with overspeed prevention (linked with speed limiter)  Indiffice spin recognition with overspeed prevention (linked with speed limiter)  Indiffice spin recognition with overspeed prevention (linked with speed limiter)  Indiffice spin recognition with overspeed prevention (linked with speed limiter)  Indiffice spin recognition with overspeed spin recognition spin re		•	•	•	•	•	•
SOFIC Multi-seaf fringe points on rear outermost, sears		•	•	•	•	•	•
RADD (Remark Anti Intruder Device) automatic doer locking and core randwind with decident protein growth of the control panelly for rear door of without while Joseph unclose (Remarks Automatic Energency assist (E-Call) Protein (Remarks Control with Speed limiter) Protein Indiation in the International Remarks Control with Speed limiter) Protein Indiation in the International Remarks Control with Speed limiter) Protein Indiation in the International Remarks Control with Speed limiter) Protein Indiation in the International Remarks Control with Speed limiter (Remarks Control with Speed limiter) Protein Indiation in the International Remarks Control with Speed limiter (Remarks Control with Speed limiter) Protein Indiation International Remarks Control with Speed limiter (Remarks Control with Speed limiter) Protein Indiation International Remarks Control with Speed International Remarks Control Remarks Control With Speed International Remarks Control Remarks Control With Speed International Remarks Control Remark		•	•	•	•	•	•
Rear door and window child looking function (front driver door control panel) for rear door  Rear door and window child looking function (front driver door control panel) for rear door  Space-saver space wheel  Inffic spin recognition  Infife spin recognition with overspeed prevention (linked with speed limiter)  Infife spin recognition with overspeed prevention (linked with speed limiter)  Infife spin recognition with overspeed prevention (linked with speed limiter)  Infife spin recognition with overspeed prevention (linked with speed limiter)  Infife spin recognition with overspeed prevention (linked with speed limiter)  Infife spin recognition with overspeed prevention (linked with speed limiter)  Infife spin recognition with overspeed prevention (linked with speed limiter)  Infife spin recognition with overspeed prevention (linked with speed limiter)  Infife spin recognition with overspeed prevention (linked with speed limiter)  Infife spin recognition with overspeed prevention (linked with speed limiter)  Infife spin recognition with overspeed prevention (linked with speed limiter)  Infife spin recognition with overspeed prevention (linked with speed limiter)  Infife spin recognition with spin spin recognition with speed limiter)  Infife spin recognition with spin spin recognition with speed limitery  Infife spin recognition with speed limitery  Infife spin recognition with spin spin recognition with speed limitery  Infife spin recognition with spin spin spin recognition with spin spin recognition with spin spin recognition with spin spin recognition with spin spin spin spin spin spin spin spin	ISOFIX child seat fixing points on rear outermost seats	•	•	•	•	•	•
Renaula Automatic Emergency assist [4-Call]		_					
Space-spacer spare wheel  o o o cyperion organicon of the company							
space respects space where where space is a special space of the space of space is a space of		•	•	•		•	
Traffer, Sagin recognition with overspeed prevention (tinked with speed limited)	Space-saver spare wheel	0	0	0		-	- (PHF\/)
Taffic sign recognition with overspeed prevention (linked with speed limiter)	Traffic sign recognition	•	-	-		•	- (I IILV)
Type in the same warning light  DRIVING ASSISTANCE  Active energiency braking system (AEBS)  Active energiency braking system (AEBS)  ECO mode function  ESC (Electronic Stability Control)  Each change indicator  Hill start assist  Lane departure warning  Lane departure			•	•	•		•
Type pressure warning light		•				•	•
Active emergency braking system (AEBS)  Cruse control and speed limiter  ECO mode function  ECO mode functio		_					•
Active emergency braking system (AEBS)  Cruse control and speed limiter  ECO mode function  ECO mode functio							
Cruise control and speed limiter  ESC (Glectronic Stability Control)  ESC (Electronic Stability Control)  ESC (Electronic Stability Control)  ESC (Electronic Stability Control)  Est est each gange indicator  Illi Istart assist  Lane departure warning  Lane keep assist  Lane keep as							
ECO mode function  ECS (Electronic stability Control)  Gear change indicator  I clame departure warning  Lame departure warning  Variable assistance electric power steering  Taffic and Motorway Assistance Pack - Adaptive Cruise Control with Stop & Go and Lane Centering  PARKING ASSISTANCE  Rear parking sensors  Front F era parking sensors  -						-	•
SEC (Electronic Stability Control)		_					•
Gear change indicator  Lane departure warning Lane keep assists  In computer  Variable assistance electric power steering In computer  PARKING ASSISTANCE  Rear parking sensors Rear view camera Parking Fox Premium - 560° camera 6 hands-free parking Park Premium - 560° camera 6 hands-free							•
Hill start assist Lane departure warning Lane keep assist Trip computer Variable assistance electric power steering Variable assistance electric power ste							•
Lane departure warning Lane keep assists In computer Variable assistance electric power steering Traffic and Motorway Assistance Pack - Adaptive Cruise Control with Stop & Go and Lane Centering PARKING ASSISTANCE  Rear parking sensors Rear parking sensors Parking Pack Premium - 360° Camera & hands-free parking Parking Pack Premium - 360° Camera & hands-free parking Parking Pack Premium - 360° Camera & hands-free parking LIGHTING & VISIBILITY  LIGHTING & VISIBILITY  Automatic high / Iow beam Automatic high /							
Lane keep assist Trip computer							•
Trip computer  Variable assistance electric power steering Traffic and Motorway Assistance Pack - Adaptive Cruise Control with Stop & Go and Lane Centering  PARKING ASSISTANCE  Rear parking sensors  Front 6 rear parking sensors  Parking Pack Premium - 360° Camera & hands-free parking Parking Pack Premium - 360° Camera & hands-free parking Parking Pack Premium - 360° Camera & hands-free parking Parking Pack Premium - 360° Camera & hands-free parking  LIGHTING & VISIBILITY  Automatic haddights  Automatic high / low beam Automatic high							
Variable assistance electric power steering 1					-		
Traffic and Motorway Assistance Pack - Adaptive Cruise Control with Stop & Go and Lane Centering  PARKING ASSISTANCE  Rear parking sensors Front & rear parking sensors Front & rear parking sensors Parking Pack Premium - 360° Camera & hands-free parking Pack Pack Premium - 360° Camera & hands-free parking Pack Pack Pack Pack Pack Pack Pack Pack							
Rear parking sensors Front & Ferar parking sensors Rear-view camera Parking Pack Premium - 360° Camera & hands-free parking Parking Back Premium - 360° Camera & hands-free parking Parking Back Premium - 360° Camera & hands-free parking Parking Back Premium - 360° Camera & hands-free parking Parking Back Premium - 360° Camera & hands-free parking Parking Back Premium - 360° Camera & hands-free parking Parking Back Premium - 360° Camera & hands-free parking Parking Back Premium - 360° Camera & hands-free parking Parking Back Premium - 360° Camera & hands-free parking Parking Back Premium - 360° Camera & hands-free parking Parking Back Premium - 360° Camera & hands-free parking Parking Back Premium - 360° Camera & hands-free parking Parking Back Premium - 360° Camera & hands-free parking Parking Back Premium - 360° Camera & hands-free parking Parking Back Premium - 360° Camera & hands-free parking Parking Back Premium - 360° Camera & hands-free parking Parking Back Premium - 360° Camera & hands-free parking Parking Back Premium - 360° Camera & hands-free parking Back Premi	Traffic and Motorway Assistance Pack - Adaptive Cruise Control with Stop & Go and Lane Centering						-
Rear parking sensors Front & Ferar parking sensors Rear-view camera Parking Pack Premium - 360° Camera & hands-free parking Parking Back Premium - 360° Camera & hands-free parking Parking Back Premium - 360° Camera & hands-free parking Parking Back Premium - 360° Camera & hands-free parking Parking Back Premium - 360° Camera & hands-free parking Parking Back Premium - 360° Camera & hands-free parking Parking Back Premium - 360° Camera & hands-free parking Parking Back Premium - 360° Camera & hands-free parking Parking Back Premium - 360° Camera & hands-free parking Parking Back Premium - 360° Camera & hands-free parking Parking Back Premium - 360° Camera & hands-free parking Parking Back Premium - 360° Camera & hands-free parking Parking Back Premium - 360° Camera & hands-free parking Parking Back Premium - 360° Camera & hands-free parking Parking Back Premium - 360° Camera & hands-free parking Parking Back Premium - 360° Camera & hands-free parking Parking Back Premium - 360° Camera & hands-free parking Parking Back Premium - 360° Camera & hands-free parking Back Premi	PARKING ASSISTANCE						
Front & Fear parking sensors  Rear-view camera Parking Pack Premium - 360° Camera & hands-free parking Parking Pack Premium - 360° Camera & hands-free parking Parking Pack Premium - 360° Camera & hands-free parking  Rear-view camera  Automatic high / low beam Automatic windscreen wipers with rain sensors Standard LED front daytime running lights							
Rear-view camera							
Parking Pack Premium - 360° Camera & hands-free parking 0 0							
LIGHTING & VISIBILITY  Automatic headlights Automatic high / low beam Automatic high / low beam Automatic midscreen wipers with rain sensors							<b>-</b>
Automatic headlights  Automatic high / low beam							
Automatic high / low beam Automatic windscreen wipers with rain sensors Standard LED front daytime running lights  C-shaped LED front & rear lighting signature with 3D effect on the rear lights  C-shaped LED front & rear lighting signature with 3D effect on the rear lights  C-shaped LED front & rear lighting signature with 3D effect on the rear lights  C-shaped LED front & rear lighting signature with 3D effect on the rear lights  C-shaped LED front & rear lighting signature with 3D effect on the rear lights  C-shaped LED front & rear lighting signature with 3D effect on the rear lights  C-shaped LED front & rear lighting signature with 3D effect on the rear lights  C-shaped LED front & rear lighting signature with 3D effect on the rear lights  C-shaped LED front & rear lighting signature with 3D effect on the rear lights  C-shaped LED front & rear lighting signature with 3D effect on the rear lights  C-shaped LED front & rear lighting signature with 3D effect on the rear lights  C-shaped LED front & rear lighting signature with 3D effect on the rear lights  C-shaped LED front & rear lighting signature with 3D effect on the rear lights  C-shaped LED front & rear lighting signature with 3D effect on the rear lights  C-shaped LED front & rear lighting signature with 3D effect on the rear lights  C-shaped LED front & rear lighting signature with 3D effect on the rear lights  C-shaped LED front & rear lighting signature with 3D effect on the rear lights  C-shaped LED front & rear lighting signature with 3D effect on the rear lights  C-shaped LED front & rear lighting signature with 3D effect on the rear lights  C-shaped LED front & rear lighting signature with 3D effect on the rear lights  C-shaped LED front & rear lighting signature with 3D effect on the rear lights  C-shaped LED front & rear lighting signature with 3D effect on the rear lights  C-shaped LED front & rear lighting signature with 3D effect on the rear lights  C-shaped LED front & rear lighting signature with 3D effect on the rear lighting signature							
Automatic windscreen wipers with rain sensors		•	•	•	•	•	•
Standard LED front daytime running lights		-	-	•	•	•	•
C-shaped LED front & rear lighting signature with 3D effect on the rear lights  Full LED headlights  EXTERIOR STYLING  To Nymphea flex wheels  17" Nymphea flex wheels  17" diamond cut alloy wheels  108" Le Castellet diamond cut alloy wheels with grey inserts  18" Le Castellet diamond cut alloy wheels  109" Le Castellet diamond cut alloy wheels and cut alloy whe		-	-	•	•	•	•
Full LED rear fog light  EXTERIOR STYLING  17" Nymphea flex wheels 17" Bahamas alloy wheels 17" diamond cut alloy wheels 18" Pasadena diamond cut alloy wheels with grey inserts 18" Le Castellet diamond cut alloy wheels 19					-		-
EXTERIOR STYLING  17" Nymphea flex wheels 17" Bahamas alloy wheels 17" diamond cut alloy wheels 18" Pasadena diamond cut alloy wheels with grey inserts 18" Pasadena diamond cut alloy wheels 10" Logitudinal roof bars 10" Logitu							
EXTERIOR STYLING  17" Nymphea flex wheels 17" Bahamas alloy wheels 17" Bahamas alloy wheels 17" diamond cut alloy wheels 18" Pasadena diamond cut alloy wheels with grey inserts 18" Pasadena diamond cut alloy wheels with grey inserts 18" Le Castellet diamond cut alloy wheels 18" Le							
17" Nymphea flex wheels	LED rear fog light	•	•	•	•	•	•
17" Bahamas alloy wheels	EXTERIOR STYLING						
17" Bahamas alloy wheels		•	_	-	-	<u>-</u>	_
17" diamond cut alloy wheels 18" Pasadena diamond cut alloy wheels with grey inserts 2							-
18" Pasadena diamond cut alloy wheels with grey inserts		-	•		-	<del>-</del>	-
18" Le Castellet diamond cut alloy wheels Longitudinal roof bars Lo	1000	-	-	-	•	•	-
Longitudinal roof bars		-	-	-	_		•
Black side door protection  Black side door protection with chrome insert  Cone-tone paint - Matching roof and body colour  Two-tone paint - Contrasting roof colour  Two-tone paint - Contrasting roof colour  Chrome around front air deflectors, on front wing deco element and window lining  Black side door protection  Cone-tone paint - Contrasting roof colour  Cone-to	Longitudinal roof bars	-		-	•	•	
One-tone paint - Matching roof and body colour  Two-tone paint - Contrasting roof colour  o  Front grille with chrome on upper part  -  Chrome around front air deflectors, on front wing deco element and window lining  -  -  -  -  -  -  -  -  -  -  -  -  -		•	•	•		-	-
Two-tone paint - Contrasting roof colour  Front grille with chrome on upper part			-	-	•	•	•
Two-tone paint - Contrasting roof colour  Front grille with chrome on upper part	One-tone paint - Matching roof and body colour	•	-	•	0	<u>-</u>	0
Front grille with chrome on upper part	Two-tone paint - Contrasting roof colour	0	•	0	•	•	•
					•	•	•
Shark fin antenna					•		-
	Shark fin antenna	-	-	-	-	•	•

	PLAY	SE LIMITED	ICONIC	S EDITION	E-TECH LAUNCH EDITION	R.S. LINE
Front bumper with F1® blade and honeycomb front grille	-	-	-		-	•
Double chromed exhaust tailpipes elements	-	-	-	-	-	•
Grey front & rear skid plates	•	•	•	•	•	•
INTERIOR STYLING						
Aluminium pedals		-	-			
Aluminium "Renault Sport" door sills				<u> </u>	<u> </u>	
Black and grey cloth upholstery	•		•			
Black 'LIMITED' cloth upholstery	-	•		-	-	_
Black and grey cloth upholstery with synthetic leather and grey stitching	-	-	-	•	-	-
R.S. Line sport sythetic leather & cloth upholstery with red lines and red stitching	-	-	-	-	-	•
E-TECH Launch Edition specific grey cloth upholstery with blue stitching	-	-	-	-	•	_
Black interior roof lining						
Black soft touch dashboard	•	•	•	•	•	<del>-</del>
Carbon style soft touch dashboard Tinted rear windows		<u>-</u>	-	-	<u>-</u> -	•
Extra-tinted rear windows and tailgate	<u>-</u>	<u>-</u>	•	•	<del>-</del>	<u>-</u>
Synthetic leather steering wheel	•	•	<del></del>	•	<del>_</del>	
Leather steering wheel	-			<u> </u>	•	
Perforated leather steering wheel with red stitching and R.S. Line badge	-	-	-	-	-	•
Frameless rear-view mirror	-	-	-	-	-	•
Flying console with e-shifter gear selector (auto only)	-	-	-	Standard on PHEV	•	•
COMFORT & CONVENIENCE						
Manual air conditioning	•	•	-	-	-	
Automatic air conditioning with one touch quick demist function and air quality regulator	-	-	•	•	•	•
Rear air vents	•	•	•	•	•	•
Front and rear electric windows	•	•	•	•	•	•
Heating system with pollen filter	•	•	•	•	•	•
Height and reach adjustable steering wheel	•	•	•	•	•	•
Rear seats - 60:40 split and fixed base	•	•	•	•	•	•
Central console with storage  Door mirrors - Electrically adjustable and heated	•	•	•	•	•	
Rear windscreen wiper	•	•	<del>.</del>	•	•	
Electronic parking brake	•	•	•	-		-
Electronic parking brake with auto-hold function	-	-	-	•	•	•
Auto-dimming rear-view mirror	-	-	-	•	•	•
Hands-free keycard - Keyless access & start	•	•	•	•	•	•
Driver's seat height adjustment	•	•	•	•	•	•
Front passenger height adjustable seat	-	<u> </u>	<u> </u>	•	•	•
Sliding rear bench Standard buld front rooflights	•	•	•	•	<u> </u>	•
LED front rooflights		<del>-</del>	<u> </u>	•	<u> </u>	
Ŭ					•	
COMMUNICATION & ON-BOARD TECHNOLOGY  Smartphone integration with Apple CarPlay™ & Android Auto™						
Smartphone integration with Apple CarPlay " & Android Auto" Bluetooth, DAB radio, USB ports	•	•	•	•	•	•
EASY LINK 7" touchscreen	•	<del>-</del>	<u> </u>	<u>•</u>	<u> </u>	
EASY LINK 7" touchscreen with navigation, Google search & traffic information	<u>-</u>	•	•	•		
EASY LINK 9.3 " portrait touchscreen with navigation, Google search & traffic information	-	-	-	-	•	•
MULTI-SENSE: 3 driving modes and 8 ambient lighting			-	•	•	•
4.2" TFT driver information display	•	•	•	-	-	
7" TFT driver information display	<u>-</u>	<u>-</u>	-	•	-	
10" TFT digital driver information display - Standard with E-TECH Plug-in	-	-	-	-	•	-
BOSE® premium Sound System with 8 speakers and 1 sub-woofer	<u>-</u>	-	-	-	0	<u>-</u>
E-TECH PLUG-IN SPECIFIC EQUIPMENT						
3-pin socket charging cable - Length: 6.5m & maximum current: 10A. Charging time: 4h15		-	-	•	•	•
Type 2 (mode 3) charging cable - Length: 6m. Charging capacity: 3.7 kW. Charging time: 3h  EV button to activate 'PURE' mode (100% electric drive)	-	-	-	•	•	•
EV button to activate 'PURE' mode (100% electric drive) Scheduled charging, heating and air conditioning using the EASY LINK multimedia system	-	-	-	•	•	•
Flying console with e-shifter gear selector				•	•	•
'B' Brake Mode - One-pedal driving with increased regenerative braking	_	-	-	•	•	
2 2.2.2. She peak arring mer mereasea regenerative oraning						

<sup>• =</sup> Standard (therefore no cost); o = Optional; - = Not available; Android Auto<sup>TM</sup> is a trademark of Google Inc. Apple CarPlay<sup>TM</sup> is a trademark of Apple Inc.
\*Vehicle specification, price, technical features and consumption figures may vary for any new factory orders due to new models being launched. Please speak to your local dealer for more information prior to placing an order.

## Key information\*

For prices, please refer to the Renault Car Price Guide available at your local dealer and on www.renault.co.uk

VERSIONS	WLTP CO <sub>2</sub> (g/km) Combined	Fuel type	Combined fuel consumption (mpg)**	ВНР	Benefit in kind <sup>†</sup>	Insurance group
Play TCe 90 MY21.5	133	Petrol	47.9	90	30%	7
Play TCe 140 Auto EDC MY21.5	134	Petrol	47.9	140	30%	16
SE Limited TCe 90 MY21.5	134	Petrol	47.9	90	30%	8
SE Limited TCe 140 Auto MY21.5	135	Petrol	47.9	140	31%	19
Iconic TCe 90 MY21.5	133	Petrol	47.9	90	30%	7
Iconic TCe 140 MY21.5	131	Petrol	48.7	140	30%	16
Iconic TCe 140 Auto EDC MY21.5	134	Petrol	47.9	140	30%	16
Iconic E-TECH Hybrid 145 Auto MY21.5	TBC	Petrol - Hybrid (HEV)	TBC	145	TBC	TBC
S Edition TCe 90 MY21.5	135	Petrol	47.1	90	31%	8
S Edition TCe 140 MY21.5	132	Petrol	47.9	140	30%	16
S Edition TCe 140 Auto EDC MY21.5	136	Petrol	47.1	140	31%	16
S Edition E-TECH Hybrid 145 Auto MY21.5	114	Petrol - Hybrid (HEV)	56.5	145	26%	TBC
S Edition E-TECH Plug-in Hybrid 160 Auto	34	Petrol - Electric	188.3	160	11%	15
S Edition E-TECH Plug-in Hybrid 160 Auto MY21.5	35	Petrol - Electric	188.3	160	11%	15
E-TECH Launch Edition Plug-in Hybrid 160 Auto	36	Petrol - Electric	176.6	160	11%	15
R.S. Line TCe 90 MY21.5	134	Petrol	47.9	90	30%	9
R.S. Line TCe 140 MY21.5	132	Petrol	48.7	140	30%	15
R.S. Line TCe 140 Auto MY21.5	135	Petrol	47.1	140	31%	TBC
R.S. Line E-TECH Hybrid 145 Auto MY21.5	114	Petrol - Hybrid (HEV)	56.5	145	26%	TBC

<sup>\*</sup>Vehicle specification, price, technical features and consumption figures may vary for any new factory orders due to new models being launched. Please speak to your local dealer for more information prior to placing an order.

\*\*WLTP figures shown are for comparability purposes. Actual real-world driving results may vary depending on options fitted WLTP figures may

<sup>\*\*</sup>WLTP figures shown are for comparability purposes. Actual real-world driving results may vary depending on factors such as weather conditions, driving styles, vehicle load or any accessories fitted after registration. Depending on options fitted WLTP figures may differ, resulting in a different Vehicle Excise Duty (VED) and Benefit-in-Kind BIK) rates. Please consult with local dealer or refer to www.renault.co.uk/configurator for more information.

†Benefit-in-Kind rates for vehicles registered from 1st April 2021, Renault UK Limited does not offer tax advice and recommends that all company car drivers consult their own accountant with regards to their particular tax position.

OPTIONS	Play	SE Limited	Iconic	S Edition	R.S. Line	E-TECH Launch Edition
Space-saver spare wheel*	0	0	0	0	0	-
Non Metallic Paint: Boston Blue	•	•	•	•	•	-
Metallic Paint: Arctic white with Black roof	0	0	0	0	0	•
Metallic paint: Oyster Grey, Diamond Black, Highland Grey, Arctic White	0	0	0	0	0	0
Renault id metallic paint: Desert Orange, Flame Red, Iron Blue, Celadon Blue**	O	0	0	0	0	-
One-tone paint - Does not include paint cost	•	-	•	0	0	-
Two-tone paint - Does not include paint cost	0	● (FOC)	0	● (F0C)	● (F0C)	● (FOC)

<sup>•=</sup> Standard; o= Optional; -= Not available \*Not available with E-TECH Plug-in \*\*Not available with SE Limited & R.S. Line

#### **EASYLIFE SERVICE PLAN**

3 Years / 30,000 miles

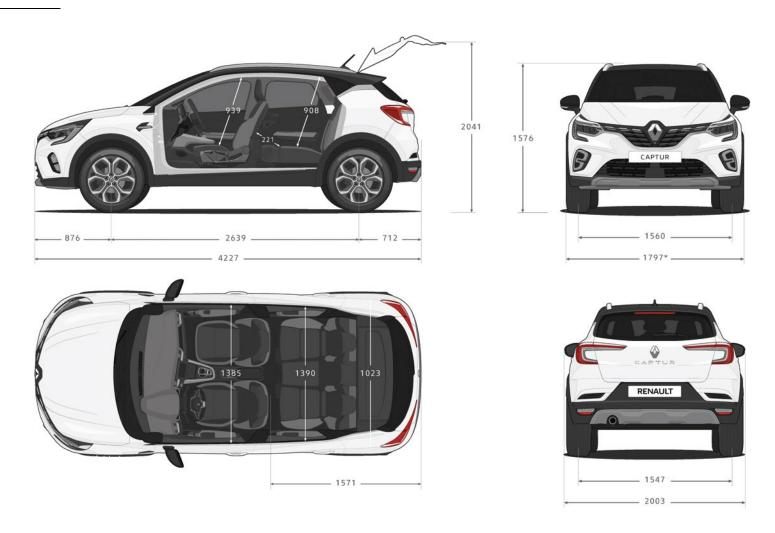
4 Years / 40,000 miles

One off\* and monthly\*\* payment options available

<sup>\*</sup>The EasyLife Service Plan offer is available for all retail vehicles and valid at participating dealers only or Renault.co.uk and can be purchased up to 12 months after registration or before the first service (whichever is sooner). Vehicles must be ordered between 8 March 2021 and 30 June 2021 and registered by 30 September 2021. \*\*The EasyLife Service Plan is available for eligible retail vehicles on a 36 or 48 monthly payment option and are only available at point of signing a finance agreement provided by Renault Finance. Rivers Office Park, Denham Way, Rickmansworth, WD3 9YS. Guarantees and indemnities may be required. You must be a UK resident (excluding the Channel Islands) and over the 18 to apply for finance. Terms & Conditions apply.

The Renault Service plan covers the manufacturer's minimum maintenance programme requirements for the term of the Service Plan purchased (refer to the Warranty and Service sheet in the Handover Document wallet for details). The plan ends when you reach the age or mileage limit (whichever comes first). Services must be carried out in line with the manufacturer's minimum maintenance programme requirements and servicing intervals within +/-1 month or 1,000 miles of the service interval and can only be carried out at a Renault Approved outlet. Service plans do not cover wear and tear items such as (but not limited to) tyres, wiper blades or brakes. For Service plan full Terms & Conditions visit www.renault.co.uk/owners. Cannot be part exchanged, refunded or transferred. All prices quoted are MRRP.

# Dimension diagrams



### Volumes

BOOT VOLUME (VDA)	Litres
Boot volume with bench seat pushed back (petrol/HEV/PHEV)	422/326/265
Boot volume with bench seat pushed forward (petrol/HEV/PHEV)	536/440/379
Boot volume with bench seat folded down (petrol/HEV/PHEV)	1,275/1,149/1,118

## Technical Specification

	TCe 90	TCe 140	TCe 140 Auto EDC	E-TECH Hybrid 145 Auto	E-TECH Plug-in Hybrid 160 Auto
ENGINE					
Emission standard	EU6D Full (RDE2)	EU6D Full (RDE2)	EU6D Full (RDE2)	EU6D Full (RDE2)	EU6D Full (RDE2)
Protocole	WLTP	WLTP	WLTP	WLTP	WLTP
Displacement (cc)	999	1333	1333	1598	1598
Bore x Stroke	72.2 x 81.34	72.2 x 81.34	72.2 x 81.34	78 x 83.6	78 x 83.6
No of Cylinders/Valves	3/12	4/16	4/16	4/16	4/16
Maximum Power - kw ISO (hp DIN)	67 kW (91 hp) / 4600 rpm	103kW (140hp) / 4500 rpm	103 kW (140hp) / 4500 rpm	105 kW (142 hp)^	118kW (160hp)^
Maximum torque - Nm ISO (mkg DIN)	160 Nm / 2000 rpm	260 Nm / 1750 rpm	260 Nm / 1750 rpm	Petrol engine: 148 / 3200 rpm Electric Motor: TBC	Petrol engine: 144 / 3200 rpm Electric motors: 205
Injection Type	Turbo / Multipoint sequential	Turbo / Direct injection	Turbo / Direct injection	MPI double injector	MPI double injector
Fuel Type	Unleaded petrol	Unleaded petrol	Unleaded petrol	Petrol Hybrid (HEV)	Petrol Hybrid (PHEV)
Battery type				Lithium-ion (68 cells)	Lithium-ion (68 cells)
Voltage (V)		N/A		150 - 285	345
Capacity (kWh)				1.2	9.8
Valve Gear	DOHC	DOHC	DOHC	DOHC	DOHC
Stop and Start	Yes	Yes	Yes	Yes	Yes
GEARBOX					
Number of Forward Gears	6	6	7	6	6
Manual - Automatic	Manual	Manual	Automatic (EDC)	Automatic (multimode)	Automatic (multimode)
STEERING					
Power Assisted		Variable electr	ic as Standard		
Turning Circle between kerbs/walls m		11			11.1
Number of steering wheel turns with standard tyres		2.0	53		2.63
SUSPENSION					
Front		MacDharson type	with rectangular shaped lower arn	n and anti-roll har	
Rear			am with programmed deflection - o		
iteai		TOTSTOTE DE	ani with programmed deflection (	Loit springs	
WHEELS / TYRES					
Tyres (17" wheels)	215/60 R17 96 H	215/60 R17 96 H	215/60 R17 96 H	215/60 R17 96 H	215/60 R17 96 H
Tyres (18" wheels)	215/55 R18 95 H	215/55 R18 95 H	215/55 R18 95 H	215/55 R18 95 H	215/55 R18 95 H
	<u> </u>	·	·		
BRAKING SYSTEM					
Anti-locking Braking Systems (ABS)			Standard		
Electronic Brake Distribution (EBD)			Standard		
Front: Ventilated Discs (mm) / width (mm)		280 /24			296/26 (16/17')
Rear: Drum (T) / Discs (DP) Ø (mm) - width (mm)		Drun	ı - 9"		Discs - 290 / 13
PERFORMANCE					
Maximum Speed mph (kph)	104.4 (168)	122 (196)	122 (196)	106 (170)	107 (173)
0- 62 mph in seconds (0-100 km/h)	104.4 (166)	10.3	9.2	10.6	10.1
Standing 400 metres (s)	19.3	17.5	16.7	17.9	17.5
Standing kilometre (s)	35.4	31.6	30.3	32.6	31.6
	33.4	51.0	30.3	32.0	51.0
FUEL CONSUMPTION AND EMISSIONS*	47.0 47	40.7.47.0	47.0. 47	TDC	177 / 100 3
Combined (mpg)	47.9 - 47	48.7 - 47.9	47.9 - 47	TBC	177.6-188.3
Combined (L/100 km)	5.9 - 6.0	5.8 - 5.9	5.9 - 6.0	TBC	1.5-1.6
WLTP CO <sub>2</sub> (g/km)	133 - 135	131 - 133	134 -136	TBC	33-36
WEIGHT					
Kerb Weight (Excluding Driver) (kg)	1306	1234	1267	TBC	1564
Payload (kg) (min/max)	447 / 571	435/541	447/567	TBC	435/496
Gross Vehicle Weight (kg)	1753	1775	1834	TBC	2060
	2052	2975	3034	TBC	2810
Gross Train Weight (kg)	2953				
Gross Train Weight (kg)  Maximum Towing Weight Braked - Driver Only (kg)  Maximum Towing Weight Unbraked - Driver Only (kg)	1200 645	1200 665	1200 700	TBC TBC	750 650

#### SERVICE INTERVALS

A Service : 12 months or 18,000 miles for the first service then every 24 months or 18,000 miles

B Service : 24 months or 18,000 miles

\*WLTP figures shown are for comparability purposes; only compare figures with vehicles tested to the same technical procedures. Actual real world driving results may vary depending on factors such as weather conditions, driving styles, vehicle load or any accessories fitted after registration. WLTP is a new test used for fuel consumption and CO<sub>2</sub> figures. Please visit renault.co.uk/configure for WLTP figures for any selected options. ATotal powertrain output which includes the petrol engine and the two electric motors combined

## Accessories



- 1. Underbody Welcome Light.\* Don't get lost again in a poorly lit car park. The Renault CAPTUR lights up automatically when you either approach it or simply press a button on your key.
- 2. Shark Antenna.\* Add a sporty touch with the Shark Antenna, perfectly integrated in to the shape of your Renault CAPTUR. Compatible with digital audio broadcasts (DAB).
- 3. Standard Boot Liner. Essential for protecting the boot of your Renault CAPTUR and transporting larger objects. The liner fits the boot of your vehicle perfectly and it's semi-rigid material makes it easy to both fit and clean.
- **4. Illuminated CAPTUR Door Sills.\*\*** An elegant and modern touch everytime you open the doors of your Renault CAPTUR. Finished with the CAPTUR logo, these sills also protect your vehicle's doors from damage.
- **5. Wireless smartphone charger.** Forgotten your charging cable? No problem. With the new wireless smartphone charger, you can charge your phone on the go. The charging platform is located in the central console of the vehicle for ease of use.
- \* These accessories require registration of the vehicle before fitment.
- \*\* Also available in a non-illuminated version.

Accessories are fitted post-production, and may have an impact on real world fuel (actual) consumption and CO<sub>2</sub> figures.

For more information, consult the Renault CAPTUR accessories brochure. For prices, please refer to Renault Car Price Guide.









### Carlab Quality

"From creation in our design studios through to production and customer deliveries, striving for quality is what guides us".

Laurens van den Acker – Senior Vice President of Renault Corporate Design

#### Renault CAPTUR, the benchmark reinvented

A pioneer in the urban SUV segment, All-New CAPTUR reinvented itself by building on the DNA that has made its success. It transformed to show off the modern lines of an SUV that is both athletic and dynamic. True to itself, Renault CAPTUR sets new standards for the class with a refined and comfortable cabin and intuitive technologies.



#### A true SUV stance

Its reinvented design, the precision of its adjustments and its 100% LED lighting with C-shaped signature lighting at the front and rear as well as its decorative chrome inserts give Renault CAPTUR a smart appearance.



#### An interior revolution for a high-quality cabin

Equipped with the latest technologies and the largest screens in the category, the "smart cockpit" sports a resolutely modern design for a more immersive driving experience. The cabin changes its dimensions in terms of quality and comfort, which is worthy of upper classes. Premium materials, soft coating for the dashboard, door panels and the outline of the centre console, careful thought to furnishing, new seat architecture: the effects are felt at all levels.



#### A new technological dimension

All-New CAPTUR makes driving assistance available to all so that you can take to the road with peace of mind. The latest new feature is the motorway and traffic assistant. Providing a significant improvement in driving comfort and peace of mind in traffic jams and on motorways – it is a first step towards autonomous vehicles. The Renault EASY CONNECT range brings together a host of applications such as MY Renault, platforms like the new Renault EASY LINK multimedia system and connected services such as remote vehicle management. Its goal is to facilitate the new uses of connected mobility, both inside and outside the vehicle.

### Renault Services

#### 5 Year Warranty

Your Renault car is covered by a warranty package for up to 5 years from date of first registration with unlimited mileage during the first 24 months, then limited to a total of 100,000 miles or 5 years, whichever comes first. Your Renault Dealer is able to repair or replace without charge, parts that are found to have a material or assembly defect that is recognised by Renault. The paintwork warranty runs for 3 years and the anticorrosion warranty for 12 years.

#### 3 Year Roadside Assistance

Should you need it, we'll provide emergency roadside repairs or tow you to the nearest Renault Dealer. This service is available 24 hours a day and is provided for 36 months from the date of first registration (unlimited mileage for first 24 months, then limited to a total of 60,000 miles or 3 years, whichever comes first). Assistance is provided within the UK & Northern Ireland only at roadside, home and includes national recovery and onward travel. Renault Assistance applies to mechanical or electrical defects which are covered by warranty.

For Renault Assistance Terms and Conditions please visit www. renault.co.uk/assistance

#### EasyLife Service Plan

Renault's EasyLife Service Plan is the ultimate package to provide care free servicing for the first 3 years or 30,000 miles (which ever is sooner). It really is the hassle free way to take care of our Renault and benefits from:

- Inflation Proof Servicing You know exactly what you'll pay and there are no hidden costs
- Peace of Mind No matter where life takes you, we'll be there in over 5000 workshops across Europe
- Renault Expertise & Quality Our highly trained technicians know your Renault inside out

The EasyLife Service Plan contains Renault services in-line with the manufacturer's service schedule, plus comes with a complimentary vehicle health check to ensure your Renault is in the best condition possible.

EasyLife servicing and warranty enhancements also available. Refer to the Price Guide for more details.

One off\* and monthly\*\* payment options available.

#### Finance options\*\*\*

There are a wide variety of ways in which the purchase of a new vehicle can be financed. Renault Finance offers all of them, so whether you're a fleet buyer or private buyer, Renault Finance is ideally placed to tell you which plan or combination of plans best suits your needs and circumstances.

#### Renault car insurance<sup>1</sup>

A car as well designed as your Renault deserves an insurance policy to match. Renault Insurance has been specifically created to provide superb protection for you and your car. Unlike most other UK insurers, in the event of an accident, Renault Insurance will have your Renault repaired at a Renault Approved Bodyshop using only Renault approved parts and approved repair methods. This maintains your Renault's safety rating, protects its resale value and preserves its Renault warranty'. Renault Insurance also offers a courtesy car for the duration of a repair at a Renault Approved Bodyshop.

Renault car insurance: 0330 102 7794† www.renaultcarinsurance.co.uk

Lines are open Mon - Thurs 8.30am - 7pm, Fri 9am - 6pm, Sat 9am - 5pm

#### Renault iCare

Is an innovative Service, Maintenance & Repair product that supplies Business customers with a fully supported, managed hassle free service and maintenance package.

Renault iCare is a "Pay-As-You-Go" product that insures your vehicle is maintained by Renault technical experts when work is required.

iCare provides the following benefits:

- Full Service, Maintenance & Repair cover in the Renault Dealer Network
- Tyres can be included within the contract at an additional fixed cost
- Ancillary equipment can also be included (at an additional fixed monthly cost)
- Excludes: Damage/Neglect/Abuse/Glass & Bulbs

- · A fixed, pre agreed pence per mile rate
- No excess mileage charges at the end of the contract
- · No pooled mileage administration
- · Minimalise downtime

For more information and to obtain a quote based on your requirements, please speak to your local Renault Business dealer or visit www.renault.co.uk/icare

#### **Customer Relations**

Renault knows the value of communicating with its customers and we have established effective ways to keep in touch with you. If after speaking to your local Renault dealership you are not completely satisfied, please contact the Renault UK Customer Relations Team on 0344 3350000† (Mon-Fri 8.00am to 6.00pm. Closed on Bank Holidays. Live Chat Mon-Fri 8.00am to 9.00pm). You can also visit our website www.renault.co.uk or write to us at: Renault UK Ltd, The Rivers Office Park, Denham Way, Maple Cross, Rickmansworth, Hertfordshire, WD3 9YS.



