# **The T-Roc** Price and specification guide

(V)

**R-Line** 

Effective from 1.4.2020



# Made to lead. Designed to inspire.

Do you appreciate good design and individuality? The self-confident T-Roc stands out from the crowd with its expressive design and numerous customisable options. Now available in seven trim levels: S, SE, Black Edition, Design, SEL, R-Line or R, combined with a choice of exterior and interior colours and styling, you can choose a T-Roc that perfectly reflects your personality.



# Self-confidence comes from within.

Robust, modern and elegant, the interior of the T-Roc embraces the future, combining an all-new design with Volkswagen's characteristic build quality. Unprecedented levels of functionality and technology, enhanced by ergonomic attention to detail, places it in a league of its own. With plenty of space for occupants and luggage alike, the T-Roc offers all you could ask for in terms of comfort, style and convenience. Look within and discover the inside story.



The T-Roc

Design

Accessories

Allov wheels

Paint and

roof options

Upholsterv

Combinations

Infotainment We Connect Go<sup>®</sup> Factory-fitted

options

The T-Roc

Model prices

Standard

equipment

Driver's

assistance

and connectivity



**01-02** The **interior of the T-Roc SEL is luxurious and elegant**, with ambient lighting in the front footwell and light strips below the trim in the front doors, enhanced with Caribou Grey decorative inserts in the dash and door panels. Front sport seats, beautifully finished in contemporary 'Gem' cloth upholstery, feature height adjustment, ensuring the optimum driving position, while front and rear reading lights incorporate LED technology for optimum illumination, furthermore the optional panoramic sunroof adds a new dimension of light and spaciousness above. Interior shown is T-Roc SEL with optional panoramic sunroof, Sport pack and metallic paint.

Environmental AdBlue<sup>®</sup> information

VED and

additiona

On the road

CO<sub>2</sub> emissions, Company car Volkswagen BIK % and VED Bands with and comparison service plan optional wheels

# Model prices. Cars registered on or after 1.4.2020.

| 5-DOOR RANGE. |                              | RDE2<br>Compliant | Fuel   | Transmission   | Output, PS | CO <sub>2</sub> emission, g/km <sup>:</sup><br>WLTP test cycle | Basic<br>Recommended<br>Retail £ | VAT E    | Total<br>Recommended<br>Retail £ | Additional<br>'On the road'<br>Costs £ <sup>2</sup> | Manufacturer's<br>Recommended<br>'On the road'<br>Retail £ <sup>2</sup> | P11D Value £ <sup>3</sup> | BIK % <sup>4</sup> | ABI Insurance<br>Group <sup>5</sup> |
|---------------|------------------------------|-------------------|--------|----------------|------------|--|----------------------------------|----------|----------------------------------|---|---|---------------------------|--------------------|-------------------------------------|
| S‡            | 1.0 ltr TSI <sup>‡</sup>     | No                | Petrol | 6-spd manual   | 115        | 134  | 16,358.33                        | 3,271.67 | 19,630.00                        | 905.00  | 20,535.00   | 20,265.00                 | 29                 | 11E                                 |
|               | 1.6 ltr TDI SCR <sup>‡</sup> | No                | Diesel | 6-spd manual   | 115        | 138  | 18,445.83                        | 3,689.17 | 22,135.00                        | 1,230.00  | 23,365.00   | 22,770.00                 | 34                 | ТВА                                 |
|               |                              |                   |        |                |            |  |                                  |          |                                  |   |   |                           |                    |                                     |
| SE‡           | 1.0 ltr TSI <sup>‡</sup>     | No                | Petrol | 6-spd manual   | 115        | 134  | 17,870.83                        | 3,574.17 | 21,445.00                        | 905.00  | 22,350.00   | 22,080.00                 | 29                 | 11E                                 |
|               | 1.5 ltr TSI EVO <sup>‡</sup> | No                | Petrol | 6-spd manual   | 150        | 140  | 19,350.00                        | 3,870.00 | 23,220.00                        | 905.00  | 24,125.00   | 23,855.00                 | 31                 | 16E                                 |
|               | 1.5 Itr TSI EVO <sup>‡</sup> | No                | Petrol | 7-spd auto DSG | 150        | 149  | 20,600.00                        | 4,120.00 | 24,720.00                        | 905.00  | 25,625.00   | 25,355.00                 | 32                 | 16E                                 |
|               | 1.6 ltr TDI SCR <sup>‡</sup> | No                | Diesel | 6-spd manual   | 115        | 139  | 19,800.00                        | 3,960.00 | 23,760.00                        | 1,230.00  | 24,990.00   | 24,395.00                 | 34                 | 10E                                 |
|               | 2.0 ltr TDI <sup>‡</sup>     | No                | Diesel | 6-spd manual   | 150        | 141  | 21,304.17                        | 4,260.83 | 25,565.00                        | 1,230.00  | 26,795.00   | 26,200.00                 | 35                 | 17E                                 |
|               | 2.0 ltr TDI <sup>‡</sup>     | No                | Diesel | 7-spd auto DSG | 150        | 146  | 22,554.17                        | 4,510.83 | 27,065.00                        | 1,230.00  | 28,295.00   | 27,700.00                 | 36                 | 17E                                 |

1 Figures shown are for comparability purposes; only compare fuel consumption and CO<sub>2</sub> figures with other vehicles tested to the same technical procedures. These figures may not reflect real life driving results, which will depend upon a number of factors including the accessories fitted (post-registration), variations in weather, driving styles and vehicle load. Data correct at 1.4.2020. For more information, please see www.volkswagen.co.uk/need-help/wltp or consult your authorised Volkswagen retailer. 2 The recommended 'On the road' prices and any VED charges quoted reflect the VED charges which apply to vehicles registered after 1 April 2020. The price and charges you pay may differ from any prices or charges displayed or quoted before 1 April 2020. For full details of 'First year rate' VED (Vehicle Excise Duty), delivery to retailer, number plates and vehicle first registration fee included in the recommended 'On the road' retail price, *please click here* 3 P11D value = Total recommended retail price + delivery to retailer f509.17, + number plates £20, + VAT £105.83 (calculated by reference to tal of delivery to retailer + number plates). P11D value is based on standard specification model with no factory-fitted options or other accessories. 4 The BIK charges quoted reflect the charges which apply to vehicles registered after 6 April 2020. The BIK % figure quoted includes the 4% diesel supplement, where applicable. Please consult your Volkswagen retailer for full details. 5 The ABI insurance group is the recommended insurance rating set by the Association of British Insurance group ratings are purely advisory. They are used by insurers (ABI members and Lloyd's syndicates) as one of the factors in calculating premiums. Insurers are not required to follow the advisory group ratings and they may depart from them if they so wish.

These vehicles are WLTP (Worldwide Harmonised Light-Duty Vehicles Test Procedure) type approved vehicles. More information is available at www.volkswagen.co.uk/need-help/wltp.

SCR (Selective Catalytic Reduction) requires AdBlue<sup>®</sup>, *please click here* or visit www.volkswagen.co.uk/technology/engines/adblue for more details.

RDE2 refers to Real Driving Emissions Step 2.

## Volkswagen Service Plan – Retail sales only.

For vehicles under 1 year old set to the Fixed Service regime that has not had its first service, comprising first two manufacturer's scheduled services:

- 'Oil service' including oil filter change

- 'Oil service' including oil filter change and 'Inspection service' plus a pollen filter replacement (if required)

Excludes electric vehicles. Service plan covers first two consecutive services, limited to 1x 'Oil service' and 1x 'Oil and Inspection service'. T&Cs apply: All vehicles must be set to the Fixed Service regime by the retailer. Maximum age of car is 12 months (Service plan must be taken out before first service is due). Additional work, including wear and tear is excluded. Servicing must be carried out in line with the requirement of the Service Schedule. All work must be carried out by an Authorised Volkswagen Repairer. Offers may be varied or withdrawn at any time. Plan validity is dependent on required payments received. Administered by Volkswagen Financial Services. Retail sales only. For pricing and further details, please consult your authorised Volkswagen retailer or visit www.volkswagen.co.uk

Prices, specifications, features, technical and other information (including fuel consumption, CO<sub>2</sub> emissions and range) are updated regularly and are subject to change without notice (this may include changes between order and delivery). There may be a delay in updates to our materials – always consult your authorised Volkswagen retailer for the latest information.

Volkswagen UK may change RRPs at any time (this includes where there are government changes in regulation and/or legislation). There may be a delay to any RRP displaying correctly on our materials. Always obtain prices from your chosen authorised Volkswagen retailer.

#### VAT IS CALCULATED AT 20%. EFFECTIVE FROM 1 APRIL 2020.

| The T-Roc | Model prices | Standard<br>equipment | Driver's<br>assistance<br>systems | Infotainment<br>and connectivity | We Connect Go® | Factory-fitted options | The T-Roc<br>Design | Accessories | Alloy wheels | Paint and roof options | Upholstery | Combinations | Dimensions | VED and<br>additional<br>'On the road' | Environmental<br>information | AdBlue <sup>®</sup> | CO <sub>2</sub> emissions,<br>BIK % and VED<br>Bands with | Company car<br>taxation chart<br>and comparison | Volkswagen<br>service and<br>service plan |
|-----------|--------------|-----------------------|-----------------------------------|----------------------------------|----------------|------------------------|---------------------|-------------|--------------|------------------------|------------|--------------|------------|--|------------------------------|---------------------|---|---|---|
|           |              |                       |                                   |                                  |                |                        |                     |             |              |                        |            |              |            | costs                                  |                              |                     | optional wheels   |   |   |

# **Model prices.** Cars registered on or after 1.4.2020.

| 5-DOOR RANGE.       |                                  | RDE2<br>Compliant | Fuel   | Transmission   | Output, PS | CO <sub>2</sub> emission, g/km<br>WLTP test cycle | Basic<br>Recommended<br>Retail £ | VAT £    | Total<br>Recommended<br>Retail £ | Additional<br>'On the road'<br>Costs £ <sup>2</sup> | Manufacturer's<br>Recommended<br>'On the road'<br>Retail £ <sup>2</sup> | P11D Value £ <sup>3</sup> | BIK % <sup>4</sup> | ABI Insurance<br>Group <sup>5</sup> |
|---------------------|----------------------------------|-------------------|--------|----------------|------------|---|----------------------------------|----------|----------------------------------|---|---|---------------------------|--------------------|-------------------------------------|
| BLACK EDITION ‡     | 1.0 ltr TSI <sup>‡</sup>         | No                | Petrol | 6-spd manual   | 115        | 141   | 18,204.17                        | 3,640.83 | 21,845.00                        | 905.00  | 22,750.00   | 22,480.00                 | 31                 | ТВА                                 |
|                     | 1.5 ltr TSI EVO <sup>‡</sup>     | No                | Petrol | 6-spd manual   | 150        | 146   | 19,683.33                        | 3,936.67 | 23,620.00                        | 905.00  | 24,525.00   | 24,255.00                 | 32                 | ТВА                                 |
|                     | 1.5 ltr TSI EVO <sup>‡</sup>     | No                | Petrol | 7-spd auto DSG | 150        | 154   | 20,933.33                        | 4,186.67 | 25,120.00                        | 1,230.00  | 26,350.00   | 25,755.00                 | 33                 | ТВА                                 |
|                     | 1.6 ltr TDI SCR <sup>‡</sup>     | No                | Diesel | 6-spd manual   | 115        | 147   | 20,133.33                        | 4,026.67 | 24,160.00                        | 1,230.00  | 25,390.00   | 24,795.00                 | 36                 | TBA                                 |
|                     | 2.0 ltr TDI <sup>‡</sup>         | No                | Diesel | 6-spd manual   | 150        | 146   | 21,637.50                        | 4,327.50 | 25,965.00                        | 1,230.00  | 27,195.00   | 26,600.00                 | 36                 | ТВА                                 |
|                     | 2.0 ltr TDI <sup>‡</sup>         | No                | Diesel | 7-spd auto DSG | 150        | 153   | 22,887.50                        | 4,577.50 | 27,465.00                        | 1,560.00  | 29,025.00   | 28,100.00                 | 37                 | ТВА                                 |
|                     |                                  |                   |        |                |            |   |                                  |          |                                  |   |   |                           |                    |                                     |
| DESIGN <sup>‡</sup> | 1.0 ltr TSI <sup>‡</sup>         | No                | Petrol | 6-spd manual   | 115        | 135   | 18,454.17                        | 3,690.83 | 22,145.00                        | 905.00  | 23,050.00   | 22,780.00                 | 30                 | 11E                                 |
|                     | 1.5 ltr TSI EVO <sup>‡</sup>     | No                | Petrol | 6-spd manual   | 150        | 141   | 19,933.33                        | 3,986.67 | 23,920.00                        | 905.00  | 24,825.00   | 24,555.00                 | 31                 | 16E                                 |
|                     | 1.5 ltr TSI EVO <sup>‡</sup>     | No                | Petrol | 7-spd auto DSG | 150        | 150   | 21,183.33                        | 4,236.67 | 25,420.00                        | 905.00  | 26,325.00   | 26,055.00                 | 33                 | 16E                                 |
|                     | 1.6 ltr TDI SCR <sup>‡</sup>     | No                | Diesel | 6-spd manual   | 115        | 139   | 20,383.33                        | 4,076.67 | 24,460.00                        | 1,230.00  | 25,690.00   | 25,095.00                 | 34                 | 10E                                 |
|                     | 2.0 ltr TDI <sup>‡</sup>         | No                | Diesel | 6-spd manual   | 150        | 142   | 21,887.50                        | 4,377.50 | 26,265.00                        | 1,230.00  | 27,495.00   | 26,900.00                 | 35                 | 17E                                 |
|                     | 2.0 ltr TDI <sup>‡</sup>         | No                | Diesel | 7-spd auto DSG | 150        | 146   | 23,137.50                        | 4,627.50 | 27,765.00                        | 1,230.00  | 28,995.00   | 28,400.00                 | 36                 | 17E                                 |
|                     |                                  |                   |        |                |            |   |                                  |          |                                  |   |   |                           |                    |                                     |
| SEL <sup>‡</sup>    | 1.5 ltr TSI EVO <sup>‡</sup>     | No                | Petrol | 6-spd manual   | 150        | 147   | 21,158.33                        | 4,231.67 | 25,390.00                        | 905.00  | 26,295.00   | 26,025.00                 | 32                 | 18E                                 |
|                     | 1.5 ltr TSI EVO <sup>‡</sup>     | No                | Petrol | 7-spd auto DSG | 150        | 154   | 22,408.33                        | 4,481.67 | 26,890.00                        | 1,230.00  | 28,120.00   | 27,525.00                 | 33                 | 18E                                 |
|                     | 2.0 Itr TSI 4MOTION <sup>‡</sup> | No                | Petrol | 7-spd auto DSG | 190        | 186   | 26,887.50                        | 5,377.50 | 32,265.00                        | 1,560.00  | 33,825.00   | 32,900.00                 | 37                 | 23E                                 |
|                     | 2.0 ltr TDI <sup>‡</sup>         | No                | Diesel | 6-spd manual   | 150        | 147   | 23,112.50                        | 4,622.50 | 27,735.00                        | 1,230.00  | 28,965.00   | 28,370.00                 | 36                 | 18E                                 |
|                     | 2.0 ltr TDI <sup>‡</sup>         | No                | Diesel | 7-spd auto DSG | 150        | 153   | 24,362.50                        | 4,872.50 | 29,235.00                        | 1,560.00  | 30,795.00   | 29,870.00                 | 37                 | 19E                                 |

1 Figures shown are for comparability purposes; only compare fuel consumption and CO<sub>2</sub> figures with other vehicles tested to the same technical procedures. These figures may not reflect real life driving results, which will depend upon a number of factors including the accessories fitted (post-registration), variations in weather, driving styles and vehicle load. Data correct at 1.4.2020. For more information, please see www.volkswagen.co.uk/need-help/wltp or consult your authorised Volkswagen retailer. 2 The recommended 'On the road' prices and any VED charges quoted reflect the VED charges which apply to vehicles registered after 1 April 2020. The price and charges you pay may differ from any prices or charges displayed or quoted before 1 April 2020. For full details of 'First year rate' VED (Vehicle Excise Duty), delivery to retailer, number plates and vehicle first registration fee included in the recommended 'On the road' retail price, *please click here* 3 P11D value = Total recommended retail price + delivery to retailer £509.17, + number plates £20, + VAT £105.83 (calculated by reference to total of delivery to retailer + number plates). P11D value is based on standard specification model with no factory-fitted options or other accessories. 4 The BIK charges quoted reflect the charges which apply to vehicles registered after 6 April 2020. The BIK % figure quoted before 6 April 2020. The grice and charges displayed or quoted before 6 April 2020. The BIK % figure quoted includes the 4% diesel supplement, where applicable. Please consult your Volkswagen retailer for full details. 5 The ABI insurance group is the recommended insurance rating set by the Association of British Insurers. Please note that insurance group ratings are purely advisory. They are used by insurers (ABI members and Lloyd's syndicates) as one of the factors in calculating premiums. Insurers are not required to follow the advisory group ratings and they may depart from them if they so wish.

These vehicles are WLTP (Worldwide Harmonised Light-Duty Vehicles Test Procedure) type approved vehicles. More information is available at www.volkswagen.co.uk/need-help/wltp.

SCR (Selective Catalytic Reduction) requires AdBlue®, please click here or visit www.volkswagen.co.uk/technology/engines/adblue for more details.

RDE2 refers to Real Driving Emissions Step 2.

Prices, specifications, features, technical and other information (including fuel consumption, CO<sub>2</sub> emissions and range) are updated regularly and are subject to change without notice (this may include changes between order and delivery). There may be a delay in updates to our materials – always consult your authorised Volkswagen retailer for the latest information.

Volkswagen UK may change RRPs at any time (this includes where there are government changes in regulation and/or legislation).

There may be a delay to any RRP displaying correctly on our materials. Always obtain prices from your chosen authorised Volkswagen retailer.

#### VAT IS CALCULATED AT 20%. EFFECTIVE FROM 1 APRIL 2020.

| The T-Roc | Model prices | Standard<br>equipment | Driver's<br>assistance | Infotainment<br>and connectivity | We Connect Go® | Factory-fitted options | The T-Roc<br>Design | Accessories | Alloy wheels | Paint and roof options | Upholstery | Combinations | Dimensions | VED and additional | Environmental<br>information | AdBlue <sup>®</sup> | CO <sub>2</sub> emissions,<br>BIK % and VED | Company car<br>taxation chart<br>and comparison | Volkswagen<br>service and |
|-----------|--------------|-----------------------|------------------------|----------------------------------|----------------|------------------------|---------------------|-------------|--------------|------------------------|------------|--------------|------------|--------------------|------------------------------|---------------------|---|---|---------------------------|
|           | • • •        |                       | systems                |                                  |                |                        | 2                   |             |              |                        |            |              |            | 'On the road'      |                              |                     | Bands with                                  | and comparison                                  | service plan              |
|           |              |                       |                        |                                  |                |                        |                     |             |              |                        |            |              |            | costs              |                              |                     | optional wheels                             |   |                           |

# **Model prices.** Cars registered on or after 1.4.2020.

| 5-DOOR RANGE.       |                                  | RDE2<br>Compliant | Fuel   | Transmission   | Output, PS | CO <sub>2</sub> emission, g/km <sup>1</sup><br>WLTP test cycle | Basic<br>Recommended<br>Retail £ | VAT £    | Total<br>Recommended<br>Retail £ | Additional<br>'On the road'<br>Costs £ <sup>2</sup> | Manufacturer's<br>Recommended<br>'On the road'<br>Retail £ <sup>2</sup> | P11D Value £ <sup>3</sup> | BIK % <sup>4</sup> | ABI Insurance<br>Group <sup>5</sup> |
|---------------------|----------------------------------|-------------------|--------|----------------|------------|--|----------------------------------|----------|----------------------------------|---|---|---------------------------|--------------------|-------------------------------------|
| R-LINE <sup>‡</sup> | 1.5 ltr TSI EVO <sup>‡</sup>     | No                | Petrol | 6-spd manual   | 150        | 147  | 22,762.50                        | 4,552.50 | 27,315.00                        | 905.00  | 28,220.00   | 27,950.00                 | 32                 | 18E                                 |
|                     | 1.5 Itr TSI EVO <sup>‡</sup>     | No                | Petrol | 7-spd auto DSG | 150        | 154  | 24,012.50                        | 4,802.50 | 28,815.00                        | 1,230.00  | 30,045.00   | 29,450.00                 | 33                 | 18E                                 |
|                     | 2.0 Itr TSI 4MOTION <sup>‡</sup> | No                | Petrol | 7-spd auto DSG | 190        | 186  | 28,283.33                        | 5,656.67 | 33,940.00                        | 1,560.00  | 35,500.00   | 34,575.00                 | 37                 | 24E                                 |
|                     | 2.0 ltr TDI <sup>‡</sup>         | No                | Diesel | 6-spd manual   | 150        | 146  | 24,716.67                        | 4,943.33 | 29,660.00                        | 1,230.00  | 30,890.00   | 30,295.00                 | 36                 | 18E                                 |
|                     | 2.0 ltr TDI <sup>‡</sup>         | No                | Diesel | 7-spd auto DSG | 150        | 152  | 25,966.67                        | 5,193.33 | 31,160.00                        | 1,560.00  | 32,720.00   | 31,795.00                 | 37                 | 19E                                 |
|                     |                                  |                   |        |                |            |  |                                  |          |                                  |   |   |                           |                    |                                     |
| R‡                  | 2.0 ltr TSI 4MOTION <sup>‡</sup> | No                | Petrol | 7-spd auto DSG | 300        | 197  | 30,754.17                        | 6,150.83 | 36,905.00                        | 1,995.00  | 38,900.00   | 37,540.00                 | 37                 | 34E                                 |

1 Figures shown are for comparability purposes; only compare fuel consumption and CO<sub>2</sub> figures with other vehicles tested to the same technical procedures. These figures may not reflect real life driving results, which will depend upon a number of factors including the accessories fitted (post-registration), variations in weather, driving styles and vehicle load. Data correct at 1.4.2020. For more information, please see www.volkswagen.co.uk/need-help/wltp or consult your authorised Volkswagen retailer. 2 The recommended 'On the road' prices and any VED charges quoted reflect the VED charges which apply to vehicles registered after 1 April 2020. The price and charges you pay may differ from any prices or charges displayed or quoted before 1 April 2020. For full details of 'First year rate' VED (Vehicle Excise Duty), delivery to retailer, number plates and vehicle first registration fee included in the recommended 'On the road' retail price, *please click here* 3 P11D value = Total recommended retail price + delivery to retailer £509.17, + number plates £20, + VAE £105.83 (calculated by reference to total of delivery to retailer + number plates). P11D value is based on standard specification model with no factory-fitted options or other accessories. 4 The BIK charges quoted reflect the charges which apply to vehicles registered after 6 April 2020. The BIK & figure guoted includes the 4% diesel supplement, where applicable. Please consult your Volkswagen retailer for full details. 5 The ABI insurance group is the recommended insurance rating set by the Association of British Insurers. Please note that insurance group ratings are purely advisory. They are used by insurers (ABI members and Lloyd's syndicates) as one of the factors in calculating premiums. Insurers are not required to follow the advisory group ratings and they may depart from them if they so wish.

These vehicles are WLTP (Worldwide Harmonised Light-Duty Vehicles Test Procedure) type approved vehicles. More information is available at www.volkswagen.co.uk/need-help/wltp.

SCR (Selective Catalytic Reduction) requires AdBlue<sup>®</sup>, *please click here* or visit www.volkswagen.co.uk/technology/engines/adblue for more details.

RDE2 refers to Real Driving Emissions Step 2.

### Volkswagen Service Plan – Retail sales only.

For vehicles under 1 year old set to the Fixed Service regime that has not had its first service, comprising first two manufacturer's scheduled services:

#### - 'Oil service' including oil filter change

- 'Oil service' including oil filter change and 'Inspection service' plus a pollen filter replacement (if required)

Excludes electric vehicles. Service plan covers first two consecutive services, limited to 1x 'Oil service' and 1x 'Oil and Inspection service'. T&Cs apply: All vehicles must be set to the Fixed Service regime by the retailer. Maximum age of car is 12 months (Service plan must be taken out before first service is due). Additional work, including wear and tear is excluded. Servicing must be carried out in line with the requirement of the Service Schedule. All work must be carried out by an Authorised Volkswagen Repairer. Offers may be varied or withdrawn at any time. Plan validity is dependent on required payments received. Administered by Volkswagen Financial Services. Retail sales only. For pricing and further details, please consult your authorised Volkswagen retailer or visit www.volkswagen.co.uk

Prices, specifications, features, technical and other information (including fuel consumption, CO<sub>2</sub> emissions and range) are updated regularly and are subject to change without notice (this may include changes between order and delivery). There may be a delay in updates to our materials – always consult your authorised Volkswagen retailer for the latest information.

Volkswagen UK may change RRPs at any time (this includes where there are government changes in regulation and/or legislation). There may be a delay to any RRP displaying correctly on our materials. Always obtain prices from your chosen authorised Volkswagen retailer.

#### VAT IS CALCULATED AT 20%. EFFECTIVE FROM 1 APRIL 2020.

| The T-Roc | Model prices | Standard<br>equipment | Driver's<br>assistance | Infotainment<br>and connectivity | We Connect Go® | Factory-fitted options | The T-Roc<br>Design | Accessories | Alloy wheels | Paint and roof options | Upholstery | Combinations | Dimensions | VED and additional | Environmental<br>information | AdBlue <sup>®</sup> | CO <sub>2</sub> emissions,<br>BIK % and VED | Company car<br>taxation chart | Volkswagen<br>service and<br>service plan |
|-----------|--------------|-----------------------|------------------------|----------------------------------|----------------|------------------------|---------------------|-------------|--------------|------------------------|------------|--------------|------------|--------------------|------------------------------|---------------------|---|-------------------------------|---|
|           |              |                       | systems                |                                  |                |                        |                     |             |              |                        |            |              |            | 'On the road'      |                              |                     | Bands with                                  | and comparison                | service plan                              |
|           |              |                       |                        |                                  |                |                        |                     |             |              |                        |            |              |            | costs              |                              |                     | optional wheels                             |                               |   |

### Standard items of equipment: S.



VOLKSWAGEN SERVICE 3-year/60,000 miles warranty (whichever is soonest) 3-year paintwork warranty 12-year body protection warranty Volkswagen Roadside Assistance Exclusions and terms apply, please click here for more details

#### WHEELS AND SUSPENSION

Alloy wheels, four 61/2 x 16" 'Chester' with 215/60 R16 95V low rolling resistance tyres and anti-theft wheel bolts

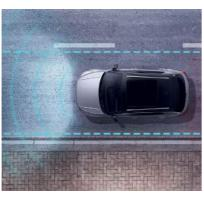
Steel space saver spare wheel

The T-Roc

Model prices

#### EXTERIOR

Black grained lower door protectors Black grained wheel arches Body-coloured bumpers and door handles Body-coloured door mirrors with integrated indicators Chrome trim on radiator grille, upper and lower Electrically heated and adjustable door mirrors Galvanised body Halogen clear headlights, range adjustable via infotainment system with automatic headlight activation and separate LED daytime running lights LED rear number plate lights Rear wash/wipe with intermittent wipe Windscreen wiper with intermittent wipe and 4 position delay





Driver's

assistance

. . . . . . . .

### INTERIOR

Deep Matt Black decorative inserts in dash and centre console Cup holders, front x 2 Glovebox Height and reach adjustable steering wheel Instrument lighting, white adjustable panel illumination Interior light delay Load lashing points x 4, in luggage compartment Luggage compartment cover, removable Luggage compartment light Reading lights, front x 2 Seating - Upholstery - 'Mercutio' cloth

- Front seats with height adjustment - Split folding rear seat backrests Storage compartment in driver's and front passenger's door (for 1.5 litre bottle) Storage compartment in rear doors Storage compartments in luggage area, left and right

Three-spoke steering wheel

Vanity Mirrors, illuminated

#### SAFETY AND SECURITY

#### Airbags

- Curtain airbag system
- Driver's and front passenger's airbags with passenger's airbag deactivation switch
- Front seat side impact airbags
- Automatic hazard lights activation under emergency braking

Disc brakes, front and rear, front ventilated

Driver's and front passenger's safetyoptimised head restraints

Electronic engine immobiliser

ESC (Electronic Stability Control) includes EDL (Electronic Differential Lock) and ASR (Traction Control), EDTC (Engine Drag Torque Control) and trailer stabilisation function

#### SAFETY AND SECURITY (CONTINUED)

Height-adjustable front three-point seat belts with tensioners High level 3rd brake light Isofix child seat preparation, easy-fit (for 2 outer rear seats) Manual coming/automatic leaving home lighting function Misfuel prevention device for diesel engines Remote central locking with 2 remote folding keys Rigid safety cell with front and rear crumple zones

Tyre pressure loss indicator Warning sound and light for front seat belts if unfastened 3 rear head restraints 3 rear three-point seat belts

#### COMFORT AND CONVENIENCE

Automatic dimming interior rear-view mirror Climate control – 2Zone electronic air conditioning with automatic air recirculation and allergy filter Electric windows, front and rear Heated rear window Rain sensor

### DRIVER'<u>S ASSISTANCE</u>

#### Dusk sensor

Electronic parking brake - with auto hold function Front Assist, radar sensor controlled distance monitoring system, City emergency braking system and **Predictive Pedestrian Protection** Lane Assist Power-assisted steering, speed-sensitive Remote tailgate unlocking, via key fob

Warning 'lights on' buzzer Warning sound and light for doors and

tailgate if open

### WE CONNECT GO®

(S, SE and Design models only

DataPlug sends vehicle information via Bluetooth to the We Connect Go® app displayed on your smartphone. We Connect Go<sup>®</sup> app free to download from the App Store or Google Play Store, with DataPlug connection to OBD2 port underneath the steering wheel. Features include:

- My Volkswagen - vehicle information for service and maintenance intervals, warning message displays, fuel level and mileage

- Trips - business or private journey analysis. Provides detailed map views, journey details, statistics and journey cost

- Driving style - analysis of driving style to provide tips for more efficient driving

- Parking space - displays parking location and parking duration - Fuel monitor - monitors fuel

consumption and cost

- Service partner - locates and provides directions to local retailers. Direct dial access if required

- Assistance call - direct dial to Volkswagen's 24-hour Customer Service helpline with the ability to send the vehicle's location

- Challenges - sets efficiency and driving style targets. Collect points and trophies with bonus challenges to improve your scores

AND COMMUNICATION Composition Media infotainment system - 8.0" colour touch-screen

**IN-CAR ENTERTAINMENT** 

- Bluetooth telephone and audio
- connection for compatible devices<sup>1</sup> - Car information display
- DAB digital radio receiver
- MDI (Multi Device Interface), via USB connection - compatible products only
- Music playback, MP3, WMA and AAC files
- SD card reader
- Simultaneous pairing of 2 compatible mobile devices
- Single CD player, glovebox mounted
- SMS functionality read, compose and send SMS messages using touch-screen display (when stationary, compatible Android smartphones only)
- 'Think Blue. Trainer.' Driver tips and journey analysis
- Title and cover art display
- USB connection, USB charging socket (compatible products only)
- 4 x 20 watt output

- 6 speakers, front and rear Premium USB cable (choice of either Apple or Android smartphone compatibility)

#### EFFICIENCY

Battery regeneration (recuperation energy recovery during braking) Multifunction computer, includes visual gear change recommendation for improved fuel consumption

Start/Stop function

1 Devices must be Bluetooth HFP (Hands Free Profile) compatible, please contact your authorised Volkswagen retailer for specific phone compatibility.

The specifications listed are for information purposes only as our products are continually updated and changes may be made to the specifications at any time. If you require any specific feature, please consult your authorised Volkswagen retailer who is regularly updated with any change in specification. Specifications are subject to change without notice.

| Infotainment<br>and connectivity | Factory-fitted options | The T-Roc<br>Design | Accessories | Alloy wheels | Paint and roof options | Upholstery | Combinations | Dimensions | VED and<br>additional<br>'On the road' | information | BIK % and VED   | Company car<br>taxation chart<br>and comparison | service and |
|----------------------------------|------------------------|---------------------|-------------|--------------|------------------------|------------|--------------|------------|--|-------------|-----------------|---|-------------|
|                                  |                        |                     |             |              |                        |            |              |            | costs                                  |             | optional wheels |   |             |



## Additional items of standard equipment: SE (over S)



### WHEELS AND SUSPENSION

Alloy wheels, four 7J x 17" 'Kulmbach' with 215/55 R17 94V low rolling resistance tyres and anti-theft wheel bolts

#### EXTERIOR

Body-coloured bumpers with silvermetallic underbody fascia Roof rails, black

#### INTERIOR

Front centre armrest, with storage compartment, longitudinal and height adjustable and two rear air vents Leather trimmed three-spoke multifunction steering wheel and gear knob

Limestone Grey decorative inserts in dash and door panels

- Seating
- Upholstery 'Tracks 4' cloth
- Driver's under seat drawer
- Front comfort seats with manual height adjustment
- Front seat back storage pockets
- Split folding rear seat backrests, with centre armrest

Load-through provision with single cup holder when folded down

Reading lights, front x 2

12V socket in centre console

storage area

### COMFORT AND CONVENIENCE Electrically heated and foldable door mirrors, door mirror puddle lights and

reverse activated kerb-view adjustment on passenger's door mirror

#### DRIVER'S ASSISTANCE

Adaptive Cruise Control (ACC), including Front Assist, radar sensor controlled distance monitoring system and City emergency braking system Parking sensors, front and rear ultrasonic, audible with audio volume reduction when activated and optical parking display via vehicle's infotainment system

### CAR NET

- Car-Net 'App-Connect' 1
- Combines the functionality of Apple 'CarPlay', Google 'Android Auto' and 'MirrorLink' ™ allowing 'mirroring' of smartphone display on the infotainment touch-screen via USB connection

#### SAFETY AND SECURITY

Alarm with interior protection, deactivation via infotainment system

#### IN-CAR ENTERTAINMENT

AND COMMUNICATIONS 2 x USB connection, USB charging sockets (compatible products only)



1 Only operable in conjunction with compatible smartphones including iPhone 5 and above. Display and operation of certified apps including audio and voice control (if supported by the app). Usage of certified apps only while driving. Please see www.volkswagen.co.uk to check smartphone compatibility.

The specifications listed are for information purposes only as our products are continually updated and changes may be made to the specifications at any time. If you require any specific feature, please consult your authorised Volkswagen retailer who is regularly updated with any change in specification. Specifications are subject to change without notice.

| The T-Roc | Model prices | Standard<br>equipment | Driver's<br>assistance<br>systems | Infotainment<br>and connectivity | We Connect Go® | Factory-fitted options | The T-Roc<br>Design | Accessories | Alloy wheels | Paint and roof options | Upholstery | Combinations | Dimensions | VED and<br>additional<br>'On the road' | Environmental<br>information | AdBlue <sup>®</sup> | CO <sub>2</sub> emissions,<br>BIK % and VED<br>Bands with | Company car<br>taxation chart<br>and comparison | Volkswagen<br>service and<br>service plan |  |
|-----------|--------------|-----------------------|-----------------------------------|----------------------------------|----------------|------------------------|---------------------|-------------|--------------|------------------------|------------|--------------|------------|--|------------------------------|---------------------|---|---|---|--|
|           |              | • • • •               |                                   |                                  |                |                        |                     |             |              |                        |            |              |            | costs                                  |                              |                     | optional wheels   |   |   |  |
|           |              |                       |                                   |                                  |                |                        |                     |             |              |                        |            |              |            |  |                              |                     |   |   |   |  |



### Additional items of standard equipment: Black Edition (over SE)



The T-Roc Model prices

Standard

. . . .

. . . .

Infotainment We Connect Go<sup>®</sup> Factory-fitted Driver's assistance and connectivity systems

The T-Roc Accessories Design

options

Alloy wheels Paint and Upholsterv roof options

Combinations

VED and Dimensions additional 'On the road' costs

AdBlue<sup>®</sup> Environmental information

CO. emissions. Company car BIK % and VED taxation chart Bands with optional wheels

Volkswagen service and and comparison service plan



### Additional items of standard equipment: Design (over SE)

#### WHEELS AND SUSPENSION

Alloy wheels, four 7J x 17" 'Mayfield' with 215/55 R17 94V low rolling resistance tyres and anti-theft wheel bolts

Space and weight saver spare wheel

#### EXTERIOR

Chrome effect trapezoid exhaust tailpipe fascia surrounds, left and right Contrasting colour roof, A-pillar and door mirror housings (please see www.volkswagen.co.uk for full details of available colour combinations) Rear tinted glass from B-pillar backwards, approx. 65% tinted Sport-styled body-coloured bumpers with silver-metallic underbody fascia INTERIOR

Choice of coloured dashpad and interior door panels (please see www.volkswagen.co.uk for full details of available colour combinations) Front footwell illumination Reading lights, front and rear x 2 incorporating LED technology

COMFORT AND CONVENIENCE Ambient lighting in front footwell and light strips below trim in front doors

DRIVER'S ASSISTANCE

Driver Alert system, fatigue detection

The specifications listed are for information purposes only as our products are continually updated and changes may be made to the specifications at any time. If you require any specific feature, please consult your authorised Volkswagen retailer who is regularly updated with any change in specification. Specifications are subject to change without notice.



Driver's


assistance

systems

and connectivity

options

Design



Allov wheels

Paint and

roof options

Upholsterv

Accessories

Combinations Dimensions VED and additional 'On the road costs

AdBlue<sup>®</sup> CO. emissions. Bands with optional wheels

Environmental

information

Company car Volkswagen BIK % and VED taxation chart service and and comparison service plan

## Additional items of standard equipment: SEL (over SE)

#### 4MOTION – 4 WHEEL DRIVE MODELS

4MOTION Active Control. Four driving modes: On road, Off-road, Off-road Individual and Snow. 4MOTION models only (please click here for further details)

#### WHEELS AND SUSPENSION

Alloy wheels, four 7J x 18" 'Arlo' Sterling Silver with 215/50 R18 92W low rolling resistance tyres and anti-theft wheel bolts

#### EXTERIOR

Body-coloured bumpers with silvermetallic underbody fascia

- Chrome effect trapezoid exhaust tailpipe fascia surrounds, left and right
- Front fog lights with static cornering function (not R models)
- LED dipped and main beam headlights with automatic range adjustment
- including separate unique signature LED daytime running lights
- LED darkened rear light clusters
- Roof rails, silver anodised

#### COMFORT AND CONVENIENCE

Ambient lighting in front footwell and light strips below trim in front doors

#### INTERIOR

Caribou Grey decorative inserts in dash and door panels

Front footwell illumination

Reading lights, front and rear x 2

- incorporating LED technology
- Seating
- Upholstery 'Gem' cloth
- Front sports seats with height adjustment

### IN-CAR ENTERTAINMENT

Discover Navigation infotainment system (in addition to Composition Media infotainment system)

- 8.0" colour touch-screen- Branded points of interest
- Dynamic navigation based on TMC+
- Preloaded European navigation data
- Speed Limit Display<sup>1</sup>
- Three route options (Fast, Short, Eco)
- 2D/3D map view
   Voice activation

#### CAR-NET

- Car-Net 'Guide and Inform'  $^{\rm 2}$  3-year subscription
- Providing online access to a range of useful information such as traffic, fuel pricing, weather and news feeds
- Car-Net 'Security & Service' <sup>3</sup>
- Provides continuous interaction between the driver, vehicle and Volkswagen, via integrated SIM-card connectivity
- Driver and vehicle integration with Volkswagen call centre or server for: 'eCall' – Emergency call service for SOS calls to emergency response incl. Automatic accident notification, Car breakdown, Vehicle health report and Service schedule
- Driver and vehicle integration via Car-Net Portal or Car-Net app for: Driving data, Doors and lights, Area alert, Speed alert, Horn and hazard lights, Parking position and Online anti-theft alarm – 3-year subscription

#### DRIVER'S ASSISTANCE

Active Info Display, 10.3" high resolution TFT dash display screen with customisable menus and information<sup>4</sup> Driver Alert system, fatigue detection Driving profile selection – choice of four preset modes: Eco, Normal, Sport or Individual modes. Individual mode allows manual settings for steering, drive and air conditioning settings





Speed Limit Display only reflects national speed limits and does not show temporary speed limit restrictions, or where permanent changes to speed limits are made in-between map updates.
 Car-Net 'Guide and Inform' services are accessed via a compatible mobile device. Please see www.volkswagen.co.uk for more information. The use of 'Guide and Inform' services entails exchanging large volumes of data. As such, we strongly recommend that you sign-up for a flat rate data plan with your mobile network provider. After the initial 3-year Car-Net contract, an annual subscription is chargeable for the continuation of 'Guide and Inform' services.

3 Use of Car-Net 'Security & Service' is governed in a separate Contract concluded online with Volkswagen. To use the free Car-Net app you will need a smartphone with iOS or Android operating system and a SIM-card with a data option. Depending on your mobile tariff, sending and receiving data online may incur additional charges (e.g. roaming charges), particularly if you are using Car-Net abroad. For more information on Car-Net Security & Service, go to www.volkswagen.co.uk/technology/car-net/security-and-service or contact your Volkswagen retailer.
 4 Please note: When the navigation map is displayed in the Active Info Display in conjunction with the Discover Navigation infotainment system, the navigation map cannot be displayed on the Discover Navigation's 8.0" touch-screen.

The specifications listed are for information purposes only as our products are continually updated and changes may be made to the specifications at any time. If you require any specific feature, please consult your authorised Volkswagen retailer who is regularly updated with any change in specification. Specifications are subject to change without notice.





CO., emissions,

Bands with

optional wheels

Company car

and comparison

BIK % and VED taxation chart

Volkswagen

service and

service plan

### Additional items of standard equipment: R-Line (over SEL).

#### WHEELS AND SUSPENSION

Alloy wheels, four 7J x 19" 'Suzuka' with 225/40 R19 93W low rolling resistance tyres and anti-theft wheel bolts Sports suspension, lowered

#### EXTERIOR

Body-coloured rear roof spoiler 'R-Line' styling pack – 'R-Line' design front and rear bumpers, black wheel arch extensions, body-coloured side skirts Unique 'R-Line' badging

#### INTERIOR

Aluminium-look pedals

Black rooflining and sun visors Carpet mats, front and rear with contrast

stitching Leather trimmed three-spoke multifunction steering wheel with

contrast stitching and aluminium inserts with 'R-Line' logo Paddle shift on steering wheel

(auto DSG only)

Seating

- Upholstery - 'Carbon Flag' cloth

 Front sports seats with 'R-Line' logo on seat backrest

- Heated front seats (not R models) Shadow Steel decorative inserts in dash and door panels

Unique 'R-Line' door sill protectors

COMFORT AND CONVENIENCE Heated windscreen washer jets (not R models)

DRIVER'S ASSISTANCE

Low washer fluid warning light (not R models) Progressive steering



The specifications listed are for information purposes only as our products are continually updated and changes may be made to the specifications at any time. If you require any specific feature, please consult your authorised Volkswagen retailer who is regularly updated with any change in specification. Specifications are subject to change without notice.

| The T-Roc | Model prices | Standard<br>equipment | Infotainment<br>and connectivity | Factory-fitted options | The T-Roc<br>Design | Accessories | Alloy wheels | Paint and roof options | Upholstery | Combinations | Dimensions | VED and<br>additional<br>'On the road' | Environmental<br>information | AdBlue <sup>®</sup> |
|-----------|--------------|-----------------------|----------------------------------|------------------------|---------------------|-------------|--------------|------------------------|------------|--------------|------------|--|------------------------------|---------------------|
|           |              |                       |                                  |                        |                     |             |              |                        |            |              |            | costs                                  |                              |                     |
|           |              |                       |                                  |                        |                     |             |              |                        |            |              |            |  |                              |                     |



# The T-Roc R.

There's no mistaking the sports characteristics of the stylish T-Roc R. From the sporty body-coloured bumpers and distinctive radiator grille bearing the 'R' logo, to the rear 'Black' diffuser with twin chrome exhaust tailpipes left and right. Widened wheel arches surround the 19 inch 'Pretoria' alloy wheels and perfectly complement the 'Black' brake callipers complete with 'R' logo – it's all about performance. The interior exudes a motorsport feeling, with ambient lighting, 'Gloss Black' décor, and the 'R' motif synonymous with power, on the door sill protectors, front seat backrests and leather trimmed multifunction sports steering wheel.





### Additional items of standard equipment: R (over R-Line)

#### WHEELS AND SUSPENSION

Alloy wheels, four 8J x 19" 'Pretoria' with 235/40 R19 tyres and anti-theft wheel bolts

'R' sports suspension, lowered

#### EXTERIOR

'Black' brake callipers with 'R' logo LED daytime running lights set into front bumper (in lieu of front fog lights) Matt-chrome effect door mirrors 'R' styling pack – uniquely shaped front

and rear bumpers, rear roof spoiler and side sills

Rear diffuser in 'Black' with twin chrome exhaust tailpipes, left and right Unique 'R' badging

#### DRIVER'S ASSISTANCE

Driving profile selection – Race mode Four wheel drive – 4MOTION

#### SAFETY AND SECURITY Unique 'R' design key

Unique 'R' design ke

#### INTERIOR

Carpet mats, front and rear with grey contrast stitching

Leather trimmed three-spoke multifunction steering wheel with grey contrast stitching and aluminium inserts with 'R' logo

'Gloss Black' decorative inserts in dash, centre console and door panels

Seating

- Upholstery 'Race' cloth
- Front sports seats with embroidered 'R' logo

Stainless steel pedals – brake and accelerator

Unique 'R' door sill protectors

Unique 'R' gear lever knob

Unique 'R' instrument cluster







The specifications listed are for information purposes only as our products are continually updated and changes may be made to the specifications at any time. If you require any specific feature, please consult your authorised Volkswagen retailer who is regularly updated with any change in specification. Specifications are subject to change without notice.





# Driver's assistance systems.

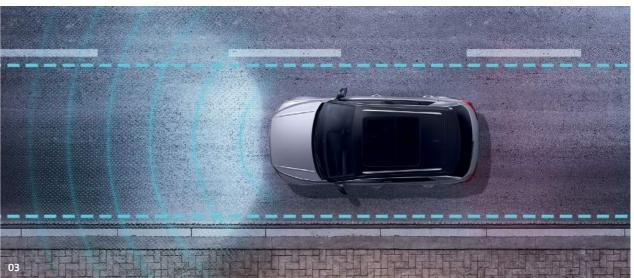


**01 Progressive steering** in the T-Roc gives you better control when driving at higher speeds and additional comfort in everyday use. The progressive gear ratio reduces steering work, making it easier to park and increasing driving dynamics on winding roads. Standard on R-Line and R models and optional on SE, Design, Black Edition and SEL models as part of the optional Dynamic Chassis Control (DCC) and Sports suspension.

**02 PreCrash preventive occupant protection** recognises dangerous driving situations and automatically takes measures to help protect vehicle occupants, tensioning the front seat belts, closing the electric windows, shutting the optional panoramic sunroof, if fitted, and deploying the brakes. Optional on all models.

**03** Lane Assist is a camera controlled warning system that alerts you if your vehicle drifts out of its lane, helping to reduce the chance of an accident and making long motorway journeys safer. Using a camera located in the rear-view mirror unit, it monitors the road markings and prevents unintentional lane deviations. The system only intervenes if the indicators are not used, so if you decide to change lanes and indicate, the intelligent system recognises this and switches off. Standard on all models.






#### Images shown are for illustration purposes only and may not necessarily reflect UK specification.

|           | 1            |           |          |                  |                |                |           |             |              |              |            |              |            |               |               |                     |                            |                | 1            |  |
|-----------|--------------|-----------|----------|------------------|----------------|----------------|-----------|-------------|--------------|--------------|------------|--------------|------------|---------------|---------------|---------------------|----------------------------|----------------|--------------|--|
| The T-Roc | Model prices | Standard  | Driver's | Infotainment     | We Connect Go® | Factory-fitted | The T-Roc | Accessories | Alloy wheels | Paint and    | Upholstery | Combinations | Dimensions | VED and       | Environmental | AdBlue <sup>®</sup> | CO <sub>2</sub> emissions, | Company car    | Volkswagen   |  |
|           |              | equipment | systems  | and connectivity |                | options        | Design    |             |              | roor options |            |              |            | 'On the road' | information   |                     | Bands with                 | and comparison | service plan |  |
|           |              |           | • •      |                  |                |                |           |             |              |              |            |              |            | costs         |               |                     | optional wheels            |                |              |  |









01 The Front Assist monitoring system combines Predictive Pedestrian Protection with City Emergency Braking, alerting you if it detects vehicles or pedestrians at the edge of the road or on the carriageway, via acoustic and optical signals, as well as a gentle application of the brakes. The system even performs an emergency stop should the distance become critical, helping to protect other road users and possibly avert potential accidents. Standard on all models.


02 Front and rear parking sensors assist parking manoeuvres by emitting both audible and visual signals, alerting the driver to any obstacles in the way. The closer you are to an obstacle the faster the sound frequency, while an optical parking display indicates your position in relation to obstacles on the screen of the vehicle's infotainment system. Standard on SE models and above, and optional on S models.

03 All 4MOTION models feature 4MOTION Active Control which allows you to adapt your T-Roc to suit the weather and road conditions ahead. Choose from four driving modes including On road, Off-road, Off-road Individual and Snow, enabling you to find the optimum choice of driving mode wherever your adventures may take you. Standard on all 4MOTION models.

04 The electric tailgate opens easily and conveniently, either from the driver's seat or using the remote control key. You can also adjust the opening height so it doesn't strike a low ceiling. Once everything is stowed, simply press a button in the tailgate and it closes automatically. Optional on SE, Black Edition, Design, SEL, R-Line and R models.

05 The Park Assist system not only makes parallel parking easier, but also helps you reverse park into a space at 90 degrees to the kerb. Using ultrasonic sensors, Park Assist will detect a parking space large enough for either bay or parallel parking. Once the vehicle is in reverse, all the driver has to do is operate the accelerator and brake and keep a lookout, while the T-Roc steers itself into its chosen space. Optional on SE, Black Edition, Design, SEL and R-Line models.





The T-Roc Model prices

Standard equipment Infotainment We Connect Go® Factory-fitted

.

The T-Roc Accessories Design

options

Allov wheels

Paint and Upholsterv roof options

VED and Environmental information additional 'On the road' costs

AdBlue<sup>®</sup>

CO. emissions Company car Volkswagen BIK % and VED taxation chart service and Bands with and comparison service plan optional wheels

# All-new interactive dashboard.

Enjoy all the benefits of an interactive, digital dashboard thanks to a host of standard and optional equipment. The Active Info Display allows you to customise menus as you wish, while the Discover Navigation touch-screen infotainment system keeps you connected and informed, furthermore the powerful beats soundpack delivers exceptional acoustics.



**01** The **Composition Media infotainment system** is equipped with an 8.0 inch colour touch-screen, DAB digital radio receiver, Multi Device Interface (MDI), single CD player, SD card reader and USB connection. It allows music playback from MP3, WMA and AAC files, simultaneous pairing of two compatible mobile devices, SMS functionality (when stationary and on compatible Android smartphones only), Bluetooth telephone and audio functionality<sup>1</sup>, and provides driver tips and journey analysis via the 'Think Blue. Trainer.' Six speakers, situated to the front and rear, make sure excellent acoustics are delivered on every journey. Standard on S, SE, Black Edition and Design models.

**02** The **Discover Navigation infotainment system with Car-Net 'Guide and Inform' and Car-Net 'Security & Service'** builds upon the impressive Composition Media infotainment system, but with additional features enabling you to easily manage not only your music, but also navigation data and a broad range of vehicle information. The system offers preloaded European navigation data, 2D/3D map view which can be easily followed on the 8.0 inch colour touch-screen, three calculated route choices (Fast, Short and Eco), dynamic navigation based on TMC+, branded points of interest, Speed Limit Display<sup>2</sup> and 3-years Car-Net 'Guide and Inform'<sup>3</sup> access makes it possible to integrate 'traffic information online' into route guidance and transfer public and personal points of interest to the navigation system. The service also includes information for fuel location, weather and news feeds. Car-Net 'Security & Service'<sup>4</sup> acts as your personal assistant supporting you in every driving situation and providing you with all the key information you need regarding your mobility. An integrated SIM-card provides continuous connectivity and interaction between the driver, vehicle and Volkswagen's call centre or server. Standard on SEL models and above and optional on S, SE, Black Edition and Design models.

**03** The **Active Info Display** provides a 10.3 inch high-resolution TFT dash display with customisable menus that can be configured as you wish, providing such information as detailed driving data, graphic displays of your driver assistance systems, and, when used in conjunction with the Discover Navigation system, large map display <sup>5</sup>. Standard on SEL models and above and optional on SE, Black Edition and Design models.

**04** The **beats soundpack** delivers just the right amount of bass. Inspired by Dr Dre, it includes six speakers, a subwoofer and an eight channel digital amplifier with Digital Signal Processor (DSP), delivering 400 watt output with Dolby Pro Logic surround sound. It's controlled via your infotainment or navigation system and displays a beats welcome screen when switching on. Optional on SE, Black Edition, Design, SEL, R-Line and R models.



04

- 1 Devices must be Bluetooth HFP (Hands Free Profile) compatible, please contact your authorised Volkswagen retailer for specific phone compatibility.
- 2 Speed Limit Display only reflects national speed limits and does not show temporary speed limit restrictions, or where permanent changes to speed limits are made in-between map updates.
- 3 Car-Net 'Guide and Inform' services are accessed via a compatible mobile device. Please see www.volkswagen.co.uk for more information. The use of 'Guide and Inform' services entails exchanging large volumes of data. As such, we strongly recommend that you sign-up for a flat rate data plan with your mobile network provider. After the initial
- 3-year Car-Net contract, an annual subscription is chargeable for the continuation of Car-Net 'Guide and Inform' services.
   Use of Car-Net 'Security & Service' is governed in a separate Contract concluded online with Volkswagen. To use the free Car-Net app you will need a smartphone with iOS or Android operating system and a SIM-card with a data option. Depending on your mobile tariff, sending and receiving data online may incur additional charges (e.g. roaming charges), particularly if you are using Car-Net abroad. For more information on Car-Net Security & Service, go to www.volkswagen.
- co.uk/technology/car-net/security-and-service or contact your Volkswagen retailer.
   5 Please note: When the navigation map is displayed in the Active Info Display in conjunction with the Discover Navigation infotainment system, the navigation map cannot be displayed on the Discover Navigation's infotainment touch-screen.

nt We Connect Go<sup>®</sup> Factory-fitted The T-Roc Allov wheels Model prices Standard Accessories Paint and Upholsterv VED and Environmental AdBlue CO. emissions Company car Volkswager equipment assistance options Design roof options BIK % and VED taxation chart information additional service and 'On the road Bands with and comparison service plar ntional wheels



# Cutting-edge connectivity.

The T-Roc is a pioneer not only in terms of design, but technology too. Cutting-edge connectivity ensures it's never been easier to integrate your mobile devices, whether you're looking to charge your smartphone or stay connected, and there's a wide range of online services and apps available via your smartphone and Volkswagen Car-Net.



**O1 Car-Net 'Security & Service**<sup>1 a</sup> acts as your personal assistant supporting you in every driving situation and providing you with all the key information you need regarding your mobility. An integrated SIM-card provides continuous connectivity and interaction between the driver, vehicle and Volkswagen's call centre or server. In the event of an accident, should the driver activate the 'eCall' button or the airbags are deployed triggering the 'eCall' service, Volkswagen's Emergency Centre will be contacted directly. Key information such as the condition and location of the vehicle will be sent to emergency response units. In the event of minor incidents, the 'Automatic accident notification' can send location and vehicle details to the Volkswagen Emergency Centre should the driver wish. Additional data is also shared including details of 'Car breakdown', 'Vehicle health report' and 'Service schedule' ensuring your vehicle's information is always up to date. Image shown features optional panoramic sunroof.

The service also allows vehicle information to be accessed via the Car-Net Portal or Car-Net app, via a laptop or smartphone, from the comfort of your home or even the office. Information such as 'Driving data', the status of 'Doors and lights', 'Area alert', 'Speed alert', remote control of 'Horn and hazard lights', 'Parking position' and 'Online anti-theft alarm' can be easily accessed and monitored – 3-year subscription included. Standard on SEL models and above and optional on S, SE, Black Edition and Design models.

**02** Depending on which smartphone you have, you can connect **Car-Net 'App-Connect'**<sup>2</sup> via USB connection to one of three interfaces: Apple 'CarPlay', Google 'Android Auto' or 'MirrorLink'<sup>TM</sup>, allowing your smartphone display to be 'mirrored' on the infotainment touch-screen and giving access to your favourite smartphone functions, such as music, messages, phone and news. Volkswagen apps such as 'Think Blue. Trainer.', 'Shared Audio', 'Drive & Track' or 'My Guide' can help to make your journey more pleasant and interesting by providing useful tips on driving your car, parking opportunities and even where to find the closest café. Volkswagen apps are only available with compatible smartphones. Please consult www.volkswagen.co.uk to check smartphone compatibility. Usage of certified apps only while driving. Standard on SE models and above, and optional on S models. Image shown features optional Discover Navigation infotainment system.

**03** Car-Net 'Guide and Inform'<sup>3</sup> gives you online access to a wide range of useful information, such as weather, exciting destinations in your surrounding area, or the next petrol station. You can also receive the latest traffic information with recommendations for avoiding congestion or news and weather feeds from the Internet. Car-Net 'Guide and Inform' is standard on the Discover Navigation infotainment system.



1 Use of Car-Net 'Security & Service' is governed in a separate Contract concluded online with Volkswagen. To use the free Car-Net app you will need a smartphone with iOS or Android operating system and a SIM-card with a data option. Depending on your mobile tariff, sending and receiving data online may incur additional charges (e.g. roaming charges), particularly if you are using Car-Net abroad. For more information on Car-Net Security & Service, go to www.volkswagen.co.uk/technology/car-net/security-and-service or contact your Volkswagen retailer.

2 Only operable in conjunction with compatible smartphones including iPhone 5 and above. Please see www.volkswagen.co.uk to check smartphone compatibility.

3 Car-Net 'Guide and Inform' services are accessed via a compatible mobile device. Please see www.volkswagen.co.uk for more information. The use of 'Guide and Inform' services entails exchanging large volumes of data. As such, we strongly recommend that you sign-up for a flat rate data plan with your mobile network provider. After the initial 3-year Car-Net contract, an annual subscription is chargeable for the continuation of Car-Net 'Guide and Inform' services.

| The T-Roc | Model prices | Standard<br>equipment | Driver's<br>assistance<br>systems | Infotainment<br>and connectivity | We Connect Go® | Factory-fitted options | The T-Roc<br>Design | Accessories | Alloy wheels | Paint and roof options | Upholstery | Combinations | Dimensions | VED and<br>additional<br>'On the road' | information | BIK % and VED   | Company car<br>taxation chart<br>and comparison | service and |  |
|-----------|--------------|-----------------------|-----------------------------------|----------------------------------|----------------|------------------------|---------------------|-------------|--------------|------------------------|------------|--------------|------------|--|-------------|-----------------|---|-------------|--|
|           |              |                       |                                   | • •                              |                |                        |                     |             |              |                        |            |              |            | costs                                  |             | optional wheels |   |             |  |





# We Connect Go®

# All your car's information. All in one place.

We Connect Go is the easy way to connect your T-Roc to your smartphone. It relays everything you need to know,

from service information and fuel consumption, parking location and helpful tips on driving more economically.

### Welcome on board.

Getting started is easy. Follow these simple steps to find out how We Connect Go<sup>®</sup> can provide you with help and information

#### Step 1

Download the free We Connect Go<sup>®</sup> App to your smartphone from the App Store for iOS, or Google Play Store for Android.

Step 2

Step 3 Put the DataPlug onto the diagnostic port that you'll find below the steering wheel.

DataPlug

Step 4 Connect via Bluetooth.

Step 5

The T-Roc



#### My Volkswagen.

The overview of key information about your car such as service and maintenance intervals, warning message displays, fuel level and mileage.



### Trips.

This feature shows detailed map views, trip details, statistics, and the cost of each trip. You can categorise all trips into either business or private, and all of this can be downloaded to your desktop if required.

### Driving style.

This feature can help save you money, analysing and evaluating all the elements of the engine and braking performance, combined with your driving style to give you tips on how to be even more efficient when driving.

### Parking space.

The app automatically remembers where you've parked. And while you're away from your car, it'll show you how long you've been parked for.

### Fuel monitor.

Everything you need to know about your vehicle's fuel consumption and costs. It even tracks your fuel stops, especially useful if you use your car for business purposes.



### Service partner.

Wherever you are, you can see exactly where your nearby retailers are and be navigated to the nearest one. And if you need to call them, the app will put you straight through.



### Assistance call.

Just press and call Volkswagen's 24-hour helpline where you'll be put straight through to Customer Service. And if you're not sure where you are, don't worry, it transmits your location directly to them.



### Challenges.

This feature helps you meet efficiency and driving style targets. Collect points and trophies as you move through the tasks and discover hidden bonus challenges to help keep you improving your scores.

Company car

and comparison

Volkswagen

service and

service plan

For a list of all compatible models and for more information visit www.vwconnect.com

Infotainment We Connect Go® Factory-fitted The T-Roc Accessories Alloy wheels Paint and Upholstery VED and AdBlue<sup>®</sup> Model prices Standard Driver's Combinations Dimensions Environmental CO. emissions. roof options assistance and connectivity options Design information BIK % and VED taxation chart equipment additiona 'On the road Bands with ptional wheels



| WHEELS AND SUSP                              | ENSION  | S           | SE          | Black Editior | Design      | SEL         | R-Line      | R           | Basic RRP £<br>Excluding<br>VAT | Total RRP £<br>Including<br>VAT |
|--|---|-------------|-------------|---------------|-------------|-------------|-------------|-------------|---------------------------------|---------------------------------|
| 17" 'Kulmbach' Adamantium Silver             | Four 7J x 17" 'Kulmbach' Adamantium Silver with 215/55 R17 94V tyres and anti-theft wheel bolts   | -           | 0           | -             | -           | -           | -           | -           | 120.83                          | 145.00                          |
| 17" 'Mayfield'                               | Four 7J x 17" 'Mayfield' with 215/55 R17 94V low rolling resistance tyres and anti-theft wheel bolts  | -           | 0           | -             | •           | -           | -           | -           | 120.83                          | 145.00                          |
| 17" 'Mayfield' Gloss Black                   | Four 7J x 17" 'Mayfield' Gloss Black diamond-turned with 215/55 R17 94V low rolling resistance tyres and anti-theft wheel bolts   | -           | 0<br>-      | -             | -<br>0      | -           | -           | -<br>-      | 154.17<br>37.50                 | 185.00<br>45.00                 |
| 18" 'Montego Bay'                            | Four 7J x 18" 'Montego Bay' diamond-turned with 215/50 R18 92W low rolling resistance tyres and anti-theft wheel bolts  | -<br>-<br>- | 0<br>-<br>- | -<br>-<br>-   | -<br>0<br>- | -<br>-<br>0 | -<br>-<br>- | -<br>-<br>- | 450.00<br>337.50<br>120.83      | 540.00<br>405.00<br>145.00      |
| 18" 'Arlo' Sterling Silver                   | Four 7J x 18" 'Arlo' Sterling Silver with 215/50 R18 92W low rolling resistance tyres and anti-theft wheel bolts  |             | 0<br>-      | -             | -<br>0      | -           | -           |             | 437.50<br>337.50                | 525.00<br>405.00                |
| Dynamic Chassis Control (DCC)                | Variable suspension settings. Choice of three settings: Sport, Comfort and Normal.<br>Includes progressive steering and Driving profile selection. <i>Not in conjunction with sports suspension</i> | -           | 0           | 0             | 0           | -           | -           | -           | 895.83                          | 1,075.00                        |
|  | Variable suspension settings. Choice of three settings: Sport, Comfort and Normal.<br>Includes progressive steering and Driving profile selection. <i>Not in conjunction with sports suspension</i> | -           | -           | -             | -           | 0           | 0           | -           | 745.83                          | 895.00                          |
|  | Variable suspension settings. Choice of three settings: Sport, Comfort and Normal.<br>Includes progressive steering and Driving profile selection. <i>Not in conjunction with sports suspension</i> | -           | -           | -             | -           | -           |             | 0           | 579.17                          | 695.00                          |
| Sports suspension                            | Lowered suspension, including progressive steering. Not in conjunction with Dynamic Chassis Control (DCC)   | -           | 0           | 0             | 0           | 0           | •           | •           | 337.50                          | 405.00                          |
| 'Akrapovič' titanium<br>sport exhaust system | Low density and high strength titanium sport exhaust system saving 7kg in weight, with round twin tailpipes left and right,<br>and valve control system   | -           | -           | -             | -           | -           | _           | 0           | 2,500.00                        | 3,000.00                        |

Choosing larger alloy wheels than standard, as an option, may result in increased fuel consumption as well as higher CO<sub>2</sub> emissions and subsequently increased Vehicle Excise Duty (VED) band, and BIK rates paid by company car drivers may increase. This is due to the fact that larger wheels have both more aerodynamic drag and more mechanical drag, resulting in increased rolling resistance and increased wind resistance. As a result, the VED band that the vehicle falls into may increase from its original VED band when fitted with standard size wheels. In some instances, the recommended 'On the road' retail price paid for the vehicle may increase as a result of the increased VED rate. Please refer to CO<sub>2</sub> emissions, BIK % and VED Bands with optional wheels section.

• Standard equipment • O Optional equipment - Not available. Factory-fitted options are subject to availability and extended delivery.

Volkswagen UK may change RRPs at any time (this includes where there are government changes in regulation and/or legislation). There may be a delay to any RRP displaying correctly on our materials. Always obtain prices from your chosen authorised Volkswagen retailer.

| The T-Roc | Model prices | Standard<br>equipment | Driver's<br>assistance<br>systems | Infotainment<br>and connectivity | We Connect Go <sup>⊗</sup> | Factory-fitted<br>options | The T-Roc<br>Design | Accessories | Alloy wheels | Paint and roof options | Upholstery | Combinations | Dimensions | VED and<br>additional<br>'On the road' | Environmental<br>information | AdBlue® | CO <sub>2</sub> emissions,<br>BIK % and VED<br>Bands with | Company car<br>taxation chart<br>and comparison | Volkswagen<br>service and<br>service plan |
|-----------|--------------|-----------------------|-----------------------------------|----------------------------------|----------------------------|---------------------------|---------------------|-------------|--------------|------------------------|------------|--------------|------------|--|------------------------------|---------|---|---|---|
|           |              |                       |                                   |                                  |                            | • • • • • •               |                     |             |              |                        |            |              |            | costs                                  |                              |         | optional wheels   |   |   |



| PAINT   |  | S | SE | Black Editio | Design | SEL | R-Line | R | Basic RRP £<br>Excluding<br>VAT | Total RRP £<br>Including<br>VAT |
|---|--|---|----|--------------|--------|-----|--------|---|---------------------------------|---------------------------------|
| Non-Metallic                                      | Urano Grey   | 0 | 0  | 0            | 0      | 0   | 0      | - | No cost op                      | otion                           |
|   | Pure White   | - | -  | -            | -      | -   | -      | 0 | No cost op                      | otion                           |
|   | Pure White   | 0 | 0  | 0            | 0      | 0   | 0      | - | 300.00                          | 360.00                          |
|   | Flash Red  | 0 | 0  | 0            | 0      | 0   | 0      | 0 | 300.00                          | 360.00                          |
| Metallic and Pearl Effect                         | Energetic Orange, Ravenna Blue, Turmeric Yellow, Atlantic Blue, White Silver, Indium Grey, Deep Black  | 0 | 0  | 0            | 0      | 0   | 0      | - | 495.83                          | 595.00                          |
|   | Energetic Orange, Turmeric Yellow, White Silver, Indium Grey, Deep Black   | - | -  | -            | -      | -   | -      | 0 | 495.83                          | 595.00                          |
| Metallic Signature                                | Lapiz Blue   | - | -  | -            | -      | -   | -      | 0 | 541.67                          | 650.00                          |
| Two-tone roof – black                             | Black roof, A-pillar and door mirror housings  | - | 0  | -            | -      | 0   | 0      | - | 354.17                          | 425.00                          |
|   | Black roof and A-pillar  | - | -  | 0            | -      | -   | -      | 0 | 354.17                          | 425.00                          |
| Two-tone roof – Pure White,<br>Black or Flash Red | Pure White, Black or Flash Red roof, A-pillar and door mirror housings. Please refer to the <i>Paint and Combinations section</i> , or visit www.volkswagen.co.uk for full details of roof paint colour availability | - | -  | -            | 0      | -   | -      | - | No cost op                      | otion                           |

Please refer to Paint and Combinations section, or visit www.volkswagen.co.uk for full availability of paint colours.

### **STYLE PACKS**

| Dashpad pack | Customisable dashpads in Ravenna Blue or Turmeric Yellow. Please refer to the <i>Paint and Combinations section</i> , or visit www.volkswagen.co.uk for full details of dashpad paint colour availability  | - | - | - | 0 | - | - | - | No cost op | otion  |
|--------------|--|---|---|---|---|---|---|---|------------|--------|
|              | Customisable dashpads in Lapiz Blue. Please refer to the Paint and Combinations pages in the current brochure,<br>or visit www.volkswagen.co.uk for full details of dashpad paint colour availability  | - | - | - | - | - | - | 0 | 95.83      | 115.00 |
| Sport pack   | Front sport seats in Titan Black/Anthracite with Red contrast stitching. Choice of Caribou Grey or Flash Red decorative inserts<br>in dash and door panels, leather trimmed three-spoke multifunction steering wheel with Red contrast stitching, Anthracite<br>rooflining, stainless steel pedals and red brake callipers | - | - | - | - | 0 | - | - | 245.83     | 295.00 |

• Standard equipment • O Optional equipment - Not available. Factory-fitted options are subject to availability and extended delivery.

Volkswagen UK may change RRPs at any time (this includes where there are government changes in regulation and/or legislation). There may be a delay to any RRP displaying correctly on our materials. Always obtain prices from your chosen authorised Volkswagen retailer.

|  | equipment | assistance | Infotainment<br>and connectivity | Factory-fitted<br>options | The T-Roc<br>Design | Accessories | Alloy wheels | Paint and roof options | Upholstery | Combinations | Dimensions | VED and<br>additional<br>'On the road' | Environmental<br>information | AdBlue <sup>®</sup> | BIK % and VED   | taxation chart | Volkswagen<br>service and<br>service plan |
|--|-----------|------------|----------------------------------|---------------------------|---------------------|-------------|--------------|------------------------|------------|--------------|------------|--|------------------------------|---------------------|-----------------|----------------|---|
|  |           |            |                                  | • • • • • •               |                     |             |              |                        |            |              |            | costs                                  |                              |                     | optional wheels |                |   |

| EXTERIOR                           |  | S | SE | Black Edition | Design | SEL | R-Line | R | Basic RRP £<br>Excluding<br>VAT | Total RRP £<br>Including<br>VAT |
|------------------------------------|--|---|----|---------------|--------|-----|--------|---|---------------------------------|---------------------------------|
| Front fog lights                   | With static cornering function   | 0 | 0  | 0             | 0      | •   | •      | - | 220.83                          | 265.00                          |
| LED headlights                     | LED dipped and main beam headlights with automatic range adjustment including separate unique signature LED daytime<br>running lights  | 0 | 0  | •             | 0      | •   | •      | • | 754.17                          | 905.00                          |
| Rear tinted glass                  | Rear tinted glass from B-pillar backwards, approx. 65% tinted  | 0 | 0  | •             | •      | •   | •      | • | 195.83                          | 235.00                          |
| Roof rails, black                  |  | 0 | •  | •             | •      | -   | -      | - | 162.50                          | 195.00                          |
| Roof rails, silver anodised        |  | - | 0  | -             | 0      | •   | •      | • | 125.00                          | 150.00                          |
| Removal of roof rails <sup>1</sup> |  | - | 0  | 0             | 0      | 0   | 0      | 0 | No cost o                       | ption                           |
| Towbar – removable                 | With 13-pin connection and 12 electrified poles providing vehicle lighting plus additional power supply for caravan auxiliary battery charger, internal trailer lighting and fridge. <i>Maximum towing weight</i> <sup>2</sup> depending on engine | - | 0  | 0             | 0      | 0   | 0      | 0 | 620.83                          | 745.00                          |

1 Not in conjunction with panoramic sunroof. 2 Maximum towing weight is dependent on vehicle specific equipment. The exact towing weights of individually configured vehicles, if required, must be obtained from the manufacturer before the purchase order is completed.

### INTERIOR

| Carpet mats   | Front and rear   | 0 | 0 | 0 | 0 | 0 | • | • | 70.83    | 85.00    |
|---|--|---|---|---|---|---|---|---|----------|----------|
| Lumbar support for driver's<br>and front passenger's seat |  | - | 0 | 0 | 0 | 0 | 0 | • | 58.33    | 70.00    |
|   | Three-spoke steering wheel including leather trimmed gear knob   | 0 | • | • | • | • | • | - | 370.83   | 445.00   |
| trimmed   | Including paddle shift for DSG gearbox. Only in conjunction with DSG gearbox   | - | 0 | 0 | 0 | 0 | • | • | 162.50   | 195.00   |
| Steering wheel – heated multifunction                     | Three-spoke heated steering wheel including leather trimmed gear knob  | - | 0 | - | 0 | 0 | - | - | 112.50   | 135.00   |
| leather trimmed <sup>1</sup>                              | Three-spoke heated steering wheel including leather trimmed gear knob. Including paddle shift for DSG gearbox.<br>Only in conjunction with DSG gearbox | - | 0 | - | 0 | 0 | _ | - | 266.67   | 320.00   |
| Upholstery – 'Vienna' leather <sup>2</sup>                | 'Vienna' leather upholstery including heated front sports seats with manually adjustable lumbar support  | - | 0 | 0 | 0 | - | - | - | 1,883.33 | 2,260.00 |
|   |  | - | - | - | - | 0 | - | - | 1,554.17 | 1,865.00 |
| Upholstery – 'Carbon/Nappa' leather <sup>2</sup>          | 'Carbon/Nappa' leather upholstery including heated front sports seats with embroidered 'R' logo and manually<br>adjustable lumbar support              | - | _ | - | - | - | - | 0 | 1,795.83 | 2,155.00 |

1 Must be ordered in conjunction with Winter pack or leather upholstery. 2 Some parts of leather interior will contain artificial leather.

• Standard equipment • O Optional equipment - Not available. Factory-fitted options are subject to availability and extended delivery.

Volkswagen UK may change RRPs at any time (this includes where there are government changes in regulation and/or legislation). There may be a delay to any RRP displaying correctly on our materials. Always obtain prices from your chosen authorised Volkswagen retailer.

| The T-Roc | Model prices | Standard<br>equipment | Driver's<br>assistance<br>systems | Infotainment<br>and connectivity | We Connect Go <sup>⊗</sup> | Factory-fitted<br>options | The T-Roc<br>Design | Accessories | Alloy wheels | Paint and roof options | Upholstery | Combinations | Dimensions | VED and<br>additional<br>'On the road' | Environmental information | AdBlue® | CO <sub>2</sub> emissions,<br>BIK % and VED<br>Bands with | Company car<br>taxation chart<br>and comparison | Volkswagen<br>service and<br>service plan |
|-----------|--------------|-----------------------|-----------------------------------|----------------------------------|----------------------------|---------------------------|---------------------|-------------|--------------|------------------------|------------|--------------|------------|--|---------------------------|---------|---|---|---|
|           |              |                       |                                   |                                  |                            | • • • • • •               |                     |             |              |                        |            |              |            | costs                                  |                           |         | optional wheels   |   |   |



| IN-CAR ENTERTAIN   | MENT AND COMMUNICATIONS  | S | SE | Black Edition | Design | SEL | R-Line | Я | Basic RRP £<br>Excluding<br>VAT | Total RRP £<br>Including<br>VAT |
|--|--|---|----|---------------|--------|-----|--------|---|---------------------------------|---------------------------------|
| beats soundpack  | Including 8 channel digital amplifier, subwoofer, 400 watt output and 6 speakers.<br>Space and weight saver spare wheel in lieu steel space saver spare wheel  | - | о  | 0             | о      | 0   | 0      | 0 | 354.17                          | 425.00                          |
| Car-Net 'App-Connect'  | Combined functionality of Apple 'CarPlay', Google 'Android Auto' and 'MirrorLink' <sup>™</sup> allowing 'mirroring' of smartphone display<br>on the infotainment touch-screen via USB connection. Display and operation of certified apps including audio and voice control<br>(if supported by the app). Usage of certified apps only while driving. <i>Only operable in conjunction with compatible smartphones</i><br><i>including iPhone 5 and above. Please see www.volkswagen.co.uk to check smartphone compatibility</i>  | 0 | •  | •             | •      | •   | •      | • | 145.83                          | 175.00                          |
| Car-Net 'Security & Service'   | Car-Net 'Security and Service' provides continuous interaction between the driver, vehicle and Volkswagen, via integrated SIM-card connectivity. Driver and vehicle integration with Volkswagen call centre or server for: 'eCall' – Emergency call service for SOS calls to emergency response incl. Automatic accident notification, Car breakdown, Vehicle health report and Service schedule. Driver and vehicle integration via Car-Net Portal or Car-Net app for: Driving data, Doors and lights, Area alert, Speed alert, Horn and hazard lights, Parking position and Online anti-theft alarm – 3-year subscription. <i>Includes online navigation software updates, enabling you to download the latest map data. Please contact your authorised Volkswagen retailer for full details</i> | 0 | 0  | 0             | 0      | •   | •      | • | 295.83                          | 355.00                          |
| Discover Navigation touch-screen<br>navigation/infotainment system<br>with Car-Net 'Guide and Inform' <sup>1</sup> | 8.0" colour touch-screen control system for navigation, CD and radio functions. Preloaded European navigation data, 2D/3D map<br>view, three calculated routes (Fast, Short, Eco), dynamic navigation based on TMC+, branded points of interest and Speed Limit<br>Display <sup>2</sup> . 3-years Car-Net 'Guide and Inform' access providing online access to a range of useful information such as traffic, fuel<br>pricing, weather and news feeds. Includes online navigation software updates, enabling you to download the latest map data.<br>Please contact your authorised Volkswagen retailer for full details   | 0 | 0  | 0             | 0      | •   | •      | • | 662.50                          | 795.00                          |
| Voice activation   | Spoken voice commands for telephone and navigation functions (when fitted)   | - | 0  | 0             | 0      | •   | •      | • | 170.83                          | 205.00                          |

1 Car-Net 'Guide and Inform' services are accessed via a compatible mobile device. Please see www.volkswagen.co.uk for more information. The use of 'Guide and Inform' services entails exchanging large volumes of data. As such, we strongly recommend that you sign-up for a flat rate data plan with your mobile network provider. After the initial 3-year Car-Net contract, an annual subscription is chargeable for the continuation of Car-Net 'Guide and Inform' services. 2 Speed Limit Display only reflects national speed limits and does not show temporary speed limit restrictions, or where permanent changes to speed limits are made in-between map updates.

• Standard equipment • O Optional equipment - Not available. Factory-fitted options are subject to availability and extended delivery.

Volkswagen UK may change RRPs at any time (this includes where there are government changes in regulation and/or legislation). There may be a delay to any RRP displaying correctly on our materials. Always obtain prices from your chosen authorised Volkswagen retailer.

| The T-Roc | Model prices | Standard<br>equipment | Driver's<br>assistance<br>systems | Infotainment<br>and connectivity | We Connect Go® | Factory-fitted options | The T-Roc<br>Design | Accessories | Alloy wheels | Paint and roof options | Upholstery | Combinations | Dimensions | VED and<br>additional<br>'On the road' | Environmental<br>information | AdBlue® | CO <sub>2</sub> emissions,<br>BIK % and VED<br>Bands with | Company car<br>taxation chart<br>and comparison | Volkswagen<br>service and<br>service plan |
|-----------|--------------|-----------------------|-----------------------------------|----------------------------------|----------------|------------------------|---------------------|-------------|--------------|------------------------|------------|--------------|------------|--|------------------------------|---------|---|---|---|
|           |              |                       |                                   |                                  |                | • • • • • •            |                     |             |              |                        |            |              |            | costs                                  |                              |         | optional wheels   |   |   |





| SAFETY AND SECUR                           | ΙΤΥ   | S | SE | Black Edition | Design | SEL | R-Line | R | Basic RRP £<br>Excluding<br>VAT | Total RRP £<br>Including<br>VAT |
|--|---|---|----|---------------|--------|-----|--------|---|---------------------------------|---------------------------------|
| Alarm                                      | With remote central locking and interior protection   | 0 | •  | •             | •      | •   | •      | • | 225.00                          | 270.00                          |
| PreCrash preventive<br>occupant protection | Tensioning of the front seat belts, closing of electric windows, closing of optional panoramic sunroof and preconditioning of brake systems should a critical driving situation be detected | 0 | 0  | 0             | 0      | 0   | 0      | 0 | 125.00                          | 150.00                          |

### COMFORT AND CONVENIENCE

| Electric tailgate                  | Electrically operated opening and closing function cover   | -  | 0 | 0 | 0 | 0 | 0 | 0 | 279.17 | 335.00   |
|------------------------------------|--|----|---|---|---|---|---|---|--------|----------|
| Electrically foldable door mirrors | Electrically heated, adjustable and foldable door mirrors, including door mirror puddle lights and reverse activated<br>kerb-view adjustment on passenger's side | 0  | • | • | • | • | • | • | 100.00 | 120.00   |
| Keyless entry                      | Remote keyless entry using key fob including Start/Stop button on centre console   | -  | 0 | 0 | 0 | 0 | 0 | 0 | 329.17 | 395.00   |
| Panoramic sunroof                  | Electric, glass sliding/tilting including additional panoramic roof, rear  | O1 | 0 | 0 | 0 | 0 | 0 | 0 | 958.33 | 1,150.00 |
| Smoking pack                       | Cigarette lighter and ashtray in front   | 0  | 0 | 0 | 0 | 0 | 0 | 0 | 20.83  | 25.00    |
| Winter pack                        | Heated front seats, heated windscreen washer jets and low washer fluid warning light   | 0  | 0 | 0 | 0 | 0 | • | - | 250.00 | 300.00   |
|                                    | Heated front seats and heated windscreen washer jets   | I  | - | - | - | - | - | 0 | 250.00 | 300.00   |
| Winter pack in conjunction         | Heated windscreen washer jets and low washer fluid warning light   | -  | 0 | 0 | 0 | 0 | - | - | 41.67  | 50.00    |
| with leather upholstery            | Heated windscreen washer jets  | -  | - | - | - | - | - | 0 | 41.67  | 50.00    |

1 Must be ordered in conjunction with roof rails, black.

• Standard equipment • O Optional equipment - Not available. Factory-fitted options are subject to availability and extended delivery.

Volkswagen UK may change RRPs at any time (this includes where there are government changes in regulation and/or legislation). There may be a delay to any RRP displaying correctly on our materials. Always obtain prices from your chosen authorised Volkswagen retailer.

| The T-Roc Model prices Standard equipment | assistance and connectivity<br>systems | options     | Design | Ies Alloy wheels | Paint and roof options | Upholstery | Combinations | Dimensions | VED and<br>additional<br>'On the road' | Environmental<br>information | AdBlue∞ | BIK % and VED<br>Bands with | Company car<br>taxation chart<br>and comparison | Volkswagen<br>service and<br>service plan |
|---|--|-------------|--------|------------------|------------------------|------------|--------------|------------|--|------------------------------|---------|-----------------------------|---|---|
|   |  | • • • • • • |        |                  |                        |            |              |            | costs                                  |                              |         | optional wheels             |   |   |



| DRIVER'S ASSISTAN                                     | CE   | S | SE     | Black Edition | Design | SEL    | R-Line | Я      | Basic RRP £<br>Excluding<br>VAT | Total RRP £<br>Including<br>VAT |
|---|--|---|--------|---------------|--------|--------|--------|--------|---------------------------------|---------------------------------|
| Active Info Display                                   | 10.3" high resolution TFT dash display screen with customisable menus and information. In lieu of multifunction display. Please note: When the navigation map is displayed in the Active Info Display in conjunction with the Discover Navigation infotainment system, the navigation map cannot be displayed on the Discover Navigation's 8.0" touch-screen | - | ο      | 0             | 0      | •      | •      | •      | 358.33                          | 430.00                          |
| Driver Alert system                                   | Audible and visual fatigue detection system. Monitors driving behaviour and journey time to recommend when to take a break   | 0 | 0      | 0             | •      | •      | •      | •      | 20.83                           | 25.00                           |
| Driving profile selection                             | Choice of four preset modes: Eco, Normal, Sport or Individual modes. Individual mode allows manual settings for steering, drive and air conditioning settings. <i>Not in conjunction with Dynamic Chassis Control (DCC)</i>  | 0 | 0      | 0             | 0      | •      | •      | •      | 141.67                          | 170.00                          |
| High Beam Assist                                      | Automatic sensing for switching between dipped and main beam   | 0 | 0      | 0             | 0      | 0      | 0      | 0      | 129.17                          | 155.00                          |
| Parking sensors, front and rear                       | Ultrasonic, audible with optical parking display via vehicle's infotainment system   | 0 | •      | •             | •      | •      | •      | •      | 412.50                          | 495.00                          |
| Park Assist   | Sensor controlled steering aid to assist parallel or bay parking. Features optical parking display via vehicle's infotainment system   | - | 0      | 0             | 0      | 0      | 0      | -      | 137.50                          | 165.00                          |
| Rear-view camera                                      | Displayed via the vehicle's infotainment system display  | - | 0      | 0             | 0      | 0      | 0      | 0      | 154.17                          | 185.00                          |
| Side Assist Plus with rear traffic alert <sup>1</sup> | Radar sensor controlled warning system for lane changing and blind spots from speeds of 6mph and above. The system also sees fast approaching vehicles in adjacent lanes with visual warning via light in door mirror housing  | - | 0      | 0             | 0      | 0      | 0      | о      | 287.50                          | 345.00                          |
| Driver's Assistance Pack Plus<br>– DSG gearbox only   | Emergency Assist, driver intervention should sensors detect the driver is incapable of driving. Automatic hazard light activation while bringing the vehicle to a controlled stop within its lane  |   |        |               |        |        |        |        |                                 |                                 |
|   | High Beam Assist, automatic sensing for switching between dipped and main beam   |   |        |               |        |        |        |        |                                 |                                 |
|   | LED dipped and main beam headlights with automatic range adjustment including separate unique signature LED daytime<br>running lights  |   |        |               |        |        |        |        |                                 |                                 |
|   | Side scan, radar sensor controlled warning system for lane changing and blind spots with visual warning via light in door<br>mirror housing  |   |        |               |        |        |        |        |                                 |                                 |
|   | Traffic Jam Assist, camera and radar sensor controlled warning system to accelerate, brake and steer should the vehicle drift out of its lane, providing the driver's hands are on the wheel   | - | 0<br>- | 0<br>-        | 0<br>- | -<br>0 | -0     | -<br>0 | 904.17<br>170.83                | 1,085.00<br>205.00              |

1 Not in conjunction with Driver's Assistance Pack Plus.

• Standard equipment • O Optional equipment - Not available. Factory-fitted options are subject to availability and extended delivery.

Volkswagen UK may change RRPs at any time (this includes where there are government changes in regulation and/or legislation). There may be a delay to any RRP displaying correctly on our materials. Always obtain prices from your chosen authorised Volkswagen retailer.

| The T-Roc | Model prices | Standard<br>equipment | Driver's<br>assistance<br>systems | Infotainment<br>and connectivity | We Connect Go® | Factory-fitted options | The T-Roc<br>Design | Accessories | Alloy wheels | Paint and roof options | Upholstery | Combinations | Dimensions | VED and<br>additional<br>'On the road' | Environmental<br>information | AdBlue® | CO <sub>2</sub> emissions,<br>BIK % and VED<br>Bands with | Company car<br>taxation chart<br>and comparison | Volkswagen<br>service and<br>service plan |
|-----------|--------------|-----------------------|-----------------------------------|----------------------------------|----------------|------------------------|---------------------|-------------|--------------|------------------------|------------|--------------|------------|--|------------------------------|---------|---|---|---|
|           |              |                       |                                   |                                  |                | • • • • •              |                     |             |              |                        |            |              |            | costs                                  |                              |         | optional wheels   |   |   |

# Step out in style.

The T-Roc

Model prices

Standard

equipment

Driver's

assistance

systems

and connectivity

The T-Roc is designed to be noticed. Its sporty, modern exterior heralds a new era of Volkswagen style, combining the practicality of an SUV with the agility of a sports model. The elongated coupé silhouette is characterised by a striking chrome strip running the length of the side roofline, while a choice of contrasting colours for the roof, A-pillar and door mirror housings on Design models, allow you to create a look that's as individual as you are.



Infotainment We Connect Go<sup>®</sup> Factory-fitted

options

The T-Roo

Alloy wheels

Accessories

Paint and

roof options

Upholsterv

VED and

additional

'On the road

Dimensions

AdBlue<sup>®</sup>

Environmental

information



**01** Eye-catching 17 inch 'Mayfield' alloy wheels give the T-Roc Design a distinctive look and can be personalised to your taste with a choice of traditional silver-finish or Gloss Black. Along with the two-tone customisable colour options for the bodywork and roof, what better way to express yourself? Image shown features 17 inch 'Mayfield' Gloss Black diamond-turned alloy wheels which are optional on SE and Design models.

 
 CO2 emissions, BIK % and VED
 Company car taxation chart
 Volkswagen service and service plan

 Bands with optional wheels
 and comparison
 service plan

# An interior that's all about you.

The interior of the T-Roc Design is the epitome of contemporary design and individuality. A choice of three exclusive interior colours

gives you maximum opportunity to personalise the interior, creating a look that reflects your taste and style. It's time to express yourself!





Infotainment We Connect Go<sup>®</sup> Factory-fitted

options

The T-Roc

Accessories

Allov wheels

The T-Roc

Model prices

Standard

equipment

Driver's

assistance

and connectivity



Specify the T-Roc Design and you decide on the **dashpad colour**, with a choice of Limestone Grey, Ravenna Blue or Turmeric Yellow depending on your choice of exterior paint. The dashpad colour you select will also feature on the front interior door panels and centre console trim as well as the central stripe detail of the 'Tracks 4' seat upholstery, creating an interior that's fun, stylish and totally personal. Interiors shown feature optional Discover Navigation infotainment system, Active Info Display, beats soundpack, carpet mats and metallic paint.

Front comfort seats in the T-Roc Design feature **'Tracks 4' upholstery**, shown above in 'Turmeric Yellow' to match the dashboard, centre console and interior door panels. Thanks to the Composition Media infotainment system, you can make phone calls safely while you drive or play your favourite music via your smartphone, plus a host of other helpful features. The leather trimmed three-spoke multifunction steering wheel and gear lever knob provide excellent grip and add a sporty touch, while ambient lighting in the front footwell and lighting strips below the trim in the front doors, and front and rear LED reading lights create real atmosphere, especially at night.

Interiors shown are T-Roc Design DSG with optional Discover Navigation infotainment system, Active Info Display, beats soundpack, carpet mats and metallic paint.

| Paint and roof options | Upholstery | Combinations | Dimensions | VED and<br>additional<br>'On the road' | Environmental<br>information | AdBlue® | CO <sub>2</sub> emissions,<br>BIK % and VED<br>Bands with | taxation chart |
|------------------------|------------|--------------|------------|--|------------------------------|---------|---|----------------|
|                        |            |              |            | costs                                  |                              |         | optional wheels   |                |

Volkswagen

service and service plan





## Accessories. Your Volkswagen your way.

|  | Part number       | Total RRP £<br>Including VAT | Total fitted RRP £<br>Including VAT |  | Part number       | Total RRP £<br>Including VAT | Total fitted RRP £<br>Including VAT |
|--|-------------------|------------------------------|-------------------------------------|--|-------------------|------------------------------|-------------------------------------|
| PROTECTION AND CAR CARE  |                   |                              |                                     |  |                   |                              |                                     |
| Luxury carpet mats – black – front and rear                            | 2GB 061 270 WGK   | 83.00                        | -                                   | Rear bumper protection film – transparent                                | 2GA 061 197       | -                            | 81.00                               |
| Carpet mats – black – front and rear                                   | 2GB 061 404 WGK   | 56.00                        | _                                   | Flexible loadliner   | 2GA 061 160       | 42.00                        | -                                   |
| Rubber floor mats – front – black                                      | 2GB 061 502 82V   | 36.50                        | -                                   | Semi-rigid loadliner   | 2GA 061 161       | 60.00                        | -                                   |
| Rubber floor mats – rear – black                                       | 2GD 061 512 82V   | 30.00                        | -                                   | Reversible boot mat  | 2GA 061 210       | 75.00                        | -                                   |
| Mudflaps – front   | 2GA 075 116       | -                            | 75.00                               | Summer car care kit  | 000 096 355 D     | 26.50                        | _                                   |
| Mudflaps – rear  | 2GA 075 101       | _                            | 75.00                               | Winter car care kit  | 000 096 352 L     | 21.50                        | _                                   |
| Door sill protection film – black/silver                               | 2GA 071 310 AZM D | -                            | 95.00                               |  |                   |                              |                                     |
| TRAVEL AND TRANSPORT   |                   |                              |                                     |  |                   |                              |                                     |
| Roof bars  | 2GA 071 151 A     | 188.00                       | -                                   | Volkswagen child seat G1 ISOFIX DUO Plus                                 | 5H0 019 909       | 340.00                       | -                                   |
| Volkswagen roof box – 340 litres – black                               | 000 071 200       | 235.00                       | -                                   | Clothes hanger   | 00V 061 127       | 29.30                        | -                                   |
| Bicycle holder   | 000 071 128 F     | 108.00                       | -                                   | Towbar - fixed, including electrical installation kit                    | 2GA 092 103       | -                            | 745.00                              |
| Surfboard holder   | 000 071 120 HA    | 106.00                       | -                                   | Towbar – detachable, including electrical installation kit               | 2GA 092 150       | -                            | 950.00                              |
| Ski and snowboard holder – 6 pairs of skis or 4 snowboards             | 000 071 129 N     | 138.00                       | -                                   | Compact III towbar mounted bicycle carrier                               | 3C2 071 105 A     | 577.00                       | -                                   |
| Safety kit   | 000 093 059       | 25.00                        | -                                   | Luggage net  | 5N0 065 111       | 67.00                        | -                                   |
| STYLING AND TECHNOLOGY   |                   |                              |                                     |  |                   |                              |                                     |
| Running boards – silver-anodised aluminium and black anti-slip inserts | 2GA 071 691       | -                            | 670.00                              | Dynamic centre caps (self-levelling)                                     | 000 071 213 C     | -                            | 158.50                              |
| Door sill trims – stainless steel – front doors                        | 2GA 071 303       | -                            | 99.00                               | Meta Trak S5-VTS – GPS Tracker including 1 year subscription             | ZGB 000 054 208   | -                            | 499.00                              |
| Rear chrome strip  | 2GA 071 360       | -                            | 76.50                               | Kenwood Navigation system for Composition Media with integrated Dash Cam | ZGB 5G0 051 MBD R | -                            | 785.00                              |

Accessory prices are the manufacturer's Recommended Retail Prices (RRP), shown exclusive and inclusive of fitting where applicable, inclusive of appropriate VAT, and are charged in addition to recommended 'On the road' retail price paid for the vehicle. For full details, please contact your authorised Volkswagen retailer.

Volkswagen UK may change RRPs at any time (this includes where there are government changes in regulation and/or legislation). There may be a delay to any RRP displaying correctly on our materials. Always obtain prices from your chosen authorised Volkswagen retailer.

#### VAT IS CALCULATED AT 20%, EXCEPT RETAILER SUPPLIED CHILD SAFETY SEATS WHERE IT IS CALCULATED AT 5%. EFFECTIVE FROM 1 APRIL 2020.

| The T-Roc | Model prices |  | Infotainment<br>and connectivity | Factory-fitted options | The T-Roc<br>Design | Accessories | Alloy wheels | Paint and roof options | Upholstery | Combinations | Dimensions |       | Environmental<br>information | CO <sub>2</sub> emissions,<br>BIK % and VED<br>Bands with | service and |  |
|-----------|--------------|--|----------------------------------|------------------------|---------------------|-------------|--------------|------------------------|------------|--------------|------------|-------|------------------------------|---|-------------|--|
|           |              |  |                                  |                        |                     |             |              |                        |            |              |            | costs |                              | optional wheels   |             |  |





### Alloy wheels.

01 'Chester' 6½ x 16" alloy wheels with 215/60 R16 95V low rolling resistance tyres and anti-theft wheel bolts.

**02 'Kulmbach'** 7J x 17" alloy wheels with 215/55 R17 94V low rolling resistance tyres and anti-theft wheel bolts.

03 'Arlo' Black diamond-turned 7J x 18" alloy wheels with 215/50 R18 92W low rolling resistance tyres and anti-theft wheel bolts.

04 'Mayfield' 7J x 17" alloy wheels with 215/55 R17 94V low rolling resistance tyres and anti-theft wheel bolts.

05 'Arlo' Sterling Silver 7J x 18" alloy wheels with 215/50 R18 92W low rolling resistance tyres and anti-theft wheel bolts.

06 'Suzuka' 7J x 19" with 225/40 R19 93W low rolling resistance tyres and anti-theft wheel bolts.

**07 'Pretoria'** 8J x 19" with 235/40 R19 tyres and anti-theft wheel bolts.

08 'Kulmbach' Adamantium Silver 7J x 17" with 215/55 R17 94V tyres and anti-theft wheel bolts.

09 'Mayfield' Gloss Black diamond-turned 7J x 17" alloy wheels with 215/55 R17 94V low rolling resistance tyres and anti-theft wheel bolts.

10 'Montego Bay' diamond-turned 7J x 18" alloy wheels with 215/50 R18 92W low rolling resistance tyres and anti-theft wheel bolts.

Standard Optional S | S SE | SE BE | Black Edition D | Design SEL | SEL RL | R-Line R | R







SE





SEL SE D





SE D




SE D SEL



<

DSE





Please note, choosing optional alloy wheels does not affect CO<sub>2</sub> emissions on T-Roc models. Choosing larger alloy wheels than standard, as an option, may result in increased fuel consumption. This is due to the fact that larger wheels have both more aerodynamic drag and more mechanical drag, resulting in increased rolling resistance and increased wind resistance.

Images shown feature optional metallic paint.

AdBlue<sup>®</sup>

| CO <sub>2</sub> emissions,    | Company car    | Volkswagen   |
|-------------------------------|----------------|--------------|
| BIK % and VED                 | taxation chart | service and  |
| Bands with<br>optional wheels | and comparison | service plan |
| optional wheels               |                |              |



Driver's assistance systems

Infotainment We Connect Go<sup>®</sup> Factory-fitted and connectivity

options

The T-Roc Accessories Design

Alloy wheels Paint and roof options

Upholstery Combinations

Dimensions



VED and Environmental information



05

09

S SE BE D SEL RL

S SE BE D SEL RL R

01 Pure White Non-Metallic 0Q

02 Urano Grey Non-Metallic 5K

03 Flash Red Non-Metallic D8

05 Ravenna Blue Metallic 5Z

06 Turmeric Yellow Metallic 6T

07 Atlantic Blue Metallic H7

08 White Silver Metallic K8

09 Indium Grey Metallic X3


10 Lapiz Blue Metallic Signature L9

11 Deep Black Pearl Effect 2T

04 Energetic Orange Metallic 4M



### Paint.



The T-Roc

Design

Accessories

 Standard
 Optional

 S | S
 SE | SE
 BE | Black Edition
 D | Design
 SEL | SEL
 RL | R-Line
 R | R

Please note: Colour range is reproduced for illustration purposes only. Actual on-car colours may vary from those shown, as screen technology does allow exact reproduction of the paint colours.

#### Models shown feature optional equipment.

| Alloy wheels | Paint and roof options | Upholstery | Combinations | Dimensions | VED and<br>additional<br>'On the road' | Environmental information | AdBlue® | BIK % and VED   | Company car<br>taxation chart<br>and comparison | service and |  |
|--------------|------------------------|------------|--------------|------------|--|---------------------------|---------|-----------------|---|-------------|--|
|              | • •                    |            | •            |            | costs                                  |                           |         | optional wheels |   |             |  |

R

The T-Roc

Model shown is T-Roc R with optional two-tone black roof and Lapiz Blue metallic signature paint.

Driver's assistance systems

Standard equipment

Model prices

Infotainment We Connect Go<sup>®</sup> Factory-fitted options





# Roof options.



#### D

 Standard
 Optional

 S | S
 SE | SE

 BE | Black Edition
 D | Design

 SEL | SEL
 RL | R-Line

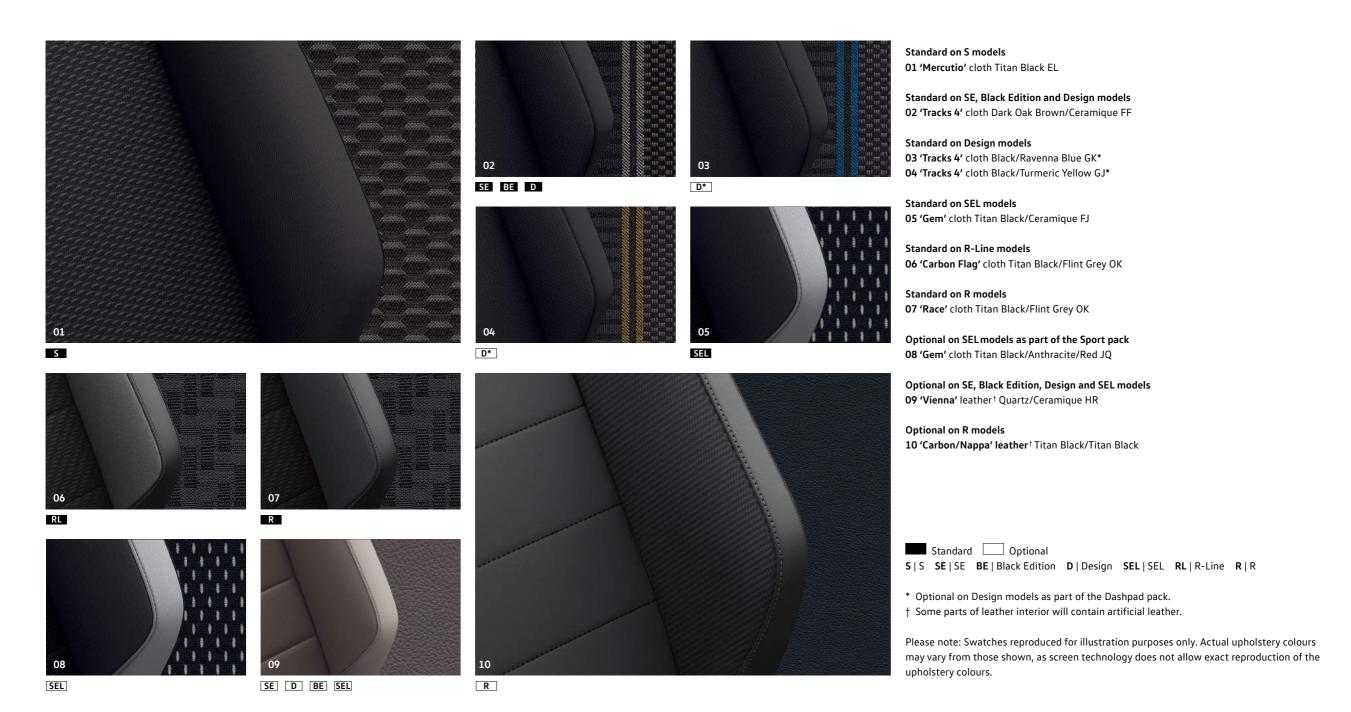
 R | R

Please note: Colour range is reproduced for illustration purposes only. Actual on-car colours may vary from those shown, as screen technology does allow exact reproduction of the paint colours.

#### Model shown is T-Roc Design with optional Park Assist and LED headlights.

| The T-Roc | Model prices | Standard<br>equipment | Infotainment<br>and connectivity | Factory-fitted options | The T-Roc<br>Design | Accessories | Alloy wheels | Paint and roof options | Upholstery | Combinations | Dimensions | VED and<br>additional<br>'On the road' | Environmental<br>information | AdBlue® | BIK % and VED   | Company car<br>taxation chart<br>and comparison | service and |  |
|-----------|--------------|-----------------------|----------------------------------|------------------------|---------------------|-------------|--------------|------------------------|------------|--------------|------------|--|------------------------------|---------|-----------------|---|-------------|--|
|           |              |                       |                                  |                        |                     |             |              | • •                    |            |              |            | costs                                  |                              |         | optional wheels |   |             |  |

### Upholstery.



The T-Roc

Model prices

Standard equipment Driver's Infotainment assistance and connectivity systems

Infotainment and connectivity We Connect Go® Factory-fitted options The T-Roc Design Accessories Alloy wheels Paint and roof options Combinations Dimensions

VED and additional Environmental 'On the road

information

AdBlue<sup>®</sup> CO, emissions, Company car BIK % and VED taxation chart Bands with ontional wheels





# Paint, upholstery, dashpad and roof combinations – standard upholstery.

| Seat<br>upholstery   | Dashboard<br>upper/lower        | Dashpad                          | Ambient<br>lighting | Carpet/<br>contrast stitching          | Rooflining              | □ Pure White<br>Non-Metallic* <sup>†</sup> 0Q | Urano Grey<br>Non-Metallic 5K | Flash Red<br>Non-Metallic* D8 | Energetic Orange<br>Metallic* 4M | Ravenna Blue<br>Metallic* 5Z | Turmeric Yellow<br>Metallic* 6T | <ul> <li>Atlantic Blue<br/>Metallic* H7</li> </ul> | White Silver<br>Metallic* K8 | Indium Grey<br>Metallic* X3 | <ul> <li>Lapiz Blue</li> <li>Metallic Signature* L'</li> </ul> | Deep Black<br>Pearl Effect* 2T |
|--|---------------------------------|----------------------------------|---------------------|--|-------------------------|---|-------------------------------|-------------------------------|----------------------------------|------------------------------|---------------------------------|--|------------------------------|-----------------------------|--|--------------------------------|
| 'Mercutio' cloth – Standard on S models  |                                 |                                  |                     |  |                         |   |                               |                               |                                  |                              |                                 |  |                              |                             |  |                                |
| Titan Black EL   | • Titan Black                   | • Deep Matt Black                | -                   | • Black                                | • Ceramique             |   |                               |                               |                                  |                              |                                 |  |                              |                             | -  |                                |
| <b>'Tracks 4' cloth</b> – Standard on SE models<br>Dark Oak Brown/Ceramique FF   | • Titan Black                   | • Limestone Grey                 | -                   | Black                                  | • Ceramique             |   | •                             | ••                            | ••                               | ••                           | ••                              | •  |                              | ••                          |  |                                |
| "Tracks 4' cloth - Standard on Black Edition models<br>Dark Oak Brown/Ceramique FF   | • Titan Black                   | • Piano Black                    | O White             | Black                                  | • Black                 |   |                               |                               | ••                               |                              |                                 |  |                              |                             | -  |                                |
| ' <b>Tracks 4' cloth</b> – Standard on Design models   |                                 |                                  |                     |  |                         |   |                               |                               |                                  |                              |                                 |  |                              |                             |  |                                |
| Dark Oak Brown/Ceramique FF  | Titan Black                     | • Limestone Grey                 | O White             | Black/Crystal Grey                     | • Ceramique             |   |                               |                               |                                  |                              |                                 |  |                              |                             | -  |                                |
| Black/Ravenna Blue GK  | <ul> <li>Titan Black</li> </ul> | <ul> <li>Ravenna Blue</li> </ul> | O White             | <ul> <li>Black/Crystal Grey</li> </ul> | Ceramique               |   |                               |                               |                                  |                              |                                 |  |                              |                             |  |                                |
| Black/Turmeric Yellow GJ   |                                 |                                  |                     |  |                         |   |                               | -                             | -                                |                              | -                               | -  |                              |                             | -  |                                |
|  | Titan Black                     | Turmeric Yellow                  | O White             | Black/Crystal Grey                     | Ceramique               |   |                               | -                             | -                                | -                            | -                               | -  |                              |                             | -  |                                |
| 'Gem' cloth – Standard on SEL models   | • Titan Black                   | • Turmeric Yellow                | O White             |  | -                       |   |                               |                               | -                                | -                            | _                               |  |                              |                             | -  |                                |
|  | Titan Black     Titan Black     | Turmeric Yellow     Caribou Grey | O White             |  | -                       |   |                               | -                             | -<br>-                           |                              |                                 |  |                              |                             | -  |                                |
| <b>'Gem' cloth</b> – Standard on SEL models  |                                 |                                  | O White             | Black/Crystal Grey                     | • Ceramique             |   |                               | -                             | -                                | -                            |                                 |  | •                            |                             | -<br>-<br>-  |                                |
| <b>'Gem' cloth</b> – Standard on SEL models<br>Titan Black/Ceramique FJ  |                                 |                                  | 1                   | Black/Crystal Grey                     | • Ceramique             |   |                               | •••                           | -                                | -                            |                                 |  | •                            |                             | -<br>-<br>-<br>-   |                                |
| <b>'Gem' cloth</b> – Standard on SEL models<br>Titan Black/Ceramique FJ<br><b>'Carbon Flag' cloth</b> – Standard on R-Line models                              | • Titan Black                   | • Caribou Grey                   | O White             | Black/Crystal Grey     Black           | Ceramique     Ceramique |   |                               |                               | •••                              | -<br>-                       | ••                              | •  |                              |                             | -<br>-<br>-<br>-   |                                |
| <b>'Gem' cloth</b> – Standard on SEL models<br>Titan Black/Ceramique FJ<br><b>'Carbon Flag' cloth</b> – Standard on R-Line models<br>Titan Black/Flint Grey OK | • Titan Black                   | • Caribou Grey                   | O White             | Black/Crystal Grey     Black           | Ceramique     Ceramique |   |                               |                               | •••                              | -<br>-                       | ••                              | •  |                              |                             | -<br>-<br>-<br>-   |                                |

- Not available. \* Optional at extra cost † Pure White is available as a no cost option on R models

| The T-Roc | Model pric |
|-----------|------------|
|-----------|------------|

| VED and     | Environm |
|-------------|----------|
| dditional   | informa  |
| n the road' |          |
| costs       |          |

The T-Roc Model prices Standard equipment assistance systems hand connectivity assist



# Paint, upholstery, dashpad and roof combinations - optional upholstery.

| Seat<br>upholstery  | Dashboard<br>upper/lower                             | Dashpad                         | Ambient<br>lighting | Carpet/<br>contrast stitching             | Rooflining                                    | □ Pure White<br>Non-Metallic*† 0Q | Urano Grey<br>Non-Metallic 5K | Flash Red<br>Non-Metallic* D8 | Energetic Orange<br>Metallic* 4M | Ravenna Blue<br>Metallic* 52 | Turmeric Yellow<br>Metallic* 6T | Atlantic Blue<br>Metallic* H7 | White Silver<br>Metallic <sup>*</sup> K8 | Indium Grey<br>Metallic* X3 | Lapiz Blue<br>Metallic Signature* L9 | Deep Black<br>Pearl Effect* 2T |
|---|--|---------------------------------|---------------------|---|---|-----------------------------------|-------------------------------|-------------------------------|----------------------------------|------------------------------|---------------------------------|-------------------------------|--|-----------------------------|--------------------------------------|--------------------------------|
| <b>'Vienna' leather *</b> – Optional on SE models   |  |                                 |                     |   |   |                                   |                               |                               |                                  |                              |                                 |                               |  |                             |                                      |                                |
| Quartz/Ceramique HR   | • Titan Black  | • Limestone Grey                | -                   | Black                                     | Ceramique                                     |                                   |                               |                               |                                  |                              |                                 |                               |  |                             | _                                    |                                |
| <b>'Vienna' leather *</b> – Optional on Black Edition models  |  |                                 |                     |   |   |                                   |                               |                               |                                  |                              |                                 |                               |  |                             |                                      |                                |
| Quartz/Ceramique HR   | <ul> <li>Titan Black</li> </ul>                      | Piano Black                     | O White             | Black                                     | Black   |                                   | -                             |                               |                                  |                              |                                 |                               |  |                             | -                                    |                                |
| <b>'Vienna' leather *</b> – Optional on Design models<br>Quartz/Ceramique HR<br>Quartz/Ceramique HR | <ul> <li>Titan Black</li> <li>Titan Black</li> </ul> | Limestone Grey     Ravenna Blue | O White<br>O White  | Black/Crystal Grey     Black/Crystal Grey | <ul><li>Ceramique</li><li>Ceramique</li></ul> | -                                 |                               |                               |                                  |                              | _                               |                               | -  |                             |                                      |                                |
| Quartz/Ceramique HR   | <ul> <li>Titan Black</li> </ul>                      | • Turmeric Yellow               | O White             | Black/Crystal Grey                        | Ceramique                                     | -                                 | -                             | -                             |                                  | -                            |                                 | -                             | -  | -                           | -                                    | -                              |
| 'Vienna' leather * - Optional on SEL models   | • The Divis  |                                 | 0.000               | • Plant                                   | e Curris                                      |                                   | _                             |                               |                                  |                              |                                 | _                             |  |                             |                                      |                                |
| Quartz/Ceramique HR   | <ul> <li>Titan Black</li> </ul>                      | Caribou Grey                    | O White             | Black                                     | Ceramique                                     |                                   |                               |                               |                                  |                              | _                               |                               |  | - <b>-</b>                  |                                      |                                |
| Sport pack with 'Gem' cloth * - Optional on SEL models  |  |                                 |                     |   |   |                                   |                               |                               |                                  |                              |                                 |                               |  |                             |                                      |                                |
| Titan Black/Anthracite with Red contrast stitching JQ   | Titan Black  | Caribou Grey                    | Red                 | Anthracite                                | Anthracite                                    |                                   |                               |                               | -                                |                              | -                               |                               |  |                             | -                                    |                                |
| Titan Black/Anthracite with Red contrast stitching JQ   | • Titan Black  | Flash Red                       | • Red               | Anthracite                                | <ul> <li>Anthracite</li> </ul>                |                                   |                               |                               | -                                | -                            | -                               |                               |  |                             | -                                    |                                |
| Sport pack with 'Vienna' leather * – Optional on SEL models   |  | 1                               |                     |   |   |                                   |                               |                               |                                  |                              |                                 |                               |  |                             |                                      |                                |
| Quartz/Ceramique HR   | <ul> <li>Titan Black</li> </ul>                      | Caribou Grey                    | Red                 | Black                                     | Black   |                                   |                               | _                             |                                  |                              | _                               |                               |  | _                           |                                      | <b></b>                        |
| <b>'Carbon/Nappa' leather *</b> – Optional on R models  |  |                                 |                     |   |   |                                   |                               |                               |                                  |                              |                                 |                               |  |                             |                                      |                                |
| Titan Black/Flint Grey OK   | Piano Black  | Gloss Black                     | O White             | Black                                     | Black   |                                   | -                             |                               |                                  | -                            |                                 | -                             |  |                             |                                      |                                |
| Titan Black/Flint Grey OK   | Piano Black  | • Lapiz Blue*                   | O White             | Black                                     | Black   |                                   | -                             |                               |                                  | -                            |                                 | -                             |  |                             |                                      |                                |
| Net available * Optional at extra cost + Duro White is available as a                               | a cast antian on D models                            |                                 |                     |   |   |                                   |                               |                               |                                  |                              |                                 |                               |  |                             |                                      |                                |

- Not available. \* Optional at extra cost † Pure White is available as a no cost option on R models.

The T-Roc Model prices Standard equipment Standard systems Infotainment AdBlue® Paint and connectivity Of the T-Roc Design Alloy wheels Paint and roof options Alloy wheels Paint and roof options Design Additional of the T-Roc Design Additional options Additional options (Norther roof options) Additional options (Norther ro



## Paint, upholstery and alloy combinations - SE and Design.

Ravenna Blue

Turmeric Yellow

| Alloy wheels   | Seat upholstery   | Dashpad   | Carpet/contrast stitching | Rooflining                                    | Roof colour                    | Standard/Optional<br>two-tone roof colour | Pure White<br>Non-Metallic* 0Q | Urano Grey<br>Non-Metallic 5K | Flash Red<br>Non-Metallic* D8 | Energetic Orange<br>Metallic* 4M | Ravenna Blue<br>Metallic* 5Z | Turmeric Yellow<br>Metallic* 6T | Atlantic Blue<br>Metallic* H7 | White Silver<br>Metallic* K8 | Indium Grey<br>Metallic* X3 | Deep Black<br>Pearl Effect* 2T |
|--|---|---|---------------------------|---|--------------------------------|---|--------------------------------|-------------------------------|-------------------------------|----------------------------------|------------------------------|---------------------------------|-------------------------------|------------------------------|-----------------------------|--------------------------------|
| Optional on SE models  | 'Tracks 4' cloth  |   |                           |   |                                |   |                                |                               |                               |                                  |                              |                                 |                               |                              |                             |                                |
| • 17" 'Mayfield'   | Dark Oak Brown/Ceramique 'Tracks 4' cloth FF  | Limestone Grey  | Black                     | Ceramique                                     | Body-coloured                  | Black                                     |                                |                               |                               |                                  |                              |                                 |                               |                              |                             |                                |
| • 17" 'Mayfield' Gloss Black   | Dark Oak Brown/Ceramique 'Tracks 4' cloth FF  | Limestone Grey  |                           | Ceramique                                     | Body-coloured                  | Black                                     |                                |                               |                               |                                  |                              |                                 |                               |                              |                             |                                |
| <ul> <li>17" 'Mayfield'</li> <li>17" 'Mayfield' Gloss Black</li> </ul> | <b>'Vienna' leather</b><br>Quartz/Ceramique 'Vienna' leather HR<br>Quartz/Ceramique 'Vienna' leather HR | <ul><li>Limestone Grey</li><li>Limestone Grey</li></ul> |                           | <ul><li>Ceramique</li><li>Ceramique</li></ul> | Body-coloured<br>Body-coloured | <ul><li>Black</li><li>Black</li></ul>     |                                | •                             | ••                            | •••                              |                              | ••                              |                               |                              |                             | <br>                           |
| Optional on Design models  | 'Tracks 4' cloth  |   |                           |   |                                |   |                                |                               |                               |                                  |                              |                                 |                               |                              |                             |                                |
| • 17" 'Mayfield' Gloss Black   | Dark Oak Brown/Ceramique 'Tracks 4' cloth FF  | • Limestone Grey  | Black/Crystal Grey        | • Grey  | -                              | 🗌 Pure White 🔳 Black 📕 Flash Red          |                                |                               |                               |                                  |                              |                                 |                               |                              |                             |                                |
| • 17" 'Mayfield' Gloss Black   | Black/Ravenna 'Tracks 4' cloth GK   | Ravenna Blue  | Black/Crystal Grey        | Grey  | -                              | 🗌 Pure White 🔳 Black                      |                                |                               | -                             | -                                |                              | -                               | -                             |                              |                             |                                |
| • 17" 'Mayfield' Gloss Black   | Black/Turmeric 'Tracks 4' cloth GJ  | • Turmeric Yellow                                       | Black/Crystal Grey        | • Grey  | -                              | 🗌 Pure White 🔳 Black                      | •                              |                               | -                             | -                                | -                            |                                 |                               | •                            |                             |                                |
|  | 'Vienna' leather  |   | 1                         | 1   | 1                              |   |                                |                               |                               |                                  |                              |                                 |                               |                              |                             |                                |
| • 17" 'Mayfield' Gloss Black   | Quartz/Ceramique 'Vienna' leather HR  | • Limestone Grey  | Black/Crystal Grey        | Grey  | -                              | 🗌 Pure White 🔳 Black 📕 Flash Red          |                                |                               |                               |                                  |                              |                                 |                               |                              |                             |                                |

\_

\_

| Dashboard upper/lower - | - Titan Black | . Ambient lighting | - White. |
|-------------------------|---------------|--------------------|----------|
|                         |               |                    |          |

- Not available. \* Optional at extra cost.

• 17" 'Mayfield' Gloss Black

• 17" 'Mayfield' Gloss Black

| The T-Roc | Model prices | Standa |
|-----------|--------------|--------|
|           |              | equipm |

Quartz/Ceramique 'Vienna' leather HR

Quartz/Ceramique 'Vienna' leather HR

Black/Crystal Grey

Black/Crystal Grey
 Grey

Grey

T-Roc Model prices Standard equipment Standard systems Networks assistance systems Networks and connectivity Networks assistance systems Networks N

🗌 Pure White 🔳 Black

🗌 Pure White 🔳 Black

\_

-

-

-

-

-

-



## **Dimensions.**

|                                    | S, SE,<br>Black Edition,<br>Design, SEL, |      |
|------------------------------------|--|------|
| Exterior dimensions                | R-Line                                   | R    |
| Length – min., mm                  | 4234                                     | 4234 |
| Width – inc. door mirrors, mm      | 1992                                     | 1992 |
| Height – mm                        | 1573 [1572]                              | 1573 |
| Height – opened tailgate/floor, mm | 2089                                     | 2089 |
| Wheelbase, mm                      | 2590 [2593]                              | 2593 |
| Turning circle, m                  | 11.1                                     | 11.1 |
| Approach angle, degrees            | 16.4°                                    | ТВА  |
| Departure angle, degrees           | 18.8° [18.4°]                            | ТВА  |
| Ramp angle, degrees                | 12.8° [12.5°]                            | ТВА  |
|                                    |  |      |

#### Interior dimensions

| Effective headroom – front max., mm (with sunroof) | 1043 (993) | 1043 (993) |
|--|------------|------------|
| Effective headroom – rear, mm (with sunroof)       | 982 (961)  | 982 (961)  |
| Interior width – front, mm                         | 1471       | 1471       |
| Interior width – rear, mm                          | 1474       | 1474       |
|  |            |            |

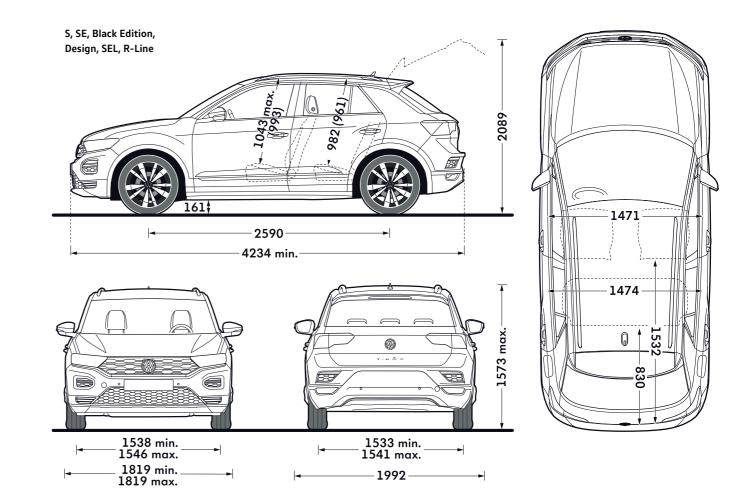
#### Maximum luggage capacity, litres VDA measuring method using

#### 200 x 100 x 50mm blocks

| With rear seats upright and rear bench forward | 445 [392]   | TBA |
|--|-------------|-----|
| With rear seats folded and rear bench forward  | 1290 [1237] | ТВА |

Figures shown are for standard specification models. The addition of certain factory-fitted options and/or accessories may affect some of the dimensions shown.

[ ] 4MOTION figures



All figures in millimetres. On illustrations, where arrows and figures are shown inside of the vehicle, the measurements are for interior dimensions. Where arrows and figures are shown outside of the vehicle, the measurements are for exterior dimensions.

The T-Roc Model prices Standard equipment Driver's assistance systems

Infotainment and connect Go® Factory-fitted Options Design Accessories Alloy wheels

Paint and roof options

Upholstery Combinations

VED and additional Environmental information 'On the road' costs

AdBlue® CO<sub>2</sub> emissions, Company car BIK % and VED taxation chart Bands with and comparison optional wheels

Volkswagen

service and

service plan

<



# VED and additional 'On the road' costs.

Diesel vehicles that do not meet the RDE2 standard will be charged a supplement on their 'First year rate' to the effect of moving up by one VED (Vehicle Excise Duty) band. The following tables give the rates of vehicle tax on cars registered on or after 1 April 2020. Please refer to the Model Prices pages to confirm which models are RDE2 compliant.

# 'FIRST YEAR RATE' VED - CARS REGISTERED ON OR AFTER 1.4.2020 BASED ON CO<sub>2</sub> EMISSIONS AND FUEL TYPE

Petrol/Diesel<sup>†</sup> - 'First year rate' VED

### Diesel<sup>‡</sup> – 'First year rate' VED

#### Petrol Diesel CO<sub>2</sub> emissions CO<sub>2</sub> emissions Petrol/Diesel<sup>†</sup> total 'On the road' Diesel<sup>‡</sup> total 'On the road' VED £ (g/km) VED £ costs £ (g/km) costs £ 0 690.00 0 690.00 0.00 0.00 1-50 1-50 10.00 700.00 25.00 715.00 51-75 25.00 715.00 51-75 110.00 800.00 76-90 110.00 800.00 76-90 135.00 825.00 91-100 135.00 825.00 91-100 155.00 845.00 155.00 845.00 101-110 101-110 175.00 865.00 111-130 175.00 865.00 111-130 215.00 905.00 131-150 215.00 905.00 131-150 540.00 1,230.00 1,230.00 151-170 540.00 151-170 870.00 1,560.00 171-190 870.00 1,560.00 171-190 1,305.00 1,995.00 191-225 191-225 1,305.00 1,995.00 1,850.00 2,540.00 226-255 1,850.00 2,540.00 226-255 2,175.00 2,865.00 Over 255 2,175.00 2,865.00 Over 255 2,175.00 2,865.00

Alternative fuel – 'First year rate' VED

| CO <sub>2</sub> emissions<br>(g/km) | Alternative fuel<br>VED £ | Alternative fuel<br>total 'On the road'<br>costs £ |
|-------------------------------------|---------------------------|--|
| 0                                   | 0.00                      | 690.00   |
| 1-50                                | 0.00                      | 690.00   |
| 51-75                               | 15.00                     | 705.00   |
| 76-90                               | 100.00                    | 790.00   |
| 91-100                              | 125.00                    | 815.00   |
| 101-110                             | 145.00                    | 835.00   |
| 111-130                             | 165.00                    | 855.00   |
| 131-150                             | 205.00                    | 895.00   |
| 151-170                             | 530.00                    | 1,220.00   |
| 171-190                             | 860.00                    | 1,550.00   |
| 191-225                             | 1,295.00                  | 1,985.00   |
| 226-255                             | 1,840.00                  | 2,530.00   |
| Over 255                            | 2,165.00                  | 2,855.00   |

The way VED (Vehicle Excise Duty) vehicle tax is calculated will change for vehicles that are first registered with the DVLA on, or after, 1 April 2018. All new diesel vehicles registered after 1 April 2018 that do not meet the RDE2 standard will be charged a supplement on their 'First year rate' to the effect of moving up by one VED (Vehicle Excise Duty) band.

If a new vehicle is registered on or after 1 April 2018, after the 'First year rate' VED the majority of vehicles move to the 'Standard rate' of vehicle tax which is £150 a year.

The 'First year rate' will be based on the  $CO_2$  emissions, fuel type and the list price of the vehicle supplied by the Manufacturer or Retailer as applicable on the day before the vehicle is first registered and taxed.

After the 'First year rate', all vehicles with zero emissions will be exempt from the 'Standard rate' of vehicle tax. All petrol and diesel vehicles will pay a standard rate of £150 a year, and alternative fuel vehicles will pay a standard rate of £140 a year.

Petrol or diesel vehicles with a list price over  $\pounds 40,000$  at first registration will pay  $\pounds 475$  a year, after the first 'First year rate' vehicle tax, for a period of five years. This comprises the  $\pounds 150$  'Standard rate' and  $\pounds 325$  additional rate. After five years the vehicle tax will revert to the 'Standard rate' of  $\pounds 145$  per year.

Alternative fuel vehicles – hybrids, bi-ethanol or LPG, with a list price over £40,000 at first registration will pay £465 a year after the 'First year rate' vehicle tax for a period of five years. This comprises the £140 'Standard rate' and £325 additional rate which reverts to £140 'Standard rate' after five years.

Vehicles with a list price exceeding £40,000 with zero emissions (including electric) will pay the additional rate of £325 a year for a further five year period, after the 'First year rate' tax. After the five year period these vehicles will pay zero VED tax.

### VAT IS CALCULATED AT 20%. EFFECTIVE FROM 1 APRIL 2020.

Infotainment We Connect Go<sup>®</sup> Factory-fitted The T-Roc Accessories Alloy wheels Paint and Upholstery Combinations AdBlue<sup>®</sup> Model prices Standard Driver's Environmental CO. emissions. Company car Volkswagen equipment assistance and connectivity Design roof options information BIK % and VED taxation chart options service and Bands with and comparison service plan ontional wheels

'STANDARD RATE' VED

### 'Standard rate' VED based on fuel type

| Fuel type      | CO <sub>2</sub> emissions<br>(g/km) | 'Standard rate'<br>12 months VED £ |
|----------------|-------------------------------------|------------------------------------|
| Electric/Other | 0                                   | 0.00                               |
| Petrol/Diesel  | 1 - Over 255                        | 150.00                             |
| Alternative    | 1 - Over 255                        | 140.00                             |

<sup>†</sup>Diesel cars that are tested to RDE2 standards. <sup>‡</sup>Diesel cars, including those tested to RDE standards.

After the 'First year rate', all vehicles with zero emissions will be exempt from the 'Standard rate' of vehicle tax. All petrol and diesel vehicles will pay a standard rate of £150 a year, and alternative fuel vehicles will pay a standard rate of £140 a year.

# 'STANDARD RATE' – OVER £40,000 RRP

'Standard rate' VED for vehicles over £40,000 list price - five year annual rate

| Fuel type     | 'Standard rate'<br>12 months VED £ | Additional<br>rate £ | Total annual<br>payment £ |
|---------------|------------------------------------|----------------------|---------------------------|
| Electric      | 0.00                               | 325.00               | 325.00                    |
| Petrol/Diesel | 150.00                             | 325.00               | 475.00                    |
| Alternative   | 140.00                             | 325.00               | 465.00                    |

Petrol or diesel vehicles with a list price over £40,000 at first registration pay £475 a year after the 'First year rate' for a period of five years. Alternative fuel vehicles over £40,000 at first registration – hybrids, bi-ethanol or LPG, pay £465 a year after the 'First year rate' for a period of five years. Electric or vehicles producing zero emissions over £40,000 at first registration pay £325 a year after the 'First year rate' for a period of five years. After five years, vehicles will revert to their 'Standard rate' tax depending on fuel type.

# ADDITIONAL 'OTR' COSTS

### Additional 'On the road' costs

| 509.17 |
|--------|
| 20.00  |
| 105.83 |
| 55.00  |
| 690.00 |
|        |

The total 'On the road' costs above for petrol, diesel, electric and alternative fuel vehicles include the applicable 'First year rate' VED charge plus the 'On the road' costs as detailed above.

# **Environmental information.**

Cars registered on or after 1.4.2020.

| 5-DOOR RANGE.              |                              | RDE2 Compliant | Fuel   | Transmission   | Output, PS | CO <sub>2</sub> emission, g/km <sup>1</sup> , Min.<br>WLTP test cycle<br>CO <sub>2</sub> emission, g/km <sup>1</sup> , Max<br>WLTP test cycle | Combined <sup>1</sup> fuel<br>consumption mpg, Min.<br>Combined <sup>1</sup> fuel<br>consumption mpg, Max. | Combined <sup>1</sup> fuel<br>consumption ltr/100km, N<br>Combined <sup>1</sup> fuel<br>consumption ltr/100km, N |
|----------------------------|------------------------------|----------------|--------|----------------|------------|---|--|--|
| <b>S</b> <sup>‡</sup>      | 1.0 ltr TSI ‡                | No             | Petrol | 6-spd manual   | 115        | 134 - 142   | 44.8 - 47.9  | 6.3 - 5.9  |
|                            | 1.6 ltr TDI SCR <sup>‡</sup> | No             | Diesel | 6-spd manual   | 115        | 138 - 147   | 50.4 - 53.3  | 5.6 - 5.3  |
|                            |                              |                |        |                |            |   |  |  |
| SE <sup>‡</sup>            | 1.0 ltr TSI <sup>‡</sup>     | No             | Petrol | 6-spd manual   | 115        | 134 - 144   | 44.1 - 47.9  | 6.4 - 5.9  |
|                            | 1.5 ltr TSI EVO <sup>‡</sup> | No             | Petrol | 6-spd manual   | 150        | 140 - 150   | 42.8 - 45.6  | 6.6 - 6.2  |
|                            | 1.5 ltr TSI EVO <sup>‡</sup> | No             | Petrol | 7-spd auto DSG | 150        | 149 - 157   | 40.9 - 42.8  | 6.9 - 6.6  |
|                            | 1.6 ltr TDI SCR <sup>‡</sup> | No             | Diesel | 6-spd manual   | 115        | 139 - 150   | 49.6 - 53.3  | 5.7 – 5.3  |
|                            | 2.0 ltr TDI <sup>+</sup>     | No             | Diesel | 6-spd manual   | 150        | 141 - 149   | 49.6 - 52.3  | 5.7 – 5.4  |
|                            | 2.0 ltr TDI <sup>‡</sup>     | No             | Diesel | 7-spd auto DSG | 150        | 146 - 156   | 47.9 - 50.4  | 5.9 - 5.6  |
|                            |                              |                |        |                |            |   |  |  |
| BLACK EDITION <sup>‡</sup> | 1.0 ltr TSI <sup>±</sup>     | No             | Petrol | 6-spd manual   | 115        | 141 - 144   | 44.1 - 45.6  | 6.4 - 6.2  |
|                            | 1.5 ltr TSI EVO‡             | No             | Petrol | 6-spd manual   | 150        | 146 - 150   | 42.8 - 44.1  | 6.6 - 6.4  |
|                            | 1.5 ltr TSI EVO‡             | No             | Petrol | 7-spd auto DSG | 150        | 154 - 157   | 40.9 - 41.5  | 6.9 - 6.8  |
|                            | 1.6 ltr TDI SCR <sup>‡</sup> | No             | Diesel | 6-spd manual   | 115        | 147 - 150   | 49.6 - 50.4  | 5.7 - 5.6  |
|                            | 2.0 ltr TDI <sup>‡</sup>     | No             | Diesel | 6-spd manual   | 150        | 146 - 149   | 49.6 - 50.4  | 5.7 - 5.6  |
|                            | 2.0 ltr TDI <sup>‡</sup>     | No             | Diesel | 7-spd auto DSG | 150        | 153 - 156   | 47.9 - 48.7  | 5.9 - 5.8  |
|                            |                              |                |        |                |            |   |  |  |

1 Figures shown are for comparability purposes; only compare fuel consumption and CO, figures with other vehicles tested to the same technical procedures. These figures may not reflect real life driving results, which will depend upon a number of factors including the accessories fitted (post-registration), variations in weather, driving styles and vehicle load. Data correct at 1.4.2020. Figures quoted are for a range of configurations (including non-UK) and are subject to change due to ongoing approvals/changes. For more information, please see www.volkswagen.co.uk/need-help/wltp or consult your authorised Volkswagen retailer.

‡ These vehicles are WLTP (Worldwide Harmonised Light-Duty Vehicles Test Procedure) type approved vehicles. More information is available at www.volkswagen.co.uk/need-help/wltp.

options

SCR (Selective Catalytic Reduction) requires AdBlue<sup>®</sup>, please click here or visit www.volkswagen.co.uk/technology/engines/adblue for more details.

RDE2 refers to Real Driving Emissions Step 2.

#### EFFECTIVE FROM 1 APRIL 2020.

The T-Roc Model prices

Infotainment We Connect Go<sup>®</sup> Factory-fitted Standard Driver's assistance and connectivity equipment systems

The T-Roc Design

Alloy wheels Accessories

Paint and Upholsterv Combinations roof options

additiona 'On the road

VED and

Dimensions

AdBlue<sup>®</sup>

CO. emissions. Company car BIK % and VED taxation chart Bands with and comparison service plan optional wheels



# Environmental information.

Cars registered on or after 1.4.2020.

| 5-DOOR RANGE.       |                                  | RDE2 Compliant | Fuel   | Transmission   | Output, PS | CO <sub>2</sub> emission, g/km <sup>1</sup> , Mir<br>WLTP test cycle |   | CO <sub>2</sub> emission, g/km <sup>1</sup> , Ma:<br>WLTP test cycle | Combined <sup>1</sup> fuel<br>consumption mpg, Min. | Combined <sup>1</sup> fuel<br>consumption mpg, Max. | Combined <sup>1</sup> fuel |   | Combined <sup>1</sup> fuel<br>consumption ltr/100km, |
|---------------------|----------------------------------|----------------|--------|----------------|------------|--|---|--|---|---|----------------------------|---|--|
| DESIGN ‡            | 1.0 ltr TSI <sup>‡</sup>         | No             | Petrol | 6-spd manual   | 115        | 135  |   | 144  | 44.1  | - 47.9  | 6.4                        |   | 5.9  |
|                     | 1.5 ltr TSI EVO <sup>‡</sup>     | No             | Petrol | 6-spd manual   | 150        | 141  | _ | 150  | 42.8  | - 45.6  | 6.6                        | _ | 6.2  |
|                     | 1.5 ltr TSI EVO <sup>‡</sup>     | No             | Petrol | 7-spd auto DSG | 150        | 150  | - | 157  | 40.9  | - 42.8  | 6.9                        | - | 6.6  |
|                     | 1.6 ltr TDI SCR <sup>‡</sup>     | No             | Diesel | 6-spd manual   | 115        | 139  | - | 150  | 49.6  | - 53.3  | 5.7                        | _ | 5.3  |
|                     | 2.0 ltr TDI <sup>‡</sup>         | No             | Diesel | 6-spd manual   | 150        | 142  | - | 149  | 49.6  | - 52.3  | 5.7                        | - | 5.4  |
|                     | 2.0 ltr TDI <sup>‡</sup>         | No             | Diesel | 7-spd auto DSG | 150        | 146  | - | 156  | 47.9  | - 50.4  | 5.9                        | - | 5.6  |
| SEL‡                | 1.5 ltr TSI EVO <sup>‡</sup>     | No             | Petrol | 6-spd manual   | 150        | 147  | _ | 150  | 42.8  | - 43.5  | 6.6                        | - | 6.5  |
|                     | 1.5 ltr TSI EVO <sup>‡</sup>     | No             | Petrol | 7-spd auto DSG | 150        | 154  | - | 157  | 40.9  | - 41.5  | 6.9                        | - | 6.8  |
|                     | 2.0 ltr TSI 4MOTION <sup>‡</sup> | No             | Petrol | 7-spd auto DSG | 190        | 186  | - | 188  | 34.0  | - 34.4  | 8.3                        | - | 8.2  |
|                     | 2.0 ltr TDI <sup>‡</sup>         | No             | Diesel | 6-spd manual   | 150        | 147  | - | 150  | 49.6  | - 50.4  | 5.7                        | - | 5.6  |
|                     | 2.0 ltr TDI <sup>‡</sup>         | No             | Diesel | 7-spd auto DSG | 150        | 153  | - | 156  | 47.9  | - 48.7  | 5.9                        | - | 5.8  |
|                     | 1.5 ltr TSI EVO‡                 | Ne             | Detrol |                | 150        | 147  |   | 150  | 42.8  | - 43.5  |                            |   | / F  |
| R-LINE <sup>‡</sup> |                                  | No             | Petrol | 6-spd manual   |            |  |   |  |   |   | 6.6                        |   | 6.5  |
|                     | 1.5 ltr TSI EVO <sup>‡</sup>     | No             | Petrol | 7-spd auto DSG | 150        | 154  |   |  |   | - 41.5  | 6.9                        |   | 6.8  |
|                     | 2.0 ltr TSI 4MOTION <sup>‡</sup> | No             | Petrol | 7-spd auto DSG | 190        | 186  |   | 188  |   | - 34.4  | 8.3                        |   | 8.2  |
|                     | 2.0 ltr TDI <sup>‡</sup>         | No             | Diesel | 6-spd manual   | 150        | 146  |   |  |   | - 50.4  |                            |   | 5.6  |
|                     | 2.0 ltr TDI <sup>‡</sup>         | No             | Diesel | 7-spd auto DSG | 150        | 152  | - | 156  | 47.9  | - 48.7  | 5.9                        |   | 5.8  |
| R‡                  | 2.0 ltr TSI 4MOTION <sup>‡</sup> | No             | Petrol | 7-spd auto DSG | 300        | 197  |   | 199  | 32.1  | - 32.5  | 8.8                        |   | 8.7  |

1 Figures shown are for comparability purposes; only compare fuel consumption and CO<sub>2</sub> figures with other vehicles tested to the same technical procedures. These figures may not reflect real life driving results, which will depend upon a number of factors including the accessories fitted (post-registration), variations in weather, driving styles and vehicle load. Data correct at 1.4.2020. Figures quoted are for a range of configurations (including non-UK) and are subject to change due to ongoing approvals/changes. For more information, please see www.volkswagen.co.uk/need-help/wltp or consult your authorised Volkswagen retailer.

‡ These vehicles are WLTP (Worldwide Harmonised Light-Duty Vehicles Test Procedure) type approved vehicles. More information is available at www.volkswagen.co.uk/need-help/wltp.

SCR (Selective Catalytic Reduction) requires AdBlue®, please click here or visit www.volkswagen.co.uk/technology/engines/adblue for more details.

RDE2 refers to Real Driving Emissions Step 2.

| EFFECT | VE FROM | 1 APRIL | 2020 |
|--------|---------|---------|------|
|        |         |         |      |

Volkswagen

service and

service plan

| The T-Roc | Model prices | Standard  | Driver's   | Infotainment     | We Connect Go® | Factory-fitted | The T-Roc | Accessories | Alloy wheels | Paint and    | Upholstery | Combinations | Dimensions | VED and       | Environmental | AdBlue® | CO <sub>2</sub> emissions,<br>BIK % and VED<br>Bands with | Company car    | \ |
|-----------|--------------|-----------|------------|------------------|----------------|----------------|-----------|-------------|--------------|--------------|------------|--------------|------------|---------------|---------------|---------|---|----------------|---|
|           |              | equipment | assistance | and connectivity |                | options        | Design    |             |              | roof options | 1          |              |            | additional    | information   |         | BIK % and VED   | taxation chart | 3 |
|           |              |           | systems    |                  |                |                |           |             |              |              |            |              |            | 'On the road' |               |         | Bands with  | and comparison | S |
|           |              |           |            |                  |                |                |           |             |              |              |            |              |            | costs         | · · · · · ·   |         | ontional whools   |                |   |



# AdBlue<sup>®</sup>.

Your Volkswagen car is fitted with an advanced emissions control system, which helps your vehicle meet EURO 6 exhaust gas regulations.

## How does the system work?

AdBlue<sup>®</sup>, a water/urea based additive, is stored in a tank (like diesel fuel), however, unlike fuel it is not injected into the engine, but directly into a specially modified part of the vehicle's exhaust. This begins a chemical reaction which removes the polluting oxides of nitrogen (NOx), converting them into harmless oxygen and nitrogen in a process known as Selective Catalytic Reduction, or SCR for short. SCR is only applicable to diesel engines and the more economically you drive, typically, the less AdBlue<sup>®</sup> you will use.

The size of the AdBlue<sup>®</sup> tank fitted to your car will vary depending on which Volkswagen model you have, therefore the interval between top-ups will vary. In addition, many factors such as mileage, journey type, driving style and environmental conditions can influence how much AdBlue<sup>®</sup> is consumed. A passenger car can consume approximately 1.5 litres of AdBlue<sup>®</sup> every 620 miles (1.0–1.5 litres for the Passat and Passat Estate). The chart below details the AdBlue<sup>®</sup> tank size and location.

| Model (SCR derivatives only) | Tank size (Approximately) | AdBlue <sup>®</sup> tank filler location | Initial warning of low AdBlue $^{\circ}$ (2,400km/1,500 miles to go) can be expected to occur at: |
|------------------------------|---------------------------|--|---|
| T-Roc                        | 12 litres                 | Next to fuel filler nozzle               | 3,000 to 4,000 miles or sooner*   |

\* Distances are approximate and the warning light may come on sooner depending on driving style, journey type, engine and vehicle load and environmental conditions.

## How will I know if the system needs topping-up?

A series of warnings will be given via the driver information system, accompanied by advice/messages.

The first message is displayed when the remaining range is approximately 1,500 miles, and is repeated every 62 miles until the range reaches 1,000 miles, at which point the warning turns amber. This warning is repeated every 31 miles and is accompanied by an audible tone. If these warnings are not acted upon, the warning turns red; once this happens the car will not restart once the ignition is turned off. This is not a fault, but a required feature of the system. If this stage is reached the system will need a full top-up before the car can be restarted. Further information is available in the vehicle handbook.

## Why should I use a Volkswagen Authorised repairer for top-ups?


- AdBlue<sup>®</sup> top-ups at authorised repairers are extremely competitive and charged by the litre, so you only pay for what you need
- Authorised repairer staff are trained to handle AdBlue®
- AdBlue<sup>®</sup> tanks need special adaptors on fillers to ensure there are no spillages
- Volkswagen do not recommend keeping top-up bottles in cars

The top-up bottles supplied by Volkswagen have a capacity of 1.89 litres, and come complete with the adaptor nozzles that fit the Volkswagen AdBlue<sup>®</sup> tank. These are available from all Volkswagen Authorised repairers.



## Important information

- AdBlue® is not a fuel additive. This is why there is a separate AdBlue® tank
- If you put AdBlue<sup>®</sup> in your fuel tank by mistake, please do not start the engine, but contact a retailer for help
- Put only AdBlue<sup>®</sup> in the AdBlue<sup>®</sup> tank; do not fill the AdBlue<sup>®</sup> tank with any other liquids
- Prevent anything from contaminating AdBlue®
- If small quantities of AdBlue<sup>®</sup> come into contact with the vehicle's paintwork, for example, wipe them off and if necessary rinse the area with water



Recharge AdBlue The engine will not start in

1000 miles

AdBlue<sup>®</sup> warning lights.

### EFFECTIVE FROM 1 APRIL 2020.

| The T-Roc | Model prices | Standard<br>equipment | Driver's<br>assistance<br>systems | Infotainment<br>and connectivity | We Connect Go <sup>⊗</sup> | Factory-fitted options | The T-Roc<br>Design | Accessories | Alloy wheels | Paint and roof options | Upholstery | Combinations | VED and<br>additional<br>'On the road' | information | BIK % and VED   | Company car<br>taxation chart<br>and comparison | service and |
|-----------|--------------|-----------------------|-----------------------------------|----------------------------------|----------------------------|------------------------|---------------------|-------------|--------------|------------------------|------------|--------------|--|-------------|-----------------|---|-------------|
|           | I I          |                       | -)                                |                                  |                            |                        |                     |             |              |                        |            |              | costs                                  |             | optional wheels |   |             |



# CO, emissions, BIK % and VED Bands with optional wheels.

# Cars registered on or after 1.4.2020.

# Effect of wheel size on CO, emissions, BIK % and VED Bands.

Choosing alternative alloy wheels than standard, as an option, may result in different fuel consumption as well as different CO<sub>2</sub> emissions and subsequently an alternative Vehicle Excise Duty (VED) Band, while BIK rates paid by company car drivers may differ. This is due to the fact that different wheels have both alternative aerodynamic drag and mechanical drag, resulting in different rolling resistance and wind resistance. As a result, the VED Band that the vehicle falls into may differ from its original VED Band when fitted with standard size wheels. In some instances, the recommended 'On the road' retail price paid for the vehicle may change as a result of the change in VED rate. The chart below shows CO, emissions and the related VED Bands for vehicles with both standard-fit wheels and larger optional alloy wheels, as well as the different cost payable due to a change in VED Band if applicable.

| 5-DOOR RANGE. |                              |                | Output, PS | Standard wheel size | CO <sub>2</sub> emission, g/km <sup>1</sup> ,<br>WLTP test cycle,<br>standard wheels | First year VED £,<br>standard wheels | BIK % with<br>standard wheel size² | Optional alloy<br>wheel and size                                       | CO <sub>2</sub> emission, g/km <sup>1</sup> ,<br>WLTP test cycle,<br>optional alloy wheels | First year VED £,<br>optional wheels | BIK % with<br>optional wheel size <sup>2</sup> |
|---------------|------------------------------|----------------|------------|---------------------|--|--------------------------------------|------------------------------------|--|--|--------------------------------------|--|
| S‡            | 1.0 ltr TSI <sup>‡</sup>     | 6-spd manual   | 115        | 16"                 | 134  | 215.00                               | 29                                 | N/A  | N/A  | N/A                                  | N/A  |
|               | 1.6 ltr TDI SCR <sup>‡</sup> | 6-spd manual   | 115        | 16"                 | 138  | 540.00                               | 34                                 | N/A  | N/A  | N/A                                  | N/A  |
| SE‡           | 1.0 ltr TSI <sup>‡</sup>     | 6-spd manual   | 115        | 17"                 | 134  | 215.00                               | 29                                 | 17" Kulmbach Adamantium Silver   | 134  | 215.00                               | 29   |
|               |                              |                | 115        | 17"                 | 134  | 215.00                               | 29                                 | 17" Mayfield, 17" Mayfield Gloss Black                                 | 135  | 215.00                               | 30   |
|               |                              |                | 115        | 17"                 | 134  | 215.00                               | 29                                 | 18" Montego Bay, 18" Arlo Sterling Silver                              | 141  | 215.00                               | 31   |
|               | 1.5 ltr TSI EVO <sup>‡</sup> | 6-spd manual   | 150        | 17"                 | 140  | 215.00                               | 31                                 | 17" Kulmbach Adamantium Silver   | 140  | 215.00                               | 31   |
|               |                              |                | 150        | 17"                 | 140  | 215.00                               | 31                                 | 17" Mayfield, 17" Mayfield Gloss Black                                 | 141  | 215.00                               | 31   |
| _             |                              |                | 150        | 17"                 | 140  | 215.00                               | 31                                 | 18" Montego Bay, 18" Arlo Sterling Silver                              | 146  | 215.00                               | 32   |
|               | 1.5 ltr TSI EVO <sup>‡</sup> | 7-spd auto DSG | 150        | 17"                 | 149  | 215.00                               | 32                                 | 17" Kulmbach Adamantium Silver   | 149  | 215.00                               | 32   |
|               |                              |                | 150        | 17"                 | 149  | 215.00                               | 32                                 | 17" Mayfield, 17" Mayfield Gloss Black                                 | 150  | 215.00                               | 33   |
|               |                              |                | 150        | 17"                 | 149  | 215.00                               | 32                                 | 18" Montego Bay, 18" Arlo Sterling Silver                              | 154  | 540.00                               | 33   |
|               | 1.6 ltr TDI SCR <sup>‡</sup> | 6-spd manual   | 115        | 17"                 | 139  | 540.00                               | 34                                 | 17" Kulmbach Adamantium Silver, 17" Mayfield, 17" Mayfield Gloss Black | 139  | 540.00                               | 34   |
|               |                              |                | 115        | 17"                 | 139  | 540.00                               | 34                                 | 18" Arlo Sterling Silver   | 146  | 540.00                               | 36   |
|               |                              |                | 115        | 17"                 | 139  | 540.00                               | 34                                 | 18" Montego Bay  | 147  | 540.00                               | 36   |

1 Figures shown are for comparability purposes; only compare fuel consumption and CO, figures with other vehicles tested to the same technical procedures. These figures may not reflect real life driving results, which will depend upon a number of factors including the accessories fitted (post-registration), variations in weather, driving styles and vehicle load. Data correct at 1.4.2020. Figures quoted are for a range of configurations (including non-UK) and are subject to change due to ongoing approvals/changes. For more information, please see www.volkswagen.co.uk/need-help/wltp or consult your authorised Volkswagen retailer.

2 The BIK charges quoted reflect the charges which apply to vehicles registered after 6 April 2020. These charges may differ from any charges displayed or quoted before 6 April 2020. The BIK % figure quoted includes the 4% diesel supplement, where applicable. Please consult your Volkswagen retailer for full details.

These vehicles are WLTP (Worldwide Harmonised Light-Duty Vehicles Test Procedure) type approved vehicles. More information is available at www.volkswagen.co.uk/need-help/wltp.

options

SCR (Selective Catalytic Reduction) requires AdBlue<sup>®</sup>, please click here or visit www.volkswagen.co.uk/technology/engines/adblue for more details.

Infotainment We Connect Go<sup>®</sup> Factory-fitted

The T-Roc

Model prices

Standard

equipment

Driver's

assistance

and connectivity

### VAT IS CALCULATED AT 20%. EFFECTIVE FROM 1 APRIL 2020.

Company car

and comparison service plan

BIK % and VED taxation chart

Volkswagen

service and

| The T-Roc<br>Design | Accessories | Alloy wheels | Paint and roof options | Upholstery | Combinations | Dimensions | VED and<br>additional<br>'On the road' | Environmental<br>information |  |
|---------------------|-------------|--------------|------------------------|------------|--------------|------------|--|------------------------------|--|
|                     |             |              |                        |            |              |            | costs                                  |                              |  |

. . . .

Bands with

AdBlue®



# CO<sub>2</sub> emissions, BIK % and VED Bands with optional wheels.

# Cars registered on or after 1.4.2020.

# Effect of wheel size on CO<sub>2</sub> emissions, BIK % and VED Bands.

Choosing alternative alloy wheels than standard, as an option, may result in different fuel consumption as well as different CO<sub>2</sub> emissions and subsequently an alternative Vehicle Excise Duty (VED) Band, while BIK rates paid by company car drivers may differ. This is due to the fact that different wheels have both alternative aerodynamic drag and mechanical drag, resulting in different rolling resistance and wind resistance. As a result, the VED Band that the vehicle falls into may differ from its original VED Band when fitted with standard size wheels. In some instances, the recommended 'On the road' retail price paid for the vehicle may change as a result of the change in VED rate. The chart below shows CO<sub>2</sub> emissions and the related VED Bands for vehicles with both standard-fit wheels and larger optional alloy wheels, as well as the different cost payable due to a change in VED Band if applicable.

| 5-DOOR RANGE.               |                              |                | Output, PS | Standard wheel size | CO <sub>2</sub> emission, g/km <sup>1</sup> ,<br>WLTP test cycle,<br>standard wheels | First year VED £,<br>standard wheels | BIK % with<br>standard wheel size <sup>2</sup> | Optional alloy<br>wheel and size                                       | CO <sub>2</sub> emission, g/km <sup>1</sup> ,<br>WLTP test cycle,<br>optional alloy wheels | First year VED £,<br>optional wheels | BIK % with<br>optional wheel size <sup>2</sup> |
|-----------------------------|------------------------------|----------------|------------|---------------------|--|--------------------------------------|--|--|--|--------------------------------------|--|
| SE (CONTINUED) <sup>‡</sup> | 2.0 ltr TDI <sup>±</sup>     | 6-spd manual   | 150        | 17"                 | 141  | 540.00                               | 35   | 17" Kulmbach Adamantium Silver   | 141  | 540.00                               | 35   |
|                             |                              |                | 150        | 17"                 | 141  | 540.00                               | 35   | 17" Mayfield, 17" Mayfield Gloss Black                                 | 142  | 540.00                               | 35   |
|                             |                              |                | 150        | 17"                 | 141  | 540.00                               | 35   | 18" Montego Bay, 18" Arlo Sterling Silver                              | 146  | 540.00                               | 36   |
|                             | 2.0 ltr TDI <sup>‡</sup>     | 7-spd auto DSG | 150        | 17"                 | 146  | 540.00                               | 36   | 17" Kulmbach Adamantium Silver, 17" Mayfield, 17" Mayfield Gloss Black | 146  | 540.00                               | 36   |
|                             |                              |                | 150        | 17"                 | 146  | 540.00                               | 36   | 18" Montego Bay, 18" Arlo Sterling Silver                              | 153  | 870.00                               | 37   |
|                             |                              |                |            |                     |  |                                      |  |  |  |                                      |  |
| BLACK EDITION <sup>‡</sup>  | 1.0 ltr TSI <sup>‡</sup>     | 6-spd manual   | 115        | 18"                 | 141  | 215.00                               | 31   | N/A  | N/A  | N/A                                  | N/A  |
|                             | 1.5 ltr TSI EVO <sup>‡</sup> | 6-spd manual   | 150        | 18"                 | 146  | 215.00                               | 32   | N/A  | N/A  | N/A                                  | N/A  |
|                             | 1.5 ltr TSI EVO <sup>‡</sup> | 7-spd auto DSG | 150        | 18"                 | 154  | 540.00                               | 33   | N/A  | N/A  | N/A                                  | N/A  |
|                             | 1.6 ltr TDI SCR <sup>‡</sup> | 6-spd manual   | 115        | 18"                 | 147  | 540.00                               | 36   | N/A  | N/A  | N/A                                  | N/A  |
|                             | 2.0 ltr TDI <sup>‡</sup>     | 6-spd manual   | 150        | 18"                 | 146  | 540.00                               | 36   | N/A  | N/A  | N/A                                  | N/A  |
|                             | 2.0 ltr TDI <sup>‡</sup>     | 7-spd auto DSG | 150        | 18"                 | 153  | 870.00                               | 37   | N/A  | N/A  | N/A                                  | N/A  |

1 Figures shown are for comparability purposes; only compare fuel consumption and CO<sub>2</sub> figures with other vehicles tested to the same technical procedures. These figures may not reflect real life driving results, which will depend upon a number of factors including the accessories fitted (post-registration), variations in weather, driving styles and vehicle load. Data correct at 1.4.2020. Figures quoted are for a range of configurations (including non-UK) and are subject to change due to ongoing approvals/changes. For more information, please see www.volkswagen.co.uk/need-help/wltp or consult your authorised Volkswagen retailer.

2 The BIK charges quoted reflect the charges which apply to vehicles registered after 6 April 2020. These charges may differ from any charges displayed or quoted before 6 April 2020. The BIK % figure quoted includes the 4% diesel supplement, where applicable. Please consult your Volkswagen retailer for full details.

† These vehicles are WLTP (Worldwide Harmonised Light-Duty Vehicles Test Procedure) type approved vehicles. More information is available at www.volkswagen.co.uk/need-help/wltp.

options

The T-Roc

Design

Accessories

SCR (Selective Catalytic Reduction) requires AdBlue®, please click here or visit www.volkswagen.co.uk/technology/engines/adblue for more details.

Infotainment We Connect Go<sup>®</sup> Factory-fitted

The T-Roc

Model prices

Standard


equipment

Driver's

assistance

and connectivity

### VAT IS CALCULATED AT 20%. EFFECTIVE FROM 1 APRIL 2020.



Combinations Dimensions

VED and

additional

'On the road

Environmental

information

AdBlue® CO, emissions, BIK % and VED Bands with ontional wheels

Company car Volkswagen taxation chart service and and comparison service plan



# CO<sub>2</sub> emissions, BIK % and VED Bands with optional wheels.

# Cars registered on or after 1.4.2020.

# Effect of wheel size on CO<sub>2</sub> emissions, BIK % and VED Bands.

Choosing alternative alloy wheels than standard, as an option, may result in different fuel consumption as well as different CO<sub>2</sub> emissions and subsequently an alternative Vehicle Excise Duty (VED) Band, while BIK rates paid by company car drivers may differ. This is due to the fact that different wheels have both alternative aerodynamic drag and mechanical drag, resulting in different rolling resistance and wind resistance. As a result, the VED Band that the vehicle falls into may differ from its original VED Band when fitted with standard size wheels. In some instances, the recommended 'On the road' retail price paid for the vehicle may change as a result of the change in VED rate. The chart below shows CO<sub>2</sub> emissions and the related VED Bands for vehicles with both standard-fit wheels and larger optional alloy wheels, as well as the different cost payable due to a change in VED Band if applicable.

| 5-DOOR RANGE.       |                              |                | Output, PS | Standard wheel size | CO <sub>2</sub> emission, g/km <sup>1</sup> ,<br>WLTP test cycle,<br>standard wheels | First year VED £,<br>standard wheels | BIK % with<br>standard wheel size <sup>2</sup> | Optional alloy<br>wheel and size          | CO <sub>2</sub> emission, g/km <sup>1</sup> ,<br>WLTP test cycle,<br>optional alloy wheels | First year VED £,<br>optional wheels | BIK % with<br>optional wheel size <sup>2</sup> |
|---------------------|------------------------------|----------------|------------|---------------------|--|--------------------------------------|--|---|--|--------------------------------------|--|
| DESIGN <sup>‡</sup> | 1.0 ltr TSI <sup>‡</sup>     | 6-spd manual   | 115        | 17"                 | 135  | 215.00                               | 30   | 17" Mayfield Gloss Black                  | 135  | 215.00                               | 30   |
|                     |                              |                | 115        | 17"                 | 135  | 215.00                               | 30   | 18" Montego Bay, 18" Arlo Sterling Silver | 141  | 215.00                               | 31   |
|                     | 1.5 ltr TSI EVO‡             | 6-spd manual   | 150        | 17"                 | 141  | 215.00                               | 31   | 17" Mayfield Gloss Black                  | 141  | 215.00                               | 31   |
|                     |                              |                | 150        | 17"                 | 141  | 215.00                               | 31   | 18" Montego Bay, 18" Arlo Sterling Silver | 146  | 215.00                               | 32   |
|                     | 1.5 ltr TSI EVO <sup>‡</sup> | 7-spd auto DSG | 150        | 17"                 | 150  | 215.00                               | 33   | 17" Mayfield Gloss Black                  | 150  | 215.00                               | 33   |
|                     |                              |                | 150        | 17"                 | 150  | 215.00                               | 33   | 18" Montego Bay, 18" Arlo Sterling Silver | 154  | 540.00                               | 33   |
|                     | 1.6 ltr TDI SCR <sup>‡</sup> | 6-spd manual   | 115        | 17"                 | 139  | 540.00                               | 34   | 17" Mayfield Gloss Black                  | 139  | 540.00                               | 34   |
|                     |                              |                | 115        | 17"                 | 139  | 540.00                               | 34   | 18" Arlo Sterling Silver                  | 146  | 540.00                               | 36   |
|                     |                              |                | 115        | 17"                 | 139  | 540.00                               | 34   | 18" Montego Bay                           | 147  | 540.00                               | 36   |
|                     | 2.0 ltr TDI <sup>‡</sup>     | 6-spd manual   | 150        | 17"                 | 142  | 540.00                               | 35   | 17" Mayfield Gloss Black                  | 142  | 540.00                               | 35   |
|                     |                              |                | 150        | 17"                 | 142  | 540.00                               | 35   | 18" Montego Bay, 18" Arlo Sterling Silver | 146  | 540.00                               | 36   |
|                     | 2.0 ltr TDI <sup>‡</sup>     | 7-spd auto DSG | 150        | 17"                 | 146  | 540.00                               | 36   | 17" Mayfield Gloss Black                  | 146  | 540.00                               | 36   |
|                     |                              |                | 150        | 17"                 | 146  | 540.00                               | 36   | 18" Montego Bay, 18" Arlo Sterling Silver | 153  | 870.00                               | 37   |

1 Figures shown are for comparability purposes; only compare fuel consumption and CO<sub>2</sub> figures with other vehicles tested to the same technical procedures. These figures may not reflect real life driving results, which will depend upon a number of factors including the accessories fitted (post-registration), variations in weather, driving styles and vehicle load. Data correct at 1.4.2020. Figures quoted are for a range of configurations (including non-UK) and are subject to change due to ongoing approvals/changes. For more information, please see www.volkswagen.co.uk/need-help/wltp or consult your authorised Volkswagen retailer.

2 The BIK charges quoted reflect the charges which apply to vehicles registered after 6 April 2020. These charges may differ from any charges displayed or quoted before 6 April 2020. The BIK % figure quoted includes the 4% diesel supplement, where applicable. Please consult your Volkswagen retailer for full details.

Alloy wheels

Paint and

roof options

Upholsterv

Accessories

‡ These vehicles are WLTP (Worldwide Harmonised Light-Duty Vehicles Test Procedure) type approved vehicles. More information is available at www.volkswagen.co.uk/need-help/wltp.

options

The T-Roc

Design

SCR (Selective Catalytic Reduction) requires AdBlue®, please click here or visit www.volkswagen.co.uk/technology/engines/adblue for more details.

Infotainment We Connect Go® Factory-fitted

The T-Roc

Model prices

Standard

equipment

Driver's

assistance

and connectivity

### VAT IS CALCULATED AT 20%. EFFECTIVE FROM 1 APRIL 2020.



| 0 | CO, emissions, | Company c    |
|---|----------------|--------------|
|   | BIK % and VED  | taxation cha |
|   |                |              |

Company carVolkswagentaxation chartservice andand comparisonservice plan



# CO<sub>2</sub> emissions, BIK % and VED Bands with optional wheels.

# Cars registered on or after 1.4.2020.

# Effect of wheel size on CO<sub>2</sub> emissions, BIK % and VED Bands.

Choosing alternative alloy wheels than standard, as an option, may result in different fuel consumption as well as different CO<sub>2</sub> emissions and subsequently an alternative Vehicle Excise Duty (VED) Band, while BIK rates paid by company car drivers may differ. This is due to the fact that different wheels have both alternative aerodynamic drag and mechanical drag, resulting in different rolling resistance and wind resistance. As a result, the VED Band that the vehicle falls into may differ from its original VED Band when fitted with standard size wheels. In some instances, the recommended 'On the road' retail price paid for the vehicle may change as a result of the change in VED rate. The chart below shows CO<sub>2</sub> emissions and the related VED Bands for vehicles with both standard-fit wheels and larger optional alloy wheels, as well as the different cost payable due to a change in VED Band if applicable.

| 5-DOOR RANGE.       |                                  |                | Output, PS | Standard wheel size | CO <sub>2</sub> emission, g/km <sup>1</sup> ,<br>WLTP test cycle,<br>standard wheels | First year VED £,<br>standard wheels | BIK % with<br>standard wheel size <sup>2</sup> | Optional alloy<br>wheel and size | CO <sub>2</sub> emission, g/km <sup>1</sup> ,<br>WLTP test cycle,<br>optional alloy wheels | First year VED £,<br>optional wheels | BIK % with<br>optional wheel size <sup>2</sup> |
|---------------------|----------------------------------|----------------|------------|---------------------|--|--------------------------------------|--|----------------------------------|--|--------------------------------------|--|
| SEL <sup>‡</sup>    | 1.5 Itr TSI EVO <sup>‡</sup>     | 6-spd manual   | 150        | 18"                 | 147  | 215.00                               | 32   | 18" Montego Bay                  | 147  | 215.00                               | 32   |
|                     | 1.5 ltr TSI EVO <sup>‡</sup>     | 7-spd auto DSG | 150        | 18"                 | 154  | 540.00                               | 33   | 18" Montego Bay                  | 154  | 540.00                               | 33   |
|                     | 2.0 ltr TSI 4MOTION <sup>‡</sup> | 7-spd auto DSG | 190        | 18"                 | 186  | 870.00                               | 37   | 18" Montego Bay                  | 186  | 870.00                               | 37   |
|                     | 2.0 ltr TDI <sup>‡</sup>         | 6-spd manual   | 150        | 18"                 | 147  | 540.00                               | 36   | 18" Montego Bay                  | 147  | 540.00                               | 36   |
|                     | 2.0 ltr TDI <sup>‡</sup>         | 7-spd auto DSG | 150        | 18"                 | 153  | 870.00                               | 37   | 18" Montego Bay                  | 153  | 870.00                               | 37   |
|                     |                                  |                |            |                     |  |                                      |  |                                  |  |                                      |  |
| R-LINE <sup>‡</sup> | 1.5 ltr TSI EVO $^{\ddagger}$    | 6-spd manual   | 150        | 19"                 | 147  | 215.00                               | 32   | N/A                              | N/A  | N/A                                  | N/A  |
|                     | 1.5 ltr TSI EVO <sup>‡</sup>     | 7-spd auto DSG | 150        | 19"                 | 154  | 540.00                               | 33   | N/A                              | N/A  | N/A                                  | N/A  |
|                     | 2.0 ltr TSI 4MOTION <sup>‡</sup> | 7-spd auto DSG | 190        | 19"                 | 186  | 870.00                               | 37   | N/A                              | N/A  | N/A                                  | N/A  |
|                     | 2.0 ltr TDI <sup>‡</sup>         | 6-spd manual   | 150        | 19"                 | 146  | 540.00                               | 36   | N/A                              | N/A  | N/A                                  | N/A  |
|                     | 2.0 ltr TDI <sup>‡</sup>         | 7-spd auto DSG | 150        | 19"                 | 152  | 870.00                               | 37   | N/A                              | N/A  | N/A                                  | N/A  |
|                     |                                  |                |            |                     |  |                                      |  |                                  |  |                                      |  |
| R‡                  | 2.0 ltr TSI 4MOTION <sup>‡</sup> | 7-spd auto DSG | 300        | 19"                 | 197  | 1,305.00                             | 37   | N/A                              | N/A  | N/A                                  | N/A  |

1 Figures shown are for comparability purposes; only compare fuel consumption and CO<sub>2</sub> figures with other vehicles tested to the same technical procedures. These figures may not reflect real life driving results, which will depend upon a number of factors including the accessories fitted (post-registration), variations in weather, driving styles and vehicle load. Data correct at 1.4.2020. Figures quoted are for a range of configurations (including non-UK) and are subject to change due to ongoing approvals/changes. For more information, please see www.volkswagen.co.uk/need-help/wltp or consult your authorised Volkswagen retailer.

2 The BIK charges quoted reflect the charges which apply to vehicles registered after 6 April 2020. These charges may differ from any charges displayed or quoted before 6 April 2020. The BIK % figure quoted includes the 4% diesel supplement, where applicable. Please consult your Volkswagen retailer for full details.

Allov wheels

Paint and

roof options

Upholsterv

These vehicles are WLTP (Worldwide Harmonised Light-Duty Vehicles Test Procedure) type approved vehicles. More information is available at www.volkswagen.co.uk/need-help/wltp.

options

The T-Roc

Design

Accessories

SCR (Selective Catalytic Reduction) requires AdBlue®, please click here or visit www.volkswagen.co.uk/technology/engines/adblue for more details.

Infotainment We Connect Go<sup>®</sup> Factory-fitted

The T-Roc

Model prices

Standard

equipment

Driver's

assistance

and connectivity

### VAT IS CALCULATED AT 20%. EFFECTIVE FROM 1 APRIL 2020.



| CO, emissions, | Company car    |
|----------------|----------------|
| BIK % and VED  | taxation chart |
| Bands with     | and comparison |

Volkswagen

service and

service plan

ntional wheels



# Company car taxation chart - tax year 2020/21.

Cars registered on or after 1.4.2020.

How to calculate your company car income tax liability - effective 6.4.2020

| Use the car's CO <sub>2</sub> emission figure to look up the Benefit in Kind (BIK) %  |                                     | 2                              | 020/21 Be | nefit in Kind %         | 20                  | 021/22 Be                      | nefit in Kind % | (BIK)                   | 2022/23 Benefit in Kind % (BIK) |                                |        |                         |                     |
|---|-------------------------------------|--------------------------------|-----------|-------------------------|---------------------|--------------------------------|-----------------|-------------------------|---------------------------------|--------------------------------|--------|-------------------------|---------------------|
| Use the car's CO <sub>2</sub> emission figure to look up the Benefit in Kind (BIK) %  | Emissions<br>CO <sub>2</sub> (g/km) | Petrol/<br>Diesel <sup>3</sup> | Diesel    | Electric<br>range miles | Alternative<br>fuel | Petrol/<br>Diesel <sup>3</sup> | Diesel          | Electric<br>range miles | Alternative<br>fuel             | Petrol/<br>Diesel <sup>3</sup> | Diesel | Electric<br>range miles | Alternative<br>fuel |
|   | 0 (EV)                              |                                |           |                         |                     |                                |                 |                         |                                 |                                |        |                         |                     |
|   | 1-50                                | 12%                            | 16%       | 130 or above            | 0%                  | 13%                            | 17%             | 130 or above            | 1%                              | 14%                            | 18%    | 130 or above            | 2%                  |
| Multiply the BIK % by the sum of the car's P11D value <sup>1</sup>  | 51-54                               | 13%                            | 17%       | 70-129                  | 3%                  | 14%                            | 18%             | 70-129                  | 4%                              | 15%                            | 19%    | 70-129                  | 5%                  |
|   | 55-59                               | 14%                            | 18%       | 40-69                   | 6%                  | 15%                            | 19%             | 40-69                   | 7%                              | 16%                            | 20%    | 40-69                   | 8%                  |
|   | 60-64                               | 15%                            | 19%       | 30-39                   | 10%                 | 16%                            | 20%             | 30-39                   | 11%                             | 17%                            | 21%    | 30-39                   | 12%                 |
|   |                                     | 16%                            | 20%       | 1-29                    | 12%                 | 17%                            | 21%             | 1-29                    | 13%                             | 18%                            | 22%    | 1-29                    | 14%                 |
| Multiply by employee income tax rating<br>(19% <sup>2</sup> , 20%, 21% <sup>2</sup> , 40%, 41% <sup>2</sup> , 45% or 46% <sup>2</sup> )   | 70-74                               | 17%                            | 21%       |                         |                     | 18%                            | 22%             |                         |                                 | 19%                            | 23%    |                         |                     |
| (,,,,, ,, ,, ,, ,   | 75-79                               | 18%                            | 22%       |                         |                     | 19%                            | 23%             |                         |                                 | 20%                            | 24%    |                         |                     |
|   | 80-84                               | 19%                            | 23%       |                         |                     | 20%                            | 24%             |                         |                                 | 21%                            | 25%    |                         |                     |
|   | 85-89                               | 20%                            | 24%       |                         |                     | 21%                            | 25%             |                         |                                 | 22%                            | 26%    |                         |                     |
| That's the tax you'll pay for your car in 2020/2021   | 90-94                               | 21%                            | 25%       |                         |                     | 22%                            | 26%             |                         |                                 | 23%                            | 27%    |                         |                     |
|   | 95-99                               | 22%                            | 26%       |                         |                     | 23%                            | 27%             |                         |                                 | 24%                            | 28%    |                         |                     |
| The government is retaining the diesel supplement in company car tax until 2021, when   | 100-104                             | 23%                            | 27%       |                         |                     | 24%                            | 28%             |                         |                                 | 25%                            | 29%    |                         |                     |
| EU-wide testing procedures will ensure new diesel cars meet air quality standards even<br>under strict 'real world' driving conditions. From 6 April 2018 drivers must add 4% to their                      | 105-109                             | 24%                            | 28%       |                         |                     | 25%                            | 29%             |                         |                                 | 26%                            | 30%    |                         |                     |
| appropriate percentage if the car is propelled solely by diesel (up to a maximum of 37%).   | 110-114                             | 25%                            | 29%       |                         |                     | 26%                            | 30%             |                         |                                 | 27%                            | 31%    |                         |                     |
| For further details of company car tax, please consult your authorised Volkswagen retailer,   | 115-119                             | 26%                            | 30%       |                         |                     | 27%                            | 31%             |                         |                                 | 28%                            | 32%    |                         |                     |
| or visit www.volkswagen.co.uk/offers-and-finance/fleet/calculators/company-car-tax-<br>calculator. Full details can be found at www.assets.publishing.service.gov.uk/government/                            | 120-124                             | 27%                            | 31%       |                         |                     | 28%                            | 32%             |                         |                                 | 29%                            | 33%    |                         |                     |
| uploads/system/uploads/attachment_data/file/815268/190617WLTPsummary_of_  | 125-129                             | 28%                            | 32%       |                         |                     | 29%                            | 33%             |                         |                                 | 30%                            | 34%    |                         |                     |
| responses_v2.2.pdf  | 130-134                             | 29%                            | 33%       |                         |                     | 30%                            | 34%             |                         |                                 | 31%                            | 35%    |                         |                     |
| 1 P11D values given in this price list are based on standard specification models with no factory-fitted<br>options or other accessories. If your car includes factory-fitted options or other accessories, | 135-139                             | 30%                            | 34%       |                         |                     | 31%                            | 35%             |                         |                                 | 32%                            | 36%    |                         |                     |
| you may need to adjust the P11D value to take this into account.<br>2 From 6 April 2018, new income tax rates have been introduced for Scottish Taxpayers,  | 140-144                             | 31%                            | 35%       |                         |                     | 32%                            | 36%             |                         |                                 | 33%                            | 37%    |                         |                     |
| these figures reflect the new Scottish rates. For full details of Scottish BIK tax liability, please refer to the <i>Benefit In Kind for Scottish Residents section</i>                                     |                                     | 32%                            | 36%       |                         |                     | 33%                            | 37%             |                         |                                 | 34%                            | 37%    |                         |                     |
| 3 Diesel cars that are tested to RDE2 standards.  | 150-154                             | 33%                            | 37%       |                         |                     | 34%                            | 37%             |                         |                                 | 35%                            | 37%    |                         |                     |
|   | 155-159                             | 34%                            | 37%       |                         |                     | 35%                            | 37%             |                         |                                 | 36%                            | 37%    |                         |                     |
|   | 160-164                             | 35%                            | 37%       |                         |                     | 36%                            | 37%             |                         |                                 | 37%                            | 37%    |                         |                     |
|   | 165-169                             | 36%                            | 37%       |                         |                     | 37%                            | 37%             |                         |                                 | 37%                            | 37%    |                         |                     |
|   | 170+                                | 37%                            | 37%       |                         |                     | 37%                            | 37%             |                         |                                 | 37%                            | 37%    |                         |                     |
|   |                                     |                                |           | (D) 1 ()                |                     |                                |                 | - 1                     |                                 |                                |        |                         |                     |

Taxable percentage of P11D value (Diesel figures include the 4% diesel supplement)

The T-Roc

Model prices Standard equipment

Driver's assistance and connectivity We Connect Go® Factory-fitted options Design Accessories Alloy wheels Paint and roof options Upholstery Combinations Dimensions VED and additional 'On the road'

Environmental information

AdBlue<sup>®</sup>



# Company car taxation comparison.

# Cars registered on or after 1.4.2020.

# 3-year taxation comparison guide.

| T-ROC               |                          |              | RDE2 Compliant | Output, PS | CO <sub>2</sub> emission, g/km <sup>1</sup><br>WLTP test cycle | Basic Recommended<br>Retail £ | VAT £    | Total Recommended<br>Retail £ | Tax year commencing | P11D Value £ <sup>2</sup> | BIK %³ | Annual cost at 20% <sup>4</sup><br>tax rate £ | Annual cost at 40% <sup>4</sup><br>tax rate £ |
|---------------------|--------------------------|--------------|----------------|------------|--|-------------------------------|----------|-------------------------------|---------------------|---------------------------|--------|---|---|
| S‡                  | 1.0 ltr TSI <sup>‡</sup> | 6-spd manual | No             | 115        | 134  | 16,358.33                     | 3,271.67 | 19,630.00                     | 2020/21             | 20,265.00                 | 29     | 1,175.37                                      | 2,350.74                                      |
|                     |                          |              |                |            |  |                               |          |                               | 2021/22             | 20,265.00                 | 30     | 1,215.90                                      | 2,431.80                                      |
|                     |                          |              |                |            |  |                               |          |                               | 2022/23             | 20,265.00                 | 31     | 1,256.43                                      | 2,512.86                                      |
|                     |                          |              |                |            |  |                               |          |                               |                     |                           |        |   |   |
| DESIGN <sup>‡</sup> | 1.0 ltr TSI ‡            | 6-spd manual | No             | 115        | 135  | 18,454.17                     | 3,690.83 | 22,145.00                     | 2020/21             | 22,780.00                 | 30     | 1,366.80                                      | 2,733.60                                      |
|                     |                          |              |                |            |  |                               |          |                               | 2021/22             | 22,780.00                 | 31     | 1,412.36                                      | 2,824.72                                      |
|                     |                          |              |                |            |  |                               |          |                               | 2022/23             | 22,780.00                 | 32     | 1,457.92                                      | 2,915.84                                      |
|                     |                          |              |                |            |  |                               |          |                               |                     |                           |        |   |   |

1 Figures shown are for comparability purposes; only compare fuel consumption and CO<sub>2</sub> figures with other vehicles tested to the same technical procedures. These figures may not reflect real life driving results, which will depend upon a number of factors including the accessories fitted (post-registration), variations in weather, driving styles and vehicle load. Data correct at 1.4.2020. For more information, please see www.volkswagen.co.uk/need-help/wltp or consult your authorised Volkswagen retailer.

2 P11D value = Total recommended retail price + delivery to retailer £509.17, + number plates £20, + VAT £105.83 (calculated by reference to total of delivery to retailer + number plates). P11D value is based on standard specification model with no factory-fitted options or other accessories.

3 The BIK charges quoted reflect the charges which apply to vehicles registered after 6 April 2020. These charges may differ from any charges displayed or quoted before 6 April 2020. The BIK % figure quoted includes the 4% diesel supplement, where applicable. Please consult your Volkswagen retailer for full details.

4 From 6 April 2018, new income tax rates have been introduced for Scottish Taxpayers. For full details of Scottish BIK tax liability, please refer to the *Benefit In Kind for Scottish Residents section* 

† These vehicles are WLTP (Worldwide Harmonised Light-Duty Vehicles Test Procedure) type approved vehicles. More information is available at www.volkswagen.co.uk/need-help/wltp.

All examples are for manual derivatives unless otherwise stated.

RDE2 refers to Real Driving Emissions Step 2.

Volkswagen UK may change RRPs at any time (this includes where there are government changes in regulation and/or legislation). There may be a delay to any RRP displaying correctly on our materials. Always obtain prices from your chosen authorised Volkswagen retailer.

### VAT IS CALCULATED AT 20%. EFFECTIVE FROM 1 APRIL 2020.



# Volkswagen service.

#### VOLKSWAGEN FINANCE<sup>1</sup>

Volkswagen Finance specialises in providing funding solutions for Volkswagen drivers. Whether your Volkswagen is for private or business use, you can choose from a range of funding options.

Solutions – a Personal Contract Plan Flexible finance plan designed to allow you to drive a new vehicle sooner than you think. At the end of your agreement you can choose to trade in your Volkswagen for a new one, keep it, or hand it back.

### **Hire Purchase**

A simple and straightforward way to finance your Volkswagen. Have the option to break down your monthly payments over a period that suits you, making financing your car much more manageable than you think.

#### Contract Hire

Available for both personal and business customers. Ideal for customers simply wanting to pay a monthly rental for the vehicle, change it on a regular fixed period and have no disposal risk.

- Lease Purchase
- Finance Lease

The T-Roc

With all Volkswagen Finance products you can choose a fixed-cost maintenance plan to help you budget for your servicing and maintenance costs. Buy your service plan online or visit your local Volkswagen retailer for more information.



Model prices

Standard

equipment



#### VOLKSWAGEN INSURANCE<sup>2</sup>

We want you to start enjoying your new car from day one, and thanks to our complimentary five day Volkswagen Drive Away Insurance you can. Please visit www. insurewithvolkswagen.co.uk/driveaway to activate your cover. If eligible, we will also give you a quotation for our annual insurance, designed specifically for Volkswagen drivers.

### ANNUAL CAR INSURANCE

Volkswagen car insurance helps give you peace of mind with the following benefits at no extra cost:

· Repairs carried out by Volkswagen trained technicians using Volkswagen Genuine Parts and paints when repaired by a Volkswagen approved repairer

- Guaranteed courtesy car
- Child seat replacement
- Uninsured driver promise
- · Vandalism promise

Driver's

assistance

- For more information or to get a quote,

and connectivity

Infotainment We Connect Go®

## SERVICING AND MAINTENANCE

Volkswagen is pleased to offer you a choice on how your Volkswagen is serviced. The appropriate selection is entirely dependent on how the car is likely to be driven and its general use. To help you identify which type of service would be most suitable, please refer to the following guide.

### **Fixed Service**

The Fixed Service is recommended for vehicles that will cover less than 10,000 miles in 12 months and if the vehicle is likely to be used in the following way:

Predominantly urban driving, short journeys with frequent cold starts.

- · Activities regularly producing high engine loading, e.g. frequent hill climbs, driving with vehicle fully loaded and towing.
- Uneconomical driving style using high rpms with heavy acceleration and heavy braking

The service intervals for the Fixed Service schedule are as follows:

- Oil change service After 1 year or 10,000 miles (15,000km), whichever is soonest.
- Inspection service<sup>3</sup> First after 2 years or 20,000 miles (30,000km), then every 1 year or 20,000 miles (30,000km), whichever is soonest.



Accessories

The T-Roc

# SERVICING AND MAINTENANCE CONTINUED

**R-Line** 

**Flexible Service** The Flexible Service is recommended for

vehicles with daily mileage of more than 25 miles where the vehicle is driven regularly mainly on longer distance journeys. The vehicle is driven mainly at a constant speed with minimum vehicle and engine loading, minimal towing and driven in an economical manner. With the Flexible Service the vehicle can cover anywhere between 10,000<sup>4</sup> and a maximum of 20,000<sup>4</sup> miles or 24 months (whichever is soonest) between oil changes.

The service intervals for the Flexible Service schedule are as follows:

- Oil change service According to flexible service interval display (after 2 years at the latest).
- Inspection service<sup>3</sup> First after 2 years or 20,000 miles (30,000km), then every one year or 20,000 miles (30,000km), whichever is soonest.

The up! model is only available with the Fixed Service schedule. Please consult your authorised Volkswagen retailer or repairer for advice and full details.

Please note: If you purchase a Volkswagen Fixed Price Service Plan your vehicle will follow the Fixed Service schedule.



Upholsterv

# VOLKSWAGEN ENSURANCE<sup>5</sup>

Get three years' Volkswagen Ensurance cover for free.

Configure now >

Another great benefit of being a Volkswagen driver. If your Volkswagen was damaged in an accident, wouldn't you want it fixed by a Volkswagen trained technician using only Genuine Volkswagen Parts? Ensurance is Volkswagen's accident and repair cover which does exactly that. It works alongside your main comprehensive motor insurance policy no matter who you are insured with, to make sure you get the quality repair and service you would want. If you're involved in an accident or your car is stolen, just one call to us and we'll look after your claim from start to finish, ensuring your Volkswagen is restored to the highest standard.

#### Activate your cover and benefit from:

- A guarantee that your Volkswagen will be repaired by a Volkswagen approved repairer and Volkswagen trained technicians, using only Genuine Volkswagen Parts and paints.
- A dedicated Claims Manager who will manage your claim from start to finish, liaising with your insurer and the repairer so you don't have to.

 Help to recover any uninsured losses using our Legal Expenses Cover.

Online claims tracking so you can keep up to date with the status of any claim.

Volkswagen Ensurance is free to all Volkswagen customers for three years and it only takes a minute to get cover.

To find out more and to activate your cover, visit www.insurewithvolkswagen.co.uk/ ensurance

2 Volkswagen Car Insurance is underwritten by U K Insurance Limited. Registered Office: The Wharf, Neville Street, Leeds LS1 4AZ. Registered in England and Wales number: 1179980. U K Insurance Limited is authorised by the Prudential Regulation Authority and regulated by the Financial Conduct Authority (FCA) and the Prudential Regulation Authority, Calls may be recorded. Volkswager Financial Services is a trading name of Volkswagen Financial Services (UK) Limited ('VWES UK'), registered in England and Wales number: 2835230 (Registered Office: Brunswick Court, Yeomans Drive, Blakelands, Milton Keynes MK14 5LR). Volkswagen Insurance Service (Great Britain) Ltd. is an appointed representative of VWFS UK. VWFS UK is authorised and regulated by the FCA, registration number: 311988. Authorisation details for both organisations can be checked on the Financial Services Register by visiting www.fca.org.uk. VWFS UK and U K Insurance Limited are not part of the same corporate group. 3 The inspection service first at 2 years (or 40,000 miles)

1 Finance is available to 18s and over, subject to status

Terms and conditions apply. Volkswagen Finance

- and then every second year (or 40,000 miles) has additional workscope.
- 4 The quoted mileage is based on a conversion from kilometres and is therefore unlikely to exceed circa 18,000 miles between oil changes.
- 5 Ensurance from Volkswagen Financial Services is sold and administered by Lawshield UK Limited, registered in England number: 3360532. Registered office: Lawshield House, 850 Ibis Court, Lakeside Drive, Centre Park, Warrington, Cheshire, WA1 1RL and underwritten by UK General Insurance Limited on behalf of Great Lakes Insurance SE. Great Lakes Insurance SE is a German insurance company with its headquarters at Königinstrasse 107, 80802 Munich. UK Branch office: Plantation Place, 30 Fenchurch Street, London, EC3M 3AJ. Lawshield UK Limited is authorised and regulated by the Financial Conduct Authority (FCA). Authorisation details can be checked on the FCA's register at www.fca.org.uk. Great Lakes Insurance SE, UK Branch, is authorised by Bundesanstalt für Finanzdienstleistungsaufsicht and subject to limited regulation by the Financial Conduct Authority and Prudential Regulation Authority. Details about the extent of their regulation by the Financial Conduct Authority and Prudential Regulation Authority are

available on request

CO. emissions. Company car BIK % and VED taxation chart Bands with and comparison

Allov wheels

Paint and

additiona 'On the road

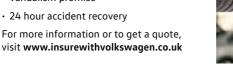
VED and

information

AdBlue

ntional wheels

service and service plai



Factory-fitted

options

# Volkswagen service (continued).

### WARRANTY

Exclusions and terms and conditions apply to all warranties, plans and insurance listed. For pricing and further details of Volkswagen Warranties, Service Plans and Insurance, please consult your authorised Volkswagen retailer or repairer, or visit www.volkswagen.co.uk

#### THE VOLKSWAGEN WARRANTY THREE-YEAR WARRANTY

All Volkswagen passenger cars come with a three-year/60,000 miles warranty, which protects your car against the failure of most technical and electrical components due to manufacturing defects. This comprises a two-year manufacturer's warranty with unlimited mileage plus a further one-year/ 60,000 miles (whichever is soonest) Retailer Warranty<sup>1</sup>. Should the mileage exceed 60,000 miles within the first two years, the manufacturer's two-year warranty will still be valid. Full details of the three-year warranty are available from your authorised Volkswagen retailer or repairer.

#### BODY PROTECTION WARRANTY

The internal body sections and panels are covered against rusting through from the inside for 12 years. Naturally, the vehicle must be cared for in compliance with the manufacturer's operating instructions. Please consult your authorised Volkswagen retailer or repairer for full warranty details.

### THREE-YEAR PAINTWORK WARRANTY

This latest paintwork warranty, pioneered by Volkswagen, provides you with cover on a new car. Naturally, during the warranty period the car must be cared for in compliance with the manufacturer's operating instructions. Any paintwork defects, as a result of the manufacturing process, will be rectified without charge.

### APPROVED ACCESSORIES

A comprehensive range of accessories from alloy wheels to carpet mats is available to complement the factory-fitted option list. Volkswagen approved accessories purchased from and fitted by your authorised Volkswagen retailer at the point of vehicle sale will also benefit from the three-year vehicle warranty.

# VOLKSWAGEN ROADSIDE ASSISTANCE

Every new car is registered for Volkswagen Roadside Assistance for one year except the Touareg which is registered for three years. This provides vehicle roadside and home recovery in the unlikely event of a breakdown in the UK and Europe (subject to conditions). Volkswagen Roadside Assistance can also be purchased for subsequent years.

Exclusions and terms and conditions apply. For pricing and further details of Volkswagen Roadside Assistance, please consult your authorised Volkswagen retailer, or visit www.volkswagen.co.uk



#### ADBLUE®

Diesel engines with SCR (Selective Catalytic Reduction) technology require AdBlue® which must be kept topped up. Please see www.volkswagen.co.uk/technology/ engines/adblue for more details.



#### PRICES AND SPECIFICATIONS

The prices and specifications contained in this price list are for information purposes only as our products are continually updated and changes may be made to the prices and specifications at any time. If you require any specific feature, please consult your authorised Volkswagen retailer who is regularly updated with any change in specification. Prices and specifications are subject to change without notice.

Following the announcement of a price increase, any vehicle order which can be accepted into the factory production system before the effective date of the price increase will be supplied at the current price, even if built and delivered after the date on which the increase became effective.

Note: We would like to advise you that telephone calls to Volkswagen Customer Care may be monitored and recorded as part of our training and quality assurance processes. All our monitoring and recording processes meet Oftel regulations.

#### **BENEFIT IN KIND (BIK)** FOR SCOTTISH RESIDENTS

Effective as of 6 April 2018, the Scottish Government introduced their own BIK taxation structure. This is only applicable to Company Car Drivers that are resident Scottish taxpayers. HMRC will continue to be responsible for the collection and management of taxes and will determine whether or not an individual is a Scottish taxpayer based on where their primary place of residence is.

### Scottish Income Tax rates and Bands 2018/19

Starter rate 19% over £11,850 - £13,850

Basic rate of 20% over £13,850 - £24,000

Intermediate rate 21% over £24.000 - £44.273 Higher rate 41%

over £44,273 - £150,000 Top rate 46%

above £150,000

### FUEL CONSUMPTION AND CO, EMISSIONS

Fuel consumption and CO<sub>2</sub> figures are obtained under standardised EU test conditions (Directive 93/116/EEC). This allows a direct comparison between different manufacturer models but may not represent the actual fuel consumption achieved in 'real world' driving conditions. More information is available on the Volkswagen website at www.volkswagen. co.uk and at www.dft.gov.uk/vca. The weight of a vehicle will influence the level of CO<sub>2</sub> emissions it produces; as a result, vehicles with higher levels of specification and factory-fitted options may emit higher levels of CO<sub>2</sub>. Choosing larger alloy wheels than those fitted as standard may result in increased fuel consumption as well as higher CO<sub>2</sub> emissions and subsequently an increased Vehicle Excise Duty (VED) band. BIK rates paid by company car drivers may also increase. In some instances, the recommended 'On the road' retail price paid for a vehicle may increase as a result of the increased VED rate. CO<sub>2</sub> is the main greenhouse gas responsible for global warming. The specifications contained in this brochure are for information purposes only and are subject to change.



1 All warranty work must be completed by an authorised Volkswagen retailer or repairer

The T-Roc Model prices

equipment

Standard

Infotainment We Connect Go<sup>®</sup> Factory-fitted Driver's assistance and connectivity

The T-Roc Accessories Design

options

Alloy wheels Paint and Upholsterv roof options

VED and Environmental information additional 'On the road

AdBlue<sup>®</sup>

CO. emissions. Company car Volkswage BIK % and VED taxation chart service and Bands with and comparison service plai optional wheels

Configure now >

# Volkswagen service plan.

# An additional way to keep your perfect car, perfect for longer.

Exclusions and terms apply, please click here for more details. For pricing and further details of the Volkswagen Service Plan, please consult your authorised Volkswagen retailer or visit www.volkswagen.co.uk

# Volkswagen Service Plan – retail sales only

We offer Volkswagen Service Plans to cover all new models for their first two consecutive services in line with the Fixed Service schedule required on the vehicle. Your car will be in the hands of Volkswagen trained technicians who use specialist Volkswagen tools, technology and Volkswagen original parts, and all parts and labour are guaranteed for two years. What's more, the Volkswagen Service Plan will remain with the vehicle should you decide to sell your car.

# Volkswagen Service Plan – retail sales only For vehicles under 1 year old set to the Fixed Service regime that has not had its first service, comprising first two manufacturer's scheduled services:

### - 'Oil service' including oil filter change

- 'Oil service' including oil filter change and 'Inspection service' plus a pollen filter replacement (if required)

Excludes electric vehicles. Service plan covers first two consecutive services, limited to 1x 'Oil service' and 1x 'Oil and Inspection service'. T&Cs apply: All vehicles must be set to the Fixed Service regime by the retailer. Maximum age of car is 12 months (Service plan must be taken out before first service is due). Additional work, including wear and tear is excluded. Servicing must be carried out in line with the requirement of the Service Schedule. All work must be carried out by an Authorised Volkswagen Repairer. Offers may be varied or withdrawn at any time. Plan validity is dependent on required payments received. Administered by Volkswagen Financial Services. Retail sales only. For pricing and further details, please consult your authorised Volkswagen retailer or visit www.volkswagen.co.uk





The T-Roc Model prices

Standard Driver's and connectivity equipment assistance

Infotainment We Connect Go<sup>®</sup> Factory-fitted options

The T-Roc Accessories Design

Allov wheels Paint and roof options

Upholsterv

VED and Environmental information additiona 'On the road

AdBlue

CO. emissions. Company car Volkswag BIK % and VED taxation chart service and Bands with and comparison service plai ontional wheels



# **The T-Roc**

Issued by Volkswagen Marketing, Volkswagen (UK) © Volkswagen Group United Kingdom Limited 2020 Issue: 1 April 2020

Volkswagen Information Service Telephone: 0800 333 666 Internet: www.volkswagen.co.uk

Volkswagen Fleet Business Centre Telephone: 0800 0093 397 Internet: www.volkswagen.co.uk/offers-and-finance/fleet

This brochure can be viewed or downloaded in pdf format at: www.volkswagen.co.uk

Prices, specifications, features, technical and other information (including fuel consumption, CO<sub>2</sub> emissions and range) are updated regularly and are subject to change without notice (this may include changes between order and delivery). There may be a delay in updates to our materials – always consult your authorised Volkswagen retailer for the latest information.







youtube.com/user/ukvolkswagen

