

PEUGEOT 108

PRICES, EQUIPMENT AND TECHNICAL SPECIFICATIONS Version 32 - October 2019 Model Year - 2019.5





PEUGEOT 108 models come with the following equipment as standard:

Safety and Security

- ESP with Hill Assist
- ABS with Electronic Brake Force Distributor (EBFD)
- Rear door child safety door locking (5 door)
- Seatbelt alarm (Driver & Passenger)
- Driver and Passenger airbag with Passenger airbag deactivation switch
- Front side airbags
- Front and rear curtain airbags
- Thatcham approved Cat 2 immobiliser
- Rear seat 3 point ISOFIX location mounts x 2
- 2 x 3-point rear seat belts

Comfort and Convenience

- Electrically assisted power steering
- Height adjustable steering wheel electric front windows
- 12v power socket
- Remote control central locking

Interior Features

- Rear head restraints x 2

In Car Entertainment

- 7" Capacitive colour touchscreen
- Mirror Screen®:
 - MirrorLink®
 - Apple CarPlay™
 - Android Auto
- DAB Digital radio
- Bluetooth®
- Steering wheel controls
- 3.5mm jack for external audio device

Exterior Lighting and Visibility

- LED Daytime Running Lights
- Rear wash wipe



ACTIVE Enjoy the perfect combination of big technology combined with a sporty exterior

Available as: 3 Door, 5 Door, 5 Door TOP!

Comfort and Convenience

- Manual air conditioning
- Height adjustable driver's seat

Interior Features

- White Square Jusa Cloth
- 50/50 rear folding bench seat

Exterior Features

- Colour coded door mirrors and door handles
- 15" steel wheels with 'Brecola' trims

In Car Entertainment

- 7" Capacitive colour touchscreen
- Mirror Screen®:
 - MirrorLink®
 - Apple CarPlay™
- Android AutoDAB Digital radio
- Bluetooth®
- Steering wheel controls

Safety and security

- Speed limiter (excluding 2-Tronic versions)







ALLURE Show off your sporty side with alloy wheels and black roof and door mirrors

Available as: 3 Door, 5 Door, 5 Door TOP!

ACTIVE specification +

Comfort and Convenience

- Rev counter
- Electric & heated door mirrors
- PEUGEOT Open & Go system
- Colour reversing camera

Interior Features

- White Square Jusa Cloth
- Leather steering wheel & gear knob
- Carpet mats (Hatch only)

Safety and security

- Space saver spare wheel (Hatch only)



Exterior Features

- 15" 'Thorren' alloy wheels
- Raven Black roof (Hatch only)
- Raven Black door mirrors (Hatch only)
- Black retractable electric fabric roof (TOP! only)
- Chrome door mirrors (TOP! only)
- Chrome door hanfles (TOP! only)
- Front fog lights
- Auto headlights
- Tinted rear windows





COLLECTION Vibrant and stylish; head-turning colours and connected technology luxury

Available as 5 Door, 5 Door TOP!

ACTIVE specification +

Comfort and Convenience

- Automatic air conditioning
- Rev counter
- Electric & heated door mirrors
- Colour reversing camera

Interior Features

- Specific co-ordinating interior ambiance according to exterior colour
- Co-ordinating Square Jusa Cloth according to exterior colour
- Leather steering wheel & gear knob
 Collection carpet mats and door sills

Safety and security

- Space saver spare wheel (Hatch only)



Exterior Features

- 15" 'Thorren' alloy wheels
- Front fog lights
- Auto headlights
- Tinted rear windows
- Chrome door mirrors
- Collection speed decal (side and rear)
- Retractable electric fabric roof roof colour dependant on exterior paint (TOP! versions only)
- Co-ordinating centre wheel caps according to exterior



			ENGINE	ВНР	TITRE CODE (DIALOG DESCRIPTION)	CO ₂ g/km	BASIC MRRP	VAT (£)	TOTAL MRRP	P11D VALUE (£)	2019/20 BIK %	ON THE ROAD MRRP
	3 Door	Active	1.0L S&S 5-speed manual	72	1PB1A3FREJT0A060 (108 ACT 1.0 3dr)	85	9,500.00	1,900.00	11,400.00	12,100.00	22	12,265.00
	3 0001	Allure	1.0L S&S 5-speed manual	72	1PB1A3LREJT0A060 (108 ALL 1.0 3dr)	85	10,670.83	2,134.17	12,805.00	13,505.00	22	13,670.00
- 5		Active	1.0L S&S 5-speed manual	72	1PB1A5FREJT0A060 (108 ACT 1.0 5dr)	85	9,833.33	1,966.67	11,800.00	12,500.00	22	12,665.00
Hatch		Active	1.0L 2-Tronic ** 5-speed semi automatic	72	1PB1A5FREPT0A060 (108 ACT 1.0 5dr 2TR)	95	9,816.67	1,963.33	11,780.00	12,480.00	23	12,665.00
108	5 Door	Allure	1.0L S&S 5-speed manual	72	1PB1A5LREJT0A060 (108 ALL 1.0 5dr)	85	11,004.17	2,200.83	13,205.00	13,905.00	22	14,070.00
_	3 2001		1.0L 2-Tronic ** 5-speed semi automatic	72	1PB1A5LREPT0A060 (108 ALL 1.0 5dr 2TR)	95	10,987.50	2,197.50	13,185.00	13,885.00	23	14,070.00
		Collection *	1.0L S&S 5-speed manual	72	1PB1A5LREJT0DS60 (108 COL 1.0 5dr)	85	11,212.50	2,242.50	13,455.00	14,155.00	22	14,320.00
		Cottection	1.0L 2-Tronic ** 5-speed semi automatic	72	1PB1A5LREPTODS60 (108 COL 1.0 5dr 2TR)	95	11,195.83	2,239.17	13,435.00	14,135.00	23	14,320.00
		Active	1.0L S&S 5-speed manual	72	1PB1B5FREJT0A060 (108 TOP ACT 1.0 5dr)	85	10,666.67	2,133.33	12,800.00	13,500.00	22	13,665.00
idC		Allure	1.0L S&S 5-speed manual	72	1PB1B5LREJT0A060 (108 TOP ALL 1.0 5dr)	85	11,837.50	2,367.50	14,205.00	14,905.00	22	15,070.00
3 TO	5 Door	Atture	1.0L 2-Tronic ** 5-speed semi automatic	72	1PB1B5LREPT0A060 (108 TOP ALL 1.0 5dr 2TR)	95	11,820.83	2,364.17	14,185.00	14,885.00	23	15,070.00
108		Collection *	1.0L S&S 5-speed manual	72	1PB1B5LREJT0DS60 (108 TOP COL 1.0 5dr)	85	12,045.83	2,409.17	14,455.00	15,155.00	22	15,320.00
		Cottection	1.0L 2-Tronic ** 5-speed semi automatic	72	1PB1B5LREPT0DS60 (108 TOP COL 1.0 5dr 2TR)	95	12,029.17	2,405.83	14,435.00	15,135.00	23	15,320.00

^{*} Collection in Zircon Grey and Carbon Grey colour will enter production in July 2019, Diamond White in September 2019

CO2 figures and OTR pricing shown above are for a standard vehicle without any additional optional equipment. CO2 and fuel economy figures and OTR pricing may vary according to wheel fitment and optional extras fitted.

The fuel consumption you achieve, and CO2 produced, in real world conditions will depend upon a number of factors including the accessories fitted (post registration), variations in weather, driving styles and vehicle load. There is a new test (WLTP*) used to measure fuel consumption and CO2 figures. The CO2 figures shown are NEDC equivalent, calculated using an EC correlation tool which converts WLTP figures to NEDC figures, however, these NEDCeq figures are based on the outgoing test cycle (NEDC**) and will be used to calculate tax for first registration. CO2 and fuel economy figures may vary according to wheel fitment and optional extras fitted.

Figures shown are for comparability purposes; you should only compare fuel consumption and CO2 figures with other vehicles tested using the same technical standard.

*WLTP - Worldwide harmonised Light vehicles Test Procedure. **NEDCeq - New European Driving Cycle.

All information and prices correct at time of publication, but are subject to change at any time without prior notice (which may occur as a result of matters including, but not limited to, any changes in legislation and/or any changes by the government).

^{**} Stock only

7" Capacitive Colour touchscreen

7" Capacitive Colour touchscreen:

The PEUGEOT 108 brings the city car into a new era with its 7" Capacitive colour touchscreen placed prominently in the middle of the dashboard.

This 7" screen establishes a new relationship between the driver and the car. It is the interface for the audio system, the trip computer and for vehicle settings. It also doubles as the reversing camera screen for added safety during manoeuvres.

It allows you to stay connected even when you are on the move. touchscreen connectivity is available via USB, Bluetooth® and Mirror Screen®.





Colour Reversing Camera

Colour Reversing Camera: (Standard from Allure and Collection)

Even in tight city spaces, parking is a doddle with the colour reversing camera in 108. It's triggered automatically when you shift into reverse, and an image of what's behind you is displayed on the screen, helping you to reverse safely in any situation.



PEUGEOT Open and Go (keyless entry)

PEUGEOT Open and Go: (Standard on Allure)

No more fumbling for your keys or struggling to unlock the car in the dark. The PEUGEOT Open & Go system, available on the Allure level, provides keyless entry so you're always ready to go. PEUGEOT Open & Go in 5 easy steps:

- Just open the door of your 108
- Take a seat
- Depress the clutch
- Press the start button
- And you're off.

Active City Brake

Active City Brake (Optional on Allure and Collection)

Active City Brake is a technology which makes it possible to avoid an accident or reduce its severity if the driver fails to react. It works in urban conditions at speeds of less than 20 mph. A short range sensor is fitted to the top of the windscreen and can detect other vehicles that are driving in the same direction or stationary. This will automatically trigger an emergency brake to stop the vehicle and avoid a collision entirely or limit the consequences of an accident by reducing the speed of impact.





Lane Departure Warning System

Lane Departure Warning System: (Optional on Allure and Collection)

The Lane Departure Warning System uses lane marker recognition to detect the white lines on well-maintained roads. It operates at speeds of more than 30 mph and urges the driver to avoid lane departure via an audible signal and warning light.



Mirror Screen®

Mirror Screen®:

Allows the mirroring of a compatible smartphone screen to access the key functionality on the handset. Once paired functions are displayed on the 7.0" capacitive colour touchscreen. System features vary by provider/phone and can include navigation, text display, text reading, media functionality voice control. Mirror Screen® uses the following systems:

- Apple CarPlay™
- Android Auto
- MirrorLink®



android auto

MirrorLink

*For further information on Apple CarPlay™ and smartphone compatibility please visit: https://www.apple.com/ios/carplay/

For information on Android Auto and smartphone compatibility please visit: https://www.android.com/auto/

PEUGEOT 108 Range: Options											
Standard											
Optional											
Not available -		100		D 4 614	_			T			
		108	HATCH	BACK	1	08 TO	P!		1		
	OPTION	ACTIVE	ALLURE	COLLECTION	ACTIVE	ALLURE	COLLECTION	Basic RRP £ excluding VAT	VAT @ 20%	Total RRP £ Including VAT	Notes
PAINT											
Diamond White Paint	POP8	O	0	-	0	0	-	208.33	41.67	250.00	See 'Colours and Trims' page for full detail
Diamond White Paint	POP8	-	-	0	-	-	•	0.00	0.00	0.00	See 'Colours and Trims' page for full detail
Green Fizz	M0NW	O	0	•	•	0	•	429.17	85.83	515.00	See 'Colours and Trims' page for full detail
Metallic Paint	0M	O	•	-	0	O	-	429.17	85.83	515.00	See 'Colours and Trims' page for full detail
Raven Black Paint	M0XZ	-	•	-	-	O	-	208.33	41.67	250.00	See 'Colours and Trims' page for full detail
Metallic Paint	0M	-	-	0	-	-	0	220.83	44.17	265.00	See 'Colours and Trims' page for full detail
OPTIONS											
Space saver spare wheel	RS02	O	•	•	-	-	-	58.33	11.67	70.00	Not available on TOP! Versions
Satellite Navigation (optional on Allure only)	D308	-	•	-	-	O	-	333.33	66.67	400.00	Incompatible with Apple CarPlay™ and Android Auto
Satellite Navigation (optional on Collection only)	D3AV	-	-	•	-	-	0	333.33	66.67	400.00	Incompatible with Apple CarPlay™ and Android Auto
Rev counter	CS02	0	•	•	•	•	•	66.67	13.33	80.00	
Active City Brake, Lane departure warning and Traffic signs recognition system	D404	-	•	O	-	O	O	400.00	80.00	480.00	


Standard	•															
Optional	0															
Not available	•	108	HATCH	IBACK		108	ГОР!			108	HATC	НВАСК		108 T	OP!	
		ACTIVE	ALLURE	COLLECTION	ACTIVE	ALLURE	COLLECTION	NOTES		ACTIVE	ALLURE	COLLECTION	ACTIVE	ALLURE	COLLECTION	NOTES
SAFETY AND SECURITY						-	-		INTERIOR FEATURES / SEATING							
Active City Brake, Lane departure warning and Traffic	signs recognition system	-	0	0	-	0	0		White Square Jusa cloth interior trim	•	•		•	•	-	
ESP with Hill Assist		•	•	•	•		•		Coral Square Jusa cloth interior trim - according to exterior colour	-	-	•	-	-	•	Standard with with Zircon Grey, Carbon Grey, Antelope Red and Diamond White exterior color
Speed Limiter		•	•	•	•		•	Unavailable on 2-Tronic versions	Green Square Jusa cloth interior trim - according to exterior colour	-	-	•	-		•	Standard with Raven Black and Green Fizz exterior colour
ABS with Electronic Brake Force Distributor (EBFD)		•	•	•	•		•		Charcoal Grey ambiance	•	-		•			
Rear door child Safety door locking (5 door)		•	•	•	•		•		Charcoal Grey with Gloss black centre console ambiance		•			•		
Seatbelt alarm (Driver & Passenger)		•	•	•	•	•	•		Coral ambiance	-	-	•	-	-	•	Coral gear knob surround. Chrome surround on Tronic Collection - standard with Zircon Grey, Carbon Grey, Antelope Red and Diamond White exterior colour
Driver and Passenger airbag with Passenger airbag de	activation switch	•	•	•	•		•		Green Fizz ambiance	-	-	•	-	-	•	Green gear knob surround. Chrome surround on 2-Tronic Collection - standard with Raven Black and Gree Fizz exterior colour
Front side airbags		•	•	•	•		•		Driver seat height adjustment	•	•	•	•	•	•	Tizz Catalior Colour
Front and rear curtain airbags		•	•	•	•		•		50 / 50 split rear bench seat	•	•	•	•	•	•	
Thatcham approved Cat 2 immobiliser		•	•	•	•	•	•		Rear head restraints x 2	•	•	•	•	•	•	
Rear seat 3 point ISOFIX location mounts x 2		•	•	•	•	•	•		Carpet mats	-	•	•	-	-	•	
2 x 3-point rear seat belts		•	•	•	•	•	•			-						
Puncture repair kit		•	-	-	•	•			EXTERIOR FEATURES / WHEELS							
Space saver spare wheel		0	•	•	-				Solid paint	•	•		•	•		See 'Colours and Trims' page for full detail
Tyre pressure sensors		•	•	•	•	•	•		White paint Metallic paint	0			0	0	•	See 'Colours and Trims' page for full detail See 'Colours and Trims' page for full detail
COMFORT AND CONVENIENCE									Raven Black roof		•		-	•		See 'Colours and Trims' page for full detail
Multi speed heater fan		-	-	-	-		-		Colour coded door mirrors	•	-		•	-	-	
Manual air conditioning		•	•	-	•	•	-		Raven Black door mirrors	-	•		-	-	-	
Automatic air conditioning		-	-	•	-				Chrome door mirrors	-	-	•	-	•	•	
Pop-out opening rear side windows		•	•	•	•			5 door only	Colour coded door handles	•			•		•	
Electrically assisted power steering		•	•	•	•				Tinted rear and side windows	-	•	•	-	•	•	Collection - standard with Green Fizz and
Rev counter		0	•	•	0	•	•		Black retractable electric fabric roof	-	-	-	•	•	•	Antelope Red exterior colour
Height adjustable steering wheel		•	•	•	•	•	•		Green Fizz retractable electric fabric roof	-	-	•	•	•	•	Collection - standard with Nera Black exterior colour
Electric front windows		•	•	•	•	•	•		Burgundy retractable electric fabric roof	-	-	•	•	•	•	Collection - standard with Zircon Grey, Carbon Grey and Diamond White exterior colour
PEUGEOT Open & Go system (keyless entry with stop)	/start button)	-	•	-	-	•	-		Brushed Alu Speed exterior personalisation	-	-	•	-	-	•	Collection - standard on Diamond White exterior colour
Colour Reversing camera		-	•	•	-		•		White Speed exterior personalisation	-	-	•	-	-	•	Collection - standard on Collection colour pallette except Diamond White exterior colour
12v power socket		•	•	•	•	•	•		15" Steel Wheel with 'Brecola' wheel trim	•	-	-	•	-	-	See 'Wheels' page for full detail
Remote control central locking		•	•	•	•	•	•		15" 'Thorren' Alloy Wheel	-	•	•	-	•	•	See 'Wheels' page for full detail
									Coral centre wheel caps	-	-	•	-		•	Standard with Zircon Grey, Carbon Grey, Antelope Red and Diamond White exterior colou
IN CAR ENTERTAINMENT									Green centre wheel caps	-	-	•	-		•	Standard with Diamond White, Raven Black, Green Fizz and Carbon Grey exterior colour
7" Capacitive colour touchscreen with Mirror Screen®, MirrorLink®, Apple CarPlay™, Android Auto	includng:	•	•	•	•	•	•									and and an end of out of the
Satellite Navigation		-	0	0	-			Incompatible with Apple CarPlay™ and	LIGHTING & VISIBILITY							
Radio		-	-	-	-			Android Auto	LED Daytime Running Lights	•	•	•	•	•	•	
DAB digital radio		•	•	•	•				Static fog lights		•	•		•	•	
Bluetooth®		•	•	•	•				Automatic headlights		•	•		•	•	
Steering wheel mounted controls		•	•	•	•		•		Manually operated door mirrors	•			•			
					•											
3.5mm jack for external audio device		•	•	•	•	_	_		Electrically operated and heated door mirrors		•	•		•	•	
3.5mm jack for external audio device USB socket		•	•	•	•				Electrically operated and heated door mirrors Rear wash wipe	•	_	•	•		•	

PEUGEOT 108 Range: Equipment

		ACTIVE	ALLURE	COLLECTION			
Upholstery		White Square Jusa	White Square Jusa	Coral Square Jusa	Green Square Jusa		
Trim Code		ABFW	ABFW	ABFB	ABFQ		
SOLID PAINT							
Laser Red	P0Y2	•	•	-	·		
Diamond White	POP8	0	0	0	-		
METALLIC PAINT							
Zircon Grey	М09В	0	0	o			
Calvi Blue	мотв	-	0	-	-		
Raven Black	MOXZ	0	0	-	o		
Carbon Grey	M09A	0	0	0	-		
Antelope Red	моту	-	0	0	-		
Green Fizz	MONW		0	o	•		

108 TOP!												
ACTIVE	ALLURE	COLLECTION										
White Square Jusa	White Square Jusa	Coral Square Jusa	Green Square Jusa									
ABFW	ABFW	АВГВ	ABFQ									
•	•											
O	0	0	-									
O	0	o										
-	0	-	-									
O	0		O									
•	0	0										
-	0	0	-									
	0	o	•									







Charcoal Grey ambiance (ENHU) - Standard on Active



Charcoal Grey with Gloss black center console ambiance (ENHV) - Standard on Allure



Coral ambiance (ENUI) - Standard on Collection - Depending on exterior colours



Green Fizz ambiance (ENHW) - Standard on Collection - Depending on exterior colours

	108 HATCHBACK												
	ACTIVE	ALLURE	COLLECTION										
Space saver spare wheel	O	•	•	•									
Puncture repair kit	•	-	-	-									
15" Steel Wheel with 'Brecola' wheel trim	•	-	-	-									
15" 'Thorren' Alloy Wheel	-	•	-	-									
15" 'Thorren' Alloy Wheel with Coral centre wheel caps	-	-	•*	-									
15" 'Thorren' Alloy Wheel with Green centre wheel caps	-	-	-	•*									

* depending	on	exterior	colour



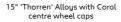
15" 'Brecola' Wheel Trims



15" 'Thorren' Alloys



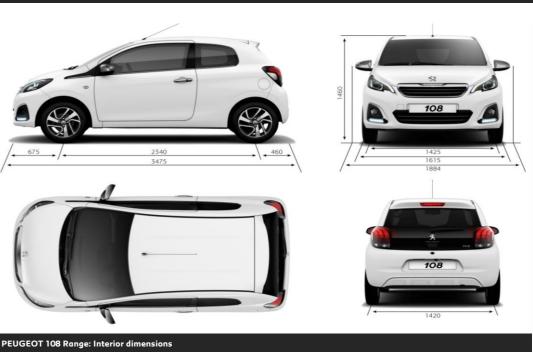






15" 'Thorren' Alloys with Green centre wheel caps

PEUGEOT 108 Range: Exterior dimensions



975

831 500

1366 1366

1337 1332

261

E2 672

E3 1000











The fuel consumption you achieve, and CO2 produced, in real world conditions will depend upon a number of factors: including the accessories fitted (post registration), variations in weather, driving styles and vehicle load. There is a new test (WLTP*) used to measure fuel consump correlation tool which converts WLTP figures to NEDC figures, however, these NEDCeq figures are based on the outgoing test cycle (NEDC**) and will be used to calculate tax for first registration. Figures shown are for comparability purposes; you should only compare fuel consumption and CO2 figures with other vehicles tested using the same technical standard.

*WLTP - Worldwide harmonized Light vehicles Test Procedure. **NEDC - New European Driving Cycle.

^ 'LOW': Low speed city driving, representative of city centre driving, maximum 35mph.

Collection

- ^^ 'MEDIUM': Medium speed town driving, representative of town or suburban driving, maximum 50mph.
- ^^^ 'HIGH': High speed rural driving, representative of A-road or dual carriageway driving, maximum 60mph.
- ^* 'EXTRA HIGH': Extra High speed motorway driving, representative of a typical European motorway, maximum 81mph.
- ^*^ 'COMBINED': A mixed journey average of all elements

Figures quoted reflect a range of configurations (including non-UK market vehicles) and are subject to changes resulting from ongoing product development, range evolutions, testing and evaluations.

TBC

PEUGEOT offer two levels of Service Contract:

PEUGEOT Service Plans

What's included:

- PEUGEOT Service Plans offer complete assurance that all your servicing costs will be completely covered for the duration of the plan
- We offer PEUGEOT Service Plans for up to five years with many mileage options
- One-off up front or monthly direct debit payment options available

Monthly price examples*:

36 Months / 35,000 Miles	48 Months / 45,000 Miles	60 Months / 55,000 Miles
13.07 per month	15.62 per month	15.11 per month

^{*} Price examples based on an annual mileage of 10,000 per annum

A PEUGEOT Service Plan can be purchased up to 12 months after registration date. The prices quoted above are indicative, for a bespoke quote please contact your local PEUGEOT Dealer. If the plan is taken out after the date of registration an additional payment will be required to cover this starting period. Any normal wear and tear maintenance work such as replacement of tyres, brake pads, brake discs, clutches, shock absorbers, wipers, batteries, bulbs, silencer, exhausts and windscreens are excluded. Servicing must be carried out by a PEUGEOT Authorised Repairer in the UK. PEUGEOT Motor Company reserve the right to change, amend or withdraw this product at any time.

Extended Peugeot Assistance*

What's included: Extension of your PEUGEOT Assistance Cover

- Offers you the opportunity to extend PEUGEOT Assistance up to a further two years
- · Cover includes:
 - PEUGEOT Assistance from Home
 - PEUGEOT Roadside Assistance
 - PEUGEOT Recovery
 - PEUGEOT Onward Travel
 - PEUGEOT European Cover
- * Excludes non-vehicle induced faults

To find out about extending your Peugeot Assistance cover, call 0800 294 0294.



Manufacturers Recommended Retail Price On The Road

The On the Road MRRP featured includes the following from April 2019:

Tax band	CO2 (g/km)	First Year VED (Petrol)	Annual	First Reg fee	Delivery Charge	VAT @ 20% on Delivery	Total OTR Costs (Petrol)
		VED (Petrol)	Tax				(1 21101)
A	0	£0.00	£0.00	£55.00	£583.33	£116.67	£755.00
В	1-50	£10.00	£145.00	£55.00	£583.33	£116.67	£765.00
С	51-75	£25.00	£145.00	£55.00	£583.33	£116.67	£780.00
D	76-90	£110.00	£145.00	£55.00	£583.33	£116.67	£865.00
E	91-100	£130.00	£145.00	£55.00	£583.33	£116.67	£885.00
F	101-110	£150.00	£145.00	£55.00	£583.33	£116.67	£905.00
G	111-130	£170.00	£145.00	£55.00	£583.33	£116.67	£925.00
Н	131-150	£210.00	£145.00	£55.00	£583.33	£116.67	£965.00
1	151-170	£530.00	£145.00	£55.00	£583.33	£116.67	£1,285.00
J	171-190	£855.00	£145.00	£55.00	£583.33	£116.67	£1,610.00
K	191-225	£1,280.00	£145.00	£55.00	£583.33	£116.67	£2,035.00
L	226-255	£1,815.00	£145.00	£55.00	£583.33	£116.67	£2,570.00
М	Over 255	£2,135.00	£145.00	£55.00	£583.33	£116.67	£2,890.00

VAT is calculated at 20%

VAT is not applicable to cars sold in the Channel Islands

PEUGEOT 3 Years of Warranty

All vehicles first registered in the UK and purchased from a UK PEUGEOT Dealer benefit from a PEUGEOT 2 year unlimited mileage manufacturer's warranty and a free optional additional 1 year of warranty provided by the PEUGEOT Dealer Network in the UK.

PEUGEOT Assistance

All new PEUGEOTs come with PEUGEOT Assistance, our breakdown assistance service.

PEUGEOT Assistance is available every minute of the day and night; 365 days of the year, for you and anyone else driving your PEUGEOT with your permission.

Full details are available at www.peugeot.co.uk

Terms and Conditions

All information and prices correct at time of publication, but are subject to change at any time without prior notice (which may occur as a result of matters including, but not limited to, any changes in legislation and/or any changes by the government).

It is our policy to continually improve our vehicles in every way. To avoid any misunderstandings you are advised to check with your PEUGEOT Dealer the prices, specification (including colour), equipment, accessories and equipment relating to any PEUGEOT vehicle and the exact cost and availability prior to ordering.

Where a feature is described as an option in this publication it should be assumed that it is at extra cost unless specifically stated otherwise.

Issued by Sales and Marketing, PEUGEOT Motor Company PLC, Pinley House, Sunbeam Way, Coventry CV3 1ND.

For further information call PEUGEOT on 0800 083 3000 or visit our website at www.peugeot.co.uk



